University of San Diego

Digital USD

Basketball (Women)

University of San Diego Athletics Media Guides

Winter 1998

University of San Diego Women's Basketball Media Guide 1997-1998

University of San Diego Athletics Department

Follow this and additional works at: https://digital.sandiego.edu/amg-basketball-women

Digital USD Citation

University of San Diego Athletics Department, "University of San Diego Women's Basketball Media Guide 1997-1998" (1998). *Basketball (Women)*. 9.

https://digital.sandiego.edu/amg-basketball-women/9

This Catalog is brought to you for free and open access by the University of San Diego Athletics Media Guides at Digital USD. It has been accepted for inclusion in Basketball (Women) by an authorized administrator of Digital USD. For more information, please contact digital@sandiego.edu.

UNIVERSITY OF SAN DIEGO


Women's Basketball

'97-98 Media Guide





Junior Guard Kari Ambrose



Sophomore Guard Susie Erpelding



Senior Forward Nailah Thompson



1997-98 USD Women's Basketball Media Guide

Athletic Administration

President:	Alice B. Hayes
NCAA Faculty Athletic Rep.:	
Athletic Director:	
Associate Athletic Director:	Dan Yourg
Assistant Athletic Director/SWA:	Wendy Guthrie
Associate Athletic Director:	Brian Fogarty
Assistant Athletic Director:	Renee Wiebe
Director of Facilities:	John Martin
Director of Intramurals/Recreation:	Gary Becker
Head Athletic Trainer:	Carolyn Greer, M.A., A.T., C.
Assistant Trainer:	Suzi Higgins, M.A., A.T., C.
Assistant Trainer:	Bill Tillson, M.S.,A.T., C.
Sports Information Director:	Ted Gosen
Assistant Sports Info. Director:	Mike Daniels

Women's Basketball Information

Head Coach:	Kathy Marpe (eighteenth season)
Assistant Coach:	
Assistant Coach:	Lakeysha Wright (second season)
Women's Basketball Office Phone	:(619) 260-8892

University Quick Facts

Location:	5998 Alcala Park, San Diego, CA, 92110-2492
Founded:	
Enrollment:	
Nickname:	Toreros
Colors:	
Affiliation:	NCAA Division I
Conference:	West Coast
	USD Sports Center
Capacity:	
	(619) 278-0648
Sports Information:	(619) 260-4745
	(619) 292-0388
Torero Hotline	(619) 260-2323

On the Front Cover: (top right) Susie Erpelding, (bottom left) Kari Ambrose, (bottom right) Nailah Thompson.

On the Inside Front Cover: 1997-98 Formal Team Photo.

On the Inside Back Cover: Scenic photos of San Diego shot by photographer Brock Scott.

On the Back Cover: Campus photos with '97-98 schedule.

1997-98 USD Women's Basketball Media Guide Produced by the USD Sports Information Office 5998 Alcala Park, San Diego, CA 92110-2492 Edit and layout: Mike Daniels Printing: King's Printing

Photos: Special Thank you to Brock Scott who took all action and team photos as well as San Diego scenic layout.

Table of Contents

Previewing the 1997-98 Season
1997-98 Roster and Team Photo
Head Coach Kathy Marpe4
Assistant Coaches
Returning Player Biographies 6-11
Seniors Nailah Thompson & Pat Sencion 6
Senior Justine Tuhakaraina & Junior Kari Ambrose
Junior Maggie Dixon & Sophomore Amanda Bishop 8
Sophomores Susie Erpelding & Jessica Gray
Sophomores LaKia Alexander & Andrea Burns 10
Freshmen Katie Trungale & Jamie Lucia & Jennifer Tuiolosega 11
1996-97 Overall and WCC Statistics
1996-97 Final Results
1996-97 Individual and Team Game Highs
West Coast Conference History14-15
Year-By-Year Results16-17
USD Record Book
All-Time Records vs. Opponents
USD Honor Roll
USD Alumni
All Time Roster
The University of San Diego Profile
USD Leadership
Jenny Craig Pavilion
Athletic Director Tom Iannacone
Athletic Department Staff
Media Information
San Diego profile
1997-98 Toreros ScheduleOBC



'97-98 squad at Team Building Program w/ Challenge Ropes Course.





This year Head Coach Kathy Marpe enters her eighteenth season at the helm of the USD women's basketball program. As she has done the previous 17 years, Marpe is stressing to this year's squad the importance of goals and learning from past experiences. Marpe wants her players to improve upon last year's misfortunes and have more desire this season to get back to the top of the West Coast Conference standings.

"Our goal is to build on the effort we put in last year and learn from the experiences to strive to make improvements and reach another level of success this season," says Marpe. "We want to continue to play a tenacious defense and keep our quick tempo offense. The key elements to winning games this year will be in how successful we our in forcing other teams to alter their style of basketball."

The Toreros will have a young lineup in '97-98 with a total of eight underclassmen and only three seniors. Last year's leading scorer senior Nailah Thompson and sophomore Susie Erpelding are the two main components of this year's team and are a prime example of blending youth with experience. Thompson, who is the most experienced returner, is a two-time All WCC Honorable Mention selection. Though Thompson will be out until January with a foot injury, she should be ready for conference play that begins January 9 at San Francisco. Erpelding, in her freshman season last year, was the only player to start in every game in '96-97. She was also the team's second leading scorer and WCC's leading freshman scorer (10.3 ppg).

The two other seniors on this year's squad are guard Pat Sencion and center Justine Tuhakaraina. Sencion was a pleasant surprise for the Toreros last year, entering the starting lineup for the final 12 games of the year and averaging 4.7 points per game. Sencion battled knee injuries through her first three seasons at USD. Tuhakaraina ranked second on the team in blocks and played in 23 games.



Susie Erpelding led all WCC freshman scorers last season and ranked 13th overall in the WCC.

Bouncing back to rejoin the starting lineup this year will be junior Kari Ambrose, who was injured with stress fractures in both legs last year. Ambrose led the team at the point guard position two seasons ago and averaged 9.3 points and 3.2 assists per game. Another junior, forward Maggie Dixon has only missed one game over the past two years and averaged 3.4 points and 2.7 rebounds per game last season.

Three sophomores who saw plenty of action last year are Amanda Bishop, LaKia Alexander, and Jessica Gray. Gray was the

Nailah Thompson was the Toreros leading scorer and WCC Honorable Mention selection in 96-97.

only other player to play in all 27 games and was the team's third leading rebounder (4.9 rpg). Alexander missed just two games in her freshman season and scored in all but three games. Bishop entered the starting lineup last year after the injury to Ambrose and was one of the team's floor leaders. She ranked second on the team in free throw percentage (73%) and assists (43).


The Toreros lost six from last year's squad, but Coach Marpe feels she has two gems to step in immediately. Freshmen Jamie Lucia and Jennifer Tuiolosega should see plenty of action in their first years at USD. Tuiolosega was the Los Angeles Times-Orange County Player of the Year last season playing for Ocean View High and also selected to the Orange County Register's All County Team. Tuiolosega averaged 20.2 points (ranking her fifth in the county) and 4.5 assists per game while guiding Ocean View to a league title for the fourth straight year. Lucia led Roseburg High in scoring (12.0 ppg), rebounding (10.0 rpg) and blocks (2.0 bpg) during her junior year. She was an All Southern Oregon Confernce selection for two years as well, but is bouncing back from a stress fracture in her ankle suffered during her senior campaign.

Marpe will look for her 200th win at the school and 300th win overall this season as the Toreros embark on another tough schedule. USD has 12 non-conference games including road games against Long Beach State, UCLA, and Denver. The Toreros home schedule includes their home opener versus Toledo (Nov. 21) as well as hosting Fairfield, San Jose State, Cal State Fullerton, Cal Poly San Luis Obispo, and Lehigh. The Toereos open (Jan. 9) and close (Feb. 21) conference play with San Francisco and face three teams back-to-back (Portland - Jan. 17 &22, LMU - Jan. 31 & Feb. 6, St. Mary's - Feb. 11 & Feb. 14). The West Coast Conference Tournament returns to Santa Clara this season and runs February 26 - March 1.

Nu	merical Roster						
#	Name	Pos.	Ht.	Yr.	Exp.	Hometown/Last School	Pronunciation
14	Andrea Burns	G	6-1	So	1V	Portland, OR/Catlin Gabel HS	ON-dray-a
20	Susie Erpelding	G	5-9	So	1V	San Diego, CA/Our Lady of Peace HS	er-PEL-ding
21	Kari Ambrose	G	5-6	Jr	2V	Bellingham, WA/Sehome HS	CAR-ee AM-brose
22	Amanda Bishop	G	5-7	So	1V	Tulsa, OK/Holland Hall HS	
23	LaKia Alexander	G/F	5-10	So	IV	Compton, CA/Dominguez HS	la-KYE-a
24	Pat Sencion	G	5-6	Sr	3V	Los Angeles, CA/San Gabriel HS	sen-see-OWN
30	Jamie Lucia	F	6-3	Fr	HS	Roseburg, OR/Roseburg HS	LOO-sha
31	Nailah Thompson	G/F	5-10	Sr	3V	San Francisco, CA/Lowell HS	Nye-EE-luh
33	Jennifer Tuiolosega	G	5-9	Fr	HS	Westminister, CA/Ocean View HS	two-ee-oh-low-SAY-g
34	Jessica Gray	F	6-0	So	1V	Redwood City, CA/Woodside HS	
40	Justine Tuhakaraina	C	6-2	Sr	3V	Tauranga, New Zealand/Ramona HS	two-hawk-a-RAIN-a
42	Katie Trungale	F/C	6-3	Fr	HS	Dallas, TX/Highland Park HS	
44	Maggie Dixon	G/F	6-0	Jr	2V	North Hollywood, CA/Notre Dame HS	
Alp	habetical Roster						
#	Name	Pos.	Ht.	Yr.	Exp.	Hometown/Last School	
23	LaKia Alexander	G/F	5-10	So	IV	Compton, CA/Dominguez HS	
21	Kari Ambrose	G	5-6	Jr	2V	Bellingham, WA/Sehome HS	
22	Amanda Bishop	G	5-7	So	1V	Tulsa, OK/Holland Hall HS	
14	Andrea Burns	G	6-1	So	1V	Portland, OR/Catlin Gabel HS	
44	Maggie Dixon	G/F	6-0	Jr	2V	North Hollywood, CA/Notre Dame HS	
20	Susie Erpelding	G	5-9	So	1V	San Diego, CA/Our Lady of Peace HS	
34	Jessica Gray	F	6-0	So	1V	Redwood City, CA/Woodside HS	
30	Jamie Lucia	F	6-3	Fr	HS	Roseburg, OR/Roseburg HS	
24	Pat Sencion	G	5-6	Sr	3V	Los Angeles, CA/San Gabriel HS	
31	Nailah Thompson	G/F	5-10	Sr	3V	San Francisco, CA/Lowell HS	
42	Katie Trungale	F/C	6-3	Fr	HS	Dallas, TX/Highland Park HS	
40	Justine Tuhakaraina	C	6-2	Sr	3V	Tauranga, New Zealand/Ramona (CA) HS	
	Jennifer Tuiolosega	G	5-9		HS	Westminister, CA/Ocean View HS	

Head Coach: Kathy Marpe (Minnesota '71; 18th season)

Assistant Coaches: Cheryl Getz (Cincinnati '82; 6th season), Lakeysha Wright (San Diego St. '96; 2nd season)



Front Row (I-r) — Nailah Thompson, Susie Erpelding, Kari Ambrose, Pat Sencion, Amanda Bishop, LaKia Alexander, Jennifer Tuiolosega. Back Row (I-r) — Asst. Coach Lakeysha Wright, Asst. Coach Cheryl Getz, Maggie Dixon, Justine Tuhakaraina, Jamie Lucia, Katie Trungale, Andrea Burns, Jessica Gray, Head Coach Kathy Marpe.

Head Coach Kathy Marpe - 18th Season



Kathy Marpe realizes basketball is a game of adjustments. As she embarks on her 18th season at USD and 25th season overall, Marpe continues to redefine her approach to the game. "As a coach, you have to let the players play because they are so much more talented than in the past. It used to be whenever our teams were on the break we would look to setup for the jump shot or power layup inside. Now the key is to be less controlling, to let the players create shots for themselves."

A veteran of the coaching profession for over two decades, Marpe has made changes to the Torero program to utilize the team's speed and athleticism. The past few seasons USD has found success by playing a full-court game which has strengthened their defensive effort. This season, Marpe will implement a more balanced attack that combines the team's shooting ability from the outside with their strength from the inside.

The WCC's "Dean"

As the "dean" of West Coast Conference coaches, Marpe knows the league better than anyone. Marpe is the active leader in victories with 198 at USD and ranks third amongst conference coaches in WCC wins. In 1993, Marpe was voted WCC Co-Coach of the Year by her peers after leading the Toreros to the WCC Postseason Tournament title and their only NCAA Tournament appearance. In 11 WCC seasons, Marpe has produced 12 All-WCC performers, 12 WCC All-Academic selections and has placed four players on the WCC All-Freshman teams.

Prior To San Diego

Prior to arriving at USD, Marpe directed the University of New Mexico to seven seasons of success on and off the court. The Lobos were 51-30 in Marpe's last three seasons, having posted wins over two nationally-ranked teams in the same season. Playing in "The Pit", the UNM women drew over 1,000 a game with crowds reaching the 2,000-3,000 mark on occasion — attendance figures unheard of in the mid-70s. By the time she left the Albuquerque campus, Marpe had led the Lobos to consecutive finishes in the AP Top 20 and six AIAW Regional appearances in seven years.

Year	School	Conference	Rec.	Conf.	Place
1973-74	New Mexico	Independent	9-5		
1974-75	New Mexico	Inter-Mountain	7-11	5-8	
1975-76	New Mexico	Inter-Mountain	9-8	8-5	
1976-77	New Mexico	Inter-Mountain	11-9	9-4	
1977-78	New Mexico	Inter-Mountain	15-7	11-2	
1978-79	New Mexico	Inter-Mountain	19-10	9-3	
1979-80	New Mexico	Inter-Mountain	17-13	5-5	
1980-81	San Diego	So. Calif. Athletic	5-24	2-10	
1981-82	San Diego	Independent	11-21		
1982-83	San Diego	Independent	7-18	-	
1983-84	San Diego	Independent	13-14	_	
1984-85	San Diego	Independent	14-13	-	
1985-86	San Diego	West Coast	16-13	8-4	2nd
1986-87	San Diego	West Coast	14-13	6-6	4th
1987-88	San Diego	West Coast	13-16	9-5	3rd
1988-89	San Diego	West Coast	10-17	6-8	4th
1989-90	San Diego	West Coast	17-10	7-7	3rd
1990-91	San Diego	West Coast	14-13	9-5	3rd
1991-92	San Diego	West Coast	9-17	4-10	7th
1992-93	San Diego	West Coast	16-12	8-6	2nd
1993-94	San Diego	West Coast	11-15	6-8	5th
1994-95	San Diego	West Coast	11-15	6-8	4th
1995-96	San Diego	West Coast	12-16	5-9	6th
1996-97	San Diego	West Coast	5-22	1-13	8th
Totals	24 seasons		285-332	75-89	
New Mexic	87-63	7 seasons			
San Diego	198-269	17 seasons			



In the Beginning

Marpe broke into the coaching ranks at Spring Lake (MN) High School in 1971 after earning a Bachelor's degree in Physical Education at the University of Minnesota that same year. Along with heading women's basketball, Marpe was also the head coach for women's volleyball, softball and track. In three basketball seasons, her teams compiled a 53-1 record.

Involvement

The Minnesota native strongly emphasizes community involvement and has stressed it to every team she has ever coached. Marpe feels that "It is very important to remember who you are and where you come from, and also to give back to the people around you or to those who aren't as fortunate."

Marpe also has served as a voting member of the AP Top 20 Poll, the Kodak All-American selection board and the Western Regional seeding committee. In 1990, she was a member of the gold medal-winning East coaching staff at the U.S. Olympic Festival.

Kathy's family is also involved in the program. Her father, Roland, serves as the team's administrative assistant while her mother, Genevieve, assists in the basketball office.

Cheryl Getz

Assistant Coach

Cincinnati, 1982

(6th season)

Cheryl Getz enters her sixth season as chief assistant to USD Head Coach Kathy Marpe. Getz previously served as head coach at Eastern Michigan University for five seasons (1987-91) prior to her arrival at Alcalá Park.

Getz's numerous coaching assignments have taken her to all parts of the country. After two seasons as a graduate assistant at Central Michigan, she became the assistant at the University of Dayton (1984-86) before moving on to George Washington University (1986-87).

A native of Cleveland, Getz earned Cum Laude honors at the University of Cincinnati, where she received a Bachelor's degree in Physcial Education in 1982. Getz was team captain for two seasons with the Lady Bearcats basketball team. She currently is working on her doctorate in Educational Leadership at USD.



Lakeysha Wright

Assistant Coach

San Diego State, 1996

(2nd season)

Lakeysha Wright enters her second season as a member of the USD coaching staff. Wright joined the program after a five-year run with San Diego State; four years as a player and one as a student assistant coach.

Wright played with the Aztecs from 1991-95 and made a substantial impact. During her four year career, she helped lead SDSU to three NCAA Tournament appearances and back-to-back WAC titles. The Aztecs had a 87-31 record during her career. Wright ranks fourth all-time in San Diego State history in assists (358) and ninth in steals (153). She was named to the Western Athletic Conference All Defensive Team in 1995 and was an All-WAC Honorable Mention selection that same year. Also during her senior year she dished out 165 assists, a total that ranks seventh on the Aztecs' all-time single season assist chart.

Wright is a native of Patterson, New Jersey and has a bachelor's degree in physical education received from San Diego State in 1996.



Roland (Rollie) Marpe

Administrative Assistant

(11th season)

Roland Marpe is in his eleventh season with the USD program. For four seasons (1987-91) "Rollie" served as a volunteer assistant coach to his daughter Kathy. Marpe joined the Toreros' staff upon retirement from his automotive sales business, which he operated for 35 years in his native Minnesota.

Prior to opening his Ford dealership, Rollie was a two-sport athlete at Louisiana Tech as part of the Navy's V-12 program. He served as a reserve center on the 1944-45 Bulldog basketball team that competed in the NAIA Tournament in Kansas City, MO and also played end on the Tech football team. He has been married to his wife, Genevieve, for 51 years.





#31

5-10 Senior Guard/Forward

San Francisco, CA Lowell HS

Nailah THOMPSON



Career Highs: Points - 26 vs. Pittsburgh, Dec. 31, 1995; Reb.- 11, vs. Pittsburgh, Dec. 31, 1995; Ast. - 5, two times. Junior: All WCC Honorable Mention... Led team in scoring (11.7 ppg) and ranked ninth in WCC... Ranked second on the team in rebounding (5.2 rpg) and eleventh in conference... Led the team in scoring 12 times... Season high 23 points versus UC Santa Barbara (12-13-96)... Scored 20+ points five times... Ranked third on team in steals. Sophomore: Named All-WCC Honorable Mention... Ranked eleventh in WCC in scoring (12.4 ppg) and first on the team... Scored doubledouble versus UNC Greensboro (12-22-95) with 25 points and 10 boards and versus Pittsburgh (12-31-95) with career high 26 points and 11 rebounds... Led team in scoring 11 times... Made 71 free throws to lead team... WCC Scholar Athlete... USD Most Improved award winner. Freshman: Named to WCC All-Freshman Team... Scored season high 11 points twice, once at Portland and again versus St. Mary's... Leading freshman scorer for the team... Scored eight points and pulled down career high five rebounds in 22 minutes at Cal Poly San Luis Obispo. High School: Averaged 21 points and 10 rebounds a game for the Lowell High Cardinal... Scored 24 points and had 15 rebounds to lead Cardinal into the NoCal Division I semifinals... Averaged 26 points in four playoff games... All-state honorable mention... Named to All-City and All-Bay Area first teams... Played for the West Bay All-Stars in the Fourth Annual Bay Bridge All-Star Game... First Team All-Metro and Third Team All-Bay Area choice. Personal: Biology major... Nailah trans-

lates to "success" in the Swahili dialect... Recruited by Colorado State, Cal State Fullerton, Northern Arizona and Oregon State... Cites small classes, climate and proximity to home as reasons for attending USD... Daughter of Ruth Thompson... Born Oct. 23, 1976 in Hollywood, CA.


<u>Year</u> '96-97 '95-96 '94-'95 <i>Totals</i>	Gp/Gs	Min	Total Fq-Fqa	Pct	3PT Fq-Fqa	Pct	Ft-Fta	Pct	A	Sti	BIK	Pts	Avg	Reb	Avo
96-97	25-25	662	113-294	.384	1-3	.333	65-114	.570	30	39		292	11.7	130	5.2
'95-96	28-28	723	138-334	.413	0-1	.000	71-112	.634	49	39	2	347	12.4	128	4.6
'94-'95	26-0	285	46-115	.400	0-1	.000	15-29	517	25	9	4	107	4.1	43	1.7
Totals	79-53	1670	297-743	.400	1-5	.200	151-255	.592	104	87	10	746	9.4	301	3.8

#24

5-6 Senior Guard

Los Angeles, CA San Gabriel HS

Pat SENCION



Career Highs: Points - 20 at Portland, Jan. 18, 1997; Reb. - 6 at Loyola Marymount, Feb. 21, 1997; Ast.- 4, twice, last at Portland, Jan. 18, 1997; 3pt Field Goals Made - 4 at Portland, Jan. 18, 1997; Steals - 5 vs. Gonzaga, Feb. 15, 1997. '96-97: Started last twelve games of the season... Averaged 4.7 points per game... Scored career high 20 points versus first place Portland (1-18-97)... Ranked second on the team with 17 three pointers, including four against Portland... Led the team in scoring with 15 points in WCC Tourney... Led the team in scoring with 12 points versus Gonzaga... Scored in double digits five times... Grabbed career high 6 rebounds vs. LMU (2-21-97). '95-96: Appeared in 11 games... Scored career high eight points versus Cal State Northridge (1-9-96)... Scored five points in USD's win over Bucknell (1-2-96). Freshman: Sustained an Anterior Cruciate Ligament (ACL) injury prior to arriving on campus... Underwent surgery and missed freshman season... Reinjured knee and missed year. High School: Averaged 20 points and 7 assists for San Gabriel High as a senior... Chosen to All-Foothill League and All-San Gabriel Valley teams junior season... Named the Matador's Best Offensive Player... All-CIF-Southern Section Second Team honoree. Personal: Lost a year of eligibility by sitting out 94-95 season... Is an avid tennis player... Majoring in Business Administration... Daughter of Prudencion and Evangelina Sención... Born May 12, 1975 in Los Angeles, CA.

<u>Year</u> '96-97 '95-96 <i>Totals</i>	Gp/Gs	Min	Total Fq-Fqa	Pct	3PT Fg-Fga	Pct	Ft-Fta	Pct	Δ	Stl	Bik	Pts	Ava	Reb	Ava
'96-97			27-88	.307	17-58	.293	29-46		23				4.6		
95-96	11-0		5-14	.357	2-4	.500	6-11	.546	2	2	0	18	1.6	3	0.3
Totals	33-12	447	32-102	.314	19-62	.306	35-57	.614	25	20	2	118	3.6	46	1.4

Career Highs: Points - 12 vs. UC Santa Barbara, Dec. 13, 1996; Reb. - 8 vs. Portland, Feb. 13, 1997; Blk.- 4 vs. Portland, Feb. 13, 1997; Ast. - 3 at Cal State Fullerton, Jan. 3, 1997. Junior: Played in 23 games with two starts... First start of career came Jan. 9 vs. Pepperdine... Scored a career high 12 points vs. UC Santa Barbara (12-13-96)... Scored in double digits three consecutive games (UCSB to Arizona)... Had great defensive game against Portland (2-13-97) with 8 rebounds, 4 blocks and 3 steals all career highs... Averaged 3.0 points and 3.0 rebounds. Sophomore: Appeared in 11 games... Scored career high six points versus St. Mary's (2-10-96) which was final game she played in... Injured back and sat out last six games of the season. Freshman: Suffered stress fracture in her left foot during preseason camp... Made collegiate debut against Stanford, playing seven minutes. High School: Spent senior season at Ramona High... Named to All-CIF-San Diego Section Division III First Team... Recognized as a First Team All-Avocado League selection... Averaged 16 points for the Bulldogs... Honored as Ramona's Female Scholar-Athlete. New Zealand: Played three seasons for Sacred Heart Girls College, a prep school in her native homeland... Her team finished third nationally during junior and sophomore seasons... Was named to regional and national tournament teams... Also participated in volleyball, swimming and track... Made school's Honor Roll. Personal: Came to the United States as a foreign exchange student... Chose USD for its size and student-to-teacher ratio... Majoring in Business Administration... Parents are Doreen and Henry Tuhakaraina... Born Nov. 25, 1975 in Hamilton, New Zealand.

Justine TUHAKARAINA





#40

Senior Center Tauranga, New Zealand Ramona HS (CA)

Year	Gp/Gs	Min	Total Fg-Fga	Pct	3PT Fg-Fga	Pct	Ft-Fta	Pct	A	Stl	BIK	Pts	Avg	Reb	Avg
96-97	23-2	384	29-57	.509	0-1	.000	11-22	.500	9	12	15	69	3.0	69	3.0
95-96	11-0	79	9-15	.600	0-0	.000	1-3	.333	1	2	6	19	1.7	15	1.4
94-'95	6-0	27	2-5	.400	0-0	.000	3-5	.600	3	2	0	7	12	9	1.5
Totals	40-2	490	40-77	.519	0-1	.000	15-30	.500	13	16	21	95	2.4	93	2.3

Career Highs: Points - 18 at Pepperdine, Jan. 12, 1996; Reb. - 8 at Santa Clara, Feb. 3, 1996; Ast. - 8 vs. Pepperdine, Feb. 24, 1996. Junior: Only played five games due to stress fractures in both legs... Scored eight points and dished out five assists against Western Illinois at Louisiana Tech Classic (12-7-96). Sophomore: Appeared in all 28 games and started in 27... Ranked 21st in WCC in scoring and third on the team with a 9.3 average... Ranked fourth in the league and first on the team in free throw percentage (82.3%)... Led team with 89 assists... Scored in double figures in 14 games... Career high 18 points versus Pepperdine (1-12-96)... WCC Scholar Athlete... USD Hustle Award winner. Freshman: Finished second on the team in field goal percentage (51.3)... Led USD freshman in minutes played... Appeared in all 26 games... Scored season high nine points versus Southwest Texas State. High School: Averaged 12 points, 5 rebounds, 5 assists and 3.1 steals a game to pace Sehome to a 4th-place finish in the Class AA state tournament... Established a state tournament record with 22 assists in four games... All-Northwest League First Team member... Named as a Whatom Scholar by the Bellingham Hearld, an honor given to the county's top 20 graduating seniors who thrive in academic achievement, academics, community involvement and overall leadership... Ranked as one of top freshmen in state after receiving second team all-state consideration. Personal: Majoring in Business... Turned down academic and athletic scholarships from Northern Arizona, Gonzaga, Idaho, Idaho State and Nevada... Daughter of Pat and Pete Ambrose... Father played football at Dartmouth... Born Jan. 22, 1976 in Bellingham, WA.

Kari AMBROSE





#21

5-6 Junior Guard

Bellingham, WA Sehome HS

Year	Gp/Gs		Total Fg-Fga		3PT Fg-Fga		Ft-Fta 5-8	Pct	A	Stl	BIK	Pts	Avg	Reb	Avg
'96-97	The second of the second	140	9-25		5-9	.556									
'95-96	28-27		90-226			.303	51-62		89	57	0	261	9.3	92	
'94-'95	26-0	100000000000000000000000000000000000000			11-26	.423	8-16	.500	31	20			3.7		
Totals	59-31	1375	138-327	.422	46-134	.343	64-86	.744	136	87	0	386	6.5	147	2.5



#44

6-0 Junior Forward

No. Hollywood, CA Notre Dame HS

Maggie DIXON



Career Highs: Points - 10 at Gonzaga, Jan. 16, 1997; Reb. - 9, at St. Mary's, Feb. 1, 1997; Ast. - 8 vs. UC Santa Barbara, Dec. 13, 1996. Sophomore: Played in 26 games with 11 starts... Has only missed one game in her first two years... Averaged 4.8 points and 3.4 rebounds in conference games... Averaged 3.4 points and 2.7 rebounds in all games... Scored career high 10 points at Gonzaga (Jan. 16)... Pulled down career high 9 rebounds at St. Mary's (Feb. 1)... Dished out eight assists vs. UC Santa Barbara (Dec. 13) - team high for the season and career high. Freshman: Appeared in all 28 games... Scored career high eight points versus Cal State Fullerton (12-1-95)... Scored in 19 games. High School: First Team All-CIF and All Valley League for Notre Dame High School Knights... Team finished second in league and went to the CIF semifinals... Averaged 17 points and 12 rebounds per game... Also a great track athlete who earned Most Valuable Player honors her junior and senior years. Personal: History major... Chose USD for its academics and school size... Also recruited by Northern Arizona, and Nevada... Daughter of Jim and Marge Dixon... Brother Jamie Dixon played basketball at TCU from '83-87... Wants to be a basketball coach like brother... Born May 9, 1977 in North Hollywood, CA.

Year '96-97 '95-96 'Totals	Gp/Gs	Min	Total Fg-Fga	Pct	3PT Fg-Fga	Pct	Ft-Fta	Pct .517	A	Stl	Blk	Pts	Avg	Reb	Avg
'96-97	26-11	411	37-101	.366	0-4	.000	15-29	.517	24	16	7	89	3.4	71	2.7
95-96	28-0	274	27-73	.370	0-1	.000	13-21		22	10			2.4	40	
Totals	54-11	685	64-174	.368	0-5	.000	28-50	.560	46	26	13	156	2.9	111	21



#22

5-7 Sophomore Guard

Tulsa, OK Holland Hall HS

Amanda BISHOP



Career Highs: Points - 13 vs. Portland, Feb. 13, 1997; Reb. - 4 vs. Portland, Feb. 13, 1997; Ast.-7, vs. Arizona, Dec. 21, 1996; 3pt Field Goals Made - 3 vs. Portland, Feb. 13, 1997. '96-97: Played in 22 games both at the point and shooting guard positions... Started in 13 games... Averaged 4.5 points and 2.0 assists per game... Ranked second on the team in assists (43) and free throw percentage (73.0%)... Missed five games due to injury suffered against Cal State Fullerton... Scored career high 13 points and pulled down career high four rebounds vs. Portland (2-13-97)... Scored in all but two games... Recorded at least three assists ten times. High School: All Southwest Prep Conference selection and MVP during senior season... Holland Hall team was league champs with 10-0 record... All District in junior year and placed fourth at BCI Nationals in 3-point shooting contest... Also played soccer and was All District. Personal: Earned Presidential Academic Scholarship... Major is Engineering with minor in Math... Chose USD for location, size and academic reputation... Also recruited by Harvard, Yale, LMU and Pepperdine... Plays guitar for Young Life... Parents are David and Lyn Bishop... Born May 24, 1978 in Tulsa, OK.

Year	Gp/Gs	Min	Total Fg-Fga 29-115 29-115	Pct	3PT Fg-Fga	Pct	Ft-Fta	Pct	A	Stl	BIk	Pts	Avg	Reb	Avg
'96-97	22-13	493	29-115	.252	14-56	.250	27-37	.730	43	10	1	99	4.5	32	15
Totals	22-13	493	29-115	.252	14-56	.250	27-37	.730	43	10	1	99	4.5	32	1.5

Career Highs: Points - 21 vs. UCLA, Nov. 23, 1996; Reb.- 9 vs. Portland State, Dec. 15, 1996; Ast. - 5 four times, last vs. Portland at LMU, Feb. 27, 1997; Stl. - 5 vs. UCLA, Nov. 23, 1996; 3pt Field Goals Made - 4 at Cal State Fullerton, Jan. 3, 1997. Freshman: West Coast Conference freshman leading scorer (10.3 ppg)... Ranked second on the team in scoring and 13th overall in the WCC... Ranked fifth in WCC in free throw percentage (76.9%)... Scored career high 21 points versus UCLA (11-23-96) in first collegiate game... Led the team in scoring in 11 games... Led the team with 60 assists, 43 steals and minutes played (875)... Only Torero to start in all 27 games. 1995-96: Sat out season due to torn ACL injury suffered during semifinals of CIF playoffs in senior year of high school. High School: Number has been retired at Our Lady of Peace... Named California Scholar Athlete of the Year in '95... First Team All-CIF selection for junior and senior seasons... CIF Division III Player of the Year in senior season... Selected to Div. III All-State team... Two-time team MVP... Averaged 22.2 points per game... Also played volleyball and was an All Harbor League selection. Personal: Sociology major with minor in Political Science... Will graduate one year early and start Master's program in Counseling next year... Has nine brothers and sisters... Brother Joey ran track at San Diego State and sister Heidi played volleyball at William & Mary... Chose USD because of great team atmosphere and size of school... Also recruited by Pacific... Parents are Tom and Gerda Erpelding... Born June 1, 1977 in San Diego, CA.

Susie ERPELDING





#20

5-9 Sophomore Guard

San Diego, CA Our Lady of Peace

Year	Gp/Gs	Min	Total Fg-Fga	Pct	3PT Fq-Fqa	Pct	Ft-Fta	Pct	A	StI	BIK	Pts	Avq	Reb	Avq
96-97			102-294			.305	50-65							92	
Totals	27-27	875	102-294	.347	25-82	.305	50-65	.769	60	43	4	279	10.3	92	3.4

Career Highs: Points - 11 vs. Eastern Washington, Dec. 1, 1996; Reb. - 12 vs. Portland at LMU, Feb. 27, 1997; Stl. - 5 at San Diego State, Nov. 26, 1997; Blk. - 3 at San Diego State, Nov. 26, 1997. Freshman: One of two players to play in all 27 games... Led team in scoring with a career high 11 points vs. Eastern Washington (12-1-96)... Grabbed a career high 12 rebounds in WCC Tourney game vs. Portland... Pulled down 32 rebounds in final three games of the year... One of three Toreros that had over 100 boards this season... Ranked second on the team in rebounds (133)... Averaged 3.2 points and 4.9 rebounds per game... Lone start vs. Arizona (12-21-96)... Averaged 5.3 rebounds per game in conference play, second on the team. High School: MVP of Woodside Team that was Peninsula Athletic League champs in senior season... First Team All Metro League... First Team Central Coast section... San Jose Mercury Athlete of the Week... Also played softball and volleyball and was team MVP of volleyball. Personal: Undeclared major... Daughter of Sue Gray... Born June 27, 1978 in Redwood City, CA.

Jessica GRAY





#34

6-0 Sophomore Forward

Redwood City, CA Woodside HS

Year	Gp/Gs	Min	Total Fg-Fga 33-80 33-80	Pct	3PT Fg-Fga	Pct	Ft-Fta	Pct	A	Stl	BIK	Pts	Avg	Reb	Avg
96-97	27-1	384	33-80	.413	0-1	.000	20-57	.351	10	24	15	86	3.2	133	4.9
Totals	27-1	384	33-80	.413	0-1	.000	20-57	.351	10	24	15	86	3.2	133	4.9



#23

5-10 Sophomore Forward

Compton, CA Dominguez HS

LaKia ALEXANDER



Career Highs: Points - 10 vs. UC Santa Barbara, Dec. 13, 1997; Reb.-7, vs. San Francisco, Feb. 8, 1997; Ast.-3 vs. Portland at LMU, Feb. 27, 1997; Stl-4 at Gonzaga, Jan. 16, 1997; Blk. - 3 vs. Arizona, Dec. 21, 1996. Freshman: Appeared in 25 games with lone start versus Portland State (12-15)... Scored career high 10 points vs. UCSB (12-13)... Scored points in all but four games... Averaged 4.0 points and 1.7 rebounds per game... Recorded career high three blocks vs. Arizona (12-21). High School: Two-time Dominguez High Most Valuable Player... All CIF selection... Led the team in points and rebounds during senior year... All Press Telegram selection... Team placed third in San Gabriel Valley League... Two-time MVP of Mt. Carmel Christmas Tournament... Also played softball and volleyball... MVP of volleyball team. Personal: Major is Business Administration... Chose USD for its academic reputation... Also recruited by Cal Poly SLO, Long Beach State and Cal State Northridge... Parents are Patricia Brown and Kenneth Alexander... Born November 13, 1978 in Los Angeles, CA.

			Total		3PT										
Year 196-97 Totals	Gp/Gs	Min	Fg-Fga	Pct	Fg-Fga	Pct	Ft-Fta 15-26	Pct	A	Stl	BIK	Pts	Avg	Reb	Avg
'96-97	25-1	288	40-93	.430	4-11	.364	15-26	.577	15	19	6	99	4.0	43	1.7
Totals	25-1	288	40-93	.430	4-11		15-26	.577	5	19	6	99	4.0	43	1.7




#14

6-1 Sophomore Guard

Portland, OR Catlin Gabel HS

Andrea BURNS



Career Highs: Points - 3 at Pepperdine, Feb. 22, 1997. Freshman: Played in nine games... Scored first points of career against San Francisco (2-8) a three point shot. High School: All Northwest League First Team during junior and senior years... Honorable Mention All State selection... Averaged 12 points, six rebounds, 4 assists and 2 blocks per game in senior year... Holds Oregon state record (2A) for blocked shots with 13 in three games... Named to Blue Star East All Star team... Four-year starter on varsity team and three-year co-captain... Also played soccer and volleyball in high school... Soccer team was state champs in freshman year. Personal: Biology major with minor in Spanish... Chose USD to stay on the west coast and liked the people... Also recruited by Colgate, Idaho State and St. John's... Father played basketball at Michigan State... Daughter of Donald and Lucinda Burns... Born June 1, 1978 in Portland. OR.

Year '96-97 Totals	Gp/Gs	Min	Total Fg-Fga	Pct	3PT Fg-Fga	Pct	Ft-Fta 0-2	Pct	A	Stl	BIK	Pts	Avg	Reb	Avg
96-97	9-0	41		.200	1-6	.167	0-2	.000	0	1	0	5	0.6	2	0.2
Totals	9-0	41	2-10	.200	1-6	.167	0-2	.000	0	1	0	5	0.6	2	0.2

Torero Player Biographies

'96-97: Sat out season due to injury... Participated in Alcala Leadership Program... Member of Professional Business Fraternity (Delta Sigma Pi)... Active in university ministry. **High School:** First Team All State and All District during senior year... MVP of Texas Association of Basketball Coaches... Averaged 13 points, 9.8 rebounds and 2.2 blocks per game... Team was District and Area Champions in senior season... Honorable Mention All District in junior year. **Personal:** Business Economics major... Played in World Sports Exchange in Australia in Summer of '96... Chose USD because of weather, location and team atmosphere... Parents are Joseph and Patricia Trungale... Born July 27, 1978 in Chicago, IL.

Katie TRUNGALE

6-3 Freshman Forward/Center

Dallas, TX Highland Park HS



#42

High School: Led Roseburg High in scoring (12.0 ppg), rebounding (10.0 rpg), and blocks (2.0 bpg) during her junior year... All Southern Oregon Conference selection for two years... Suffered stress fracture in right ankle during senior season... Also played volleyball where she was selected All Southern Oregon Conference for two years. Personal: Biology major... USD Trustee Scholar, USD Honors program... Chose USD because of team atmosphere and quality of education... Also recruited by Eastern Washington, Princeton and Montana... Parents are Larry and Carolyn Callahan... Brother, John, All Pac 10 of Oregon State's Crew team... Born April 28, 1979 in Eugene, OR.

Jamie LUCIA

6-3 Freshman Forward

Roseburg, OR Roseburg HS



#30

High School: Los Angeles Times - Orange County Player of the Year during senior year... Selected to Orange County Register's All County team... Averaged 20.2 points per game, ranking her fifth in Orange County... Averaged 4.5 assists per game... First Team All League for four years and MVP in '95 and '97... Guided Ocean View to the Golden West League title all four years... Averaged 14.6 points during junior year and helped team reach Southern Section Final for first time... One of only five players to shoot 40% from threepoint land... Took county high 211 free throws and shot 77.7% from the line... Set eight single season or single-game school records... Scored school record 605 points including school record 46 in one game... During entire high school career, she averaged 15.4 points in 112 games and scored 1,722 points (one of the best marks in county history). Personal: Undeclared major... Chose USD because of athletic and academic programs and Christian environment... Also recruited by Air Force, Nevada, Santa Clara... Parents are Nelson and Anna Tuiolosega... Cousin of San Diego Chargers linebacker Junior Seau... Born June 15, 1979 in Anaheim, CA.

Jennifer TUIOLOSEGA

5-9 Freshman Guard

Westminister, CA Ocean View HS



#33



Freshmen Jamie Lucia and Jennifer Tuiolosega.

1996-97 Final Overall & WCC Statistics Overall Record: 5-22 WCC: 1-13

Player Nailah Thompson WCC		Fg-Fga 113-294 59-161	<u>Pct.</u> .384 .367		Pct. .333 .500	Ft-Fta 65-114 33-63	Pct. .570 .524	Of 54 28	De 76 37	Tot. 130 65	Avg. 5.2 4.6	Pf 78 42	Pts 292 152	Avg. 11.7 10.9	Ast 30 18	To 71 41	4	<u>Stl</u> 39 22
Susie Erpelding WCC	27-27 14-14	102-294 50-141	.347 .355	25-82 12-38	.305 .316	50-65 15-24	.769 .625	26 12	66 31	92 43	3.4 3.1	54 25	279 127	10.3 9.1	60 25	99 48	4	43 25
Michol Murray WCC	13-12 2-2	32-92 4-14	.348 .286	0-1 0-0	.000	19-35 4-8	.543 .500	22	21 6	43 9	3.3 4.5	42 5	83 12	6.4 6.0	27 3	38 3	2	22 2
Kari Ambrose WCC	5-4 DNP	9-25	.360	5-9	.556	5-8	.625	4	9	13	2.6	8	28	5.6	16	16	0	10
Malia Andagan WCC	25-23 13-12	44-116 26-69	.379 .377	0-1 0-1	.000	29-46 19-26	.630 .731	69 34	77 37	146 71	5.8 5.5	68 34	117 71	4.7 5.5	23 15	52 25	20 11	40 26
Pat Sencion WCC	22-12 14-11	27-88 24-69	.307 .348	17-58 15-47	.293 .319	29-46 19-32	.630 .594	13 12	30 24	43 36	2.0 2.6	37 31	100 82	4.6 5.9	23 19	52 37		18 12
Amanda Bishop WCC	22-13 10-5	29-115 15-62	.252 .242	14-56 8-29	.250 .276	27-37 14-21	.730 .667	12 5	20 11	32 16	1.5 1.6	19 12	99 52	4.5 5.2	43 18	57 24	1 0	10 5
LaKia Alexander WCC	25-1 12-0	40-93 20-51	.430 .392	4-11 3-8	.364 .375	15-26 7-14	.577 .500	18 12	25 9	43 21	1.7 1.8	40 21	99 50	4.0 4.2	15 7	42 24		19 13
Maggie Dixon WCC	26-11 13-9	37-101 26-64	.366 .406	0-4 0-4	.000	15-29 10-21	.517 .476	24 13	47 31	71 44	2.7 3.4	52 24	89 62	3.4 4.8	24 10	81 37		16 10
Jessica Gray WCC	27-1 14-0	33-80 17-43	.413 .395	0-1 0-0	.000.	20-57 11-30	.351 .367	54 33	79 41	133 74	4.9 5.3	51 22	86 45	3.2 3.2	10 7	42 22		24 12
Justine Tuhakarain WCC	12-2	29-57 5-17	.509 .294	0-1 0-1	.000	11-22 7-15	.500 .467	26 9	43 19	69 28	3.0 2.3	42 23	69 17	3.0 1.4	9 4	29 16	16 11	12 6
Sheila Peyrebrune WCC	3-0 2-0	2-8 2-6	.250 .333	2-8 2-6	.250 .333	0-1 0-1	.000	0	0	0	0.0	1	6	2.0 3.0	0	1	0	
Heidi Ambrose WCC	25-2 12-1	20-68 3-22		1-13 0-5	.080	8-9 4-5	.889 .800	24 11	31 17	55 28	2.2 2.3	28 14	49 10	2.0 0.8	37 15	50 17	2	
Tammy Schroeder WCC	5-2 DNP	0-8	.000	0-0	.000	4-6	.667	6	4	10	2.0	5	4	0.8	0	7	0	2
Mary Beth Basile WCC	5-0 5-0		.333 .333	1-2 1-2	.500 .500	0-0 0-0	.000	0	2 2	2 2	0.4 0.4	2 2	3	0.6 0.6	1	1 1	0	
Andrea Burns WCC	9-0 6-0		.200 .286	1-6 1-6	.167 .167	0-2 0-2	.000	0	2 2	2 2	0.2 0.3	0	5 5	0.6 0.8	0	3	0	
USD Totals WCC	27 14		.358 .348	71-256 43-149	.277	297-503 143-262	.591 .546	352 172	532 267	1028 507	38.1 36.2	527 256	1408 694	52.2 49.6	318 142			268 138
Opponent Total WCC	27 14	659-1529 347-790	.431 .439	119-312 72-170	.381 .424	379-592 183-285	.640 .642		639 350	1050 551	38.9 39.4		1816 949	67.3 67.8	407 219	549 262		336 156

1996-97 Game-by-Game Results

Overall: 5-22 WCC: 1-13 (8th) Home: 4-11 Road: 1-9 Neutral: 0-2

DATE	OPPONENT	SITE (ATT.)	SCORE	R	RECORD	HIGH SCORER
Nonconference						
Nov. 23	UCLA	USD Sports Center (1276)	61-73	L	0-1	Erpelding - 21
Nov. 26	at San Diego State	Peterson Gym (807)	34-55	L	0-2	Erpelding - 8
Dec. 1	E. WASHINGTON	USD Sports Center (260)	66-48	W	1-2	Gray - 11
Dec. 6	at Louisiana Tech	Thomas Center (3017)	33-70	L	1-3	Erpelding - 12
Dec. 7	vs. W. Illinois (at La Tech)	Thomas Center (1045)	58-62	L	1-4	Thompson - 18
Dec. 13	UC SANTA BARBARA	USD Sports Center (727)	83-109	L	1-5	Thompson - 23
Dec. 15	PORTLAND STATE	USD Sports Center (175)	62-58	W	2-5	Erpelding - 15
Dec. 21	ARIZONA	USD Sports Center (512)	65-87	L	2-6	Erpelding - 17
Dec. 28	OREGON STATE	USD Sports Center (306)	57-54	W	3-6	Thompson - 21
Dec. 29	FORDHAM	USD Sports Center (342)	46-55	L	3-7	Thompson - 13
Jan. 3	at Cal State Fullerton	Titan Gym (201)	(OT) 64-63	W	4-7	Erpelding - 18
Jan. 4	PENNSYLVANIA	USD Sports Center (431)	43-64	L	4-8	Thompson - 9
West Coast C	onference					
Jan. 9	PEPPERDINE	USD Sports Center (412)	41-71	L	4-9, 0-1	Thompson, Murray - 6
Jan. 11	LOYOLA MARYMOUNT	USD Sports Center (376)	53-60	L	4-10, 0-2	Erpelding - 13
Jan. 16	at Gonzaga	Martin Centre (472)	47-54	L	4-11, 0-3	Sencion - 12
Jan. 18	at Portland	Chiles Center (867)	41-80	L	4-12, 0-4	Thompson - 20
Jan. 23	ST. MARY'S	USD Sports Center (361)	62-77	L	4-13, 0-5	Erpelding, Thompson - 18
Jan. 25	SANTA CLARA	USD Sports Center (463)	53-57	L	4-14, 0-6	Thompson - 22
Jan. 31	at Santa Clara	Toso Pavilion (327)	43-80	L	4-15, 0-7	Thompson - 13
Feb. 1	at St. Mary's	McKeon Pavilion (379)	46-69	L	4-16, 0-8	Erpelding - 11
Feb. 6	at San Francisco	Memorial Gym (720)	38-69	L	4-17, 0-9	Andagan - 10
Feb. 8	SAN FRANCISCO	USD Sports Center (1263)	43-73	L	4-18, 0-10	Thompson - 10
Feb. 13	PORTLAND	USD Sports Center (357)	59-61	L	4-19, 0-11	Sencion - 20
Feb. 15	GONZAGA	USD Sports Center (561)	60-56	W	5-19, 1-11	Erpelding - 17
Feb. 21	at Loyola Marymount	Gersten Pavilion (240)	57-63	L	5-20, 1-12	Thompson - 20
Feb. 22	at Pepperdine	Firestone Fieldhouse (512)	51-79	L	5-21, 1-13	Erpelding - 13
WCC Tourna						
Feb. 27	vs. Portland (at LMU)	Gersten Pavilion (252)	42-69	L	5-22, 1-13	Sencion - 15

1996-97 Individual and Team Game Highs

TEAM			INDIVIDUAL		
Category	Mark	Opponent (Date)	Player	Mark	Opponent (Date)
Points Scored First Half:	46	vs. UC Santa Barbara (12-13)	Erpelding / Thompson	15	Arizona (12-21) / UCSB (12-13)
Points Scored Second Half:	39	vs. Portland State (12-15)	Thompson / Erpelding	14	SMC (1-23) / CSUF(1-3)
Total Points Scored:	83	vs. UC Santa Barbara (12-13)	Nailah Thompson	23	UCSB (12-13)
Fewest Points Scored:	33	at Louisiana Tech (12-6)	N/A		
Most Points Allowed:	109	vs. UC Santa Barbara (12-13)	N/A		
Fewest Points Allowed:	48	vs. Eastern Washington (12-1)	N/A		
Field Goals Made:	35	vs. UC Santa Barbara (12-13)	Nailah Thompson	10	UCSB (12-13)
Field Goals Attempted:	68	vs. UC Santa Barbara (12-13)	Susie Erpelding	20	UCLA (11-23)
FG Percentage:	.515	vs. UC Santa Barbara (12-13)	Nailah Thompson	.562	at LMU (2-21)
3-pt. Field Goals Made:	10	vs. Portland (2-13)	Pat Sencion	4	Portland (2-13)
3-pt. Field Goals Attempted:	23	at Pepperdine (2-22)	Pat Sencion	8	at LMU (2-21) / Portland (2-13)
Free Throws Made:	20	vs. Oregon State (12-28)	Nailah Thompson	10	Santa Clara (1-25)
Free Throws Attempted:	31	vs. Gonzaga (2-15)	Nailah Thompson	14	Santa Clara (1-25)
Free Throw Percentage:	.778	at Louisiana Tech (12-6)	Nailah Thompson	.714	Santa Clara (1-25)
Offensive Rebounds:	22	at Western Illinois (12-7)	Jessica Gray	7	Pepperdine (2-22)
Defensive Rebounds:	29	vs. Eastern Washington (12-1)	Andagan / Gray	7	Gonzaga (2-15) / Portland (2-27)
Total Rebounds:	55	vs. Eastern Washington (12-1)	Andagan / Gray	12	Gonzaga (2-15) / Portland (2-27)
Most Assists:	27	vs. UC Santa Barbara	Maggie Dixon	8	UCSB (12-13)
Most Blocked Shots:	6	vs. Gonzaga	Malia Andagan	4	Gonzaga (2-15)
Most Steals:	17	vs. Oregon State	Malia Andagan	6	at LMU (2-21)

West Coast Conference

A History of Achievement

Since its inception in 1985-86, WCC Women's Basketball has done nothing but prosper. In the last six years, the league has sent ten teams to the NCAAs and two to the NIT.

The West Coast Conference started in 1952 as the California Basketball Association and was formed by five Bay Area schools (San Francisco, Saint Mary's, Santa Clara, San Jose State, and Pacific). It remained as such for two seasons until expanding down to Southern California to include Loyola Marymount and Pepperdine and changed its name to the West Coast Athletic Conference in 1956. The league shortened its name in 1989 to became known as the West Coast Conference.

The current alliance includes eight private institutions that spans the western coast of the United States from Canada to Mexico (San Diego, Loyola Marymount, Pepperdine, San Francisco, Saint Mary's, Santa Clara, Gonzaga, and Portland). The institutions range from the pine forests of eastern Washington to the beaches of southern California. All have a common mission of combined excellence in academics and athletics that sets the conference apart on the national scene. The current alignment has remained unchanged since 1979, making the West Coast Conference the third most stable conference in the nation. Only the Pacific-10 Conference and the Ivy League have remained the same for a longer period.

The conference sponsors thirteen championships for women (basketball, crew, cross country, golf, soccer, tennis, and volleyball) and men (baseball, basketball, cross country, golf, soccer and tennis). Current WCC members have won 14 NCAA team championships. The University of San Francisco has won the most titles (7), followed by Pepperdine (5) and Santa Clara and Gonzaga have one one apiece. San Diego owns a pair of Division II men's team tennis crowns ('74 & '75). The league owns six NCAA automatic playoff bids (women's and men's basketball, baseball, women's and men's soccer and volleyball).

1996-97 WCC FINAL STANDINGS

	WCC	Pct.	GB	Overall	Pct.
Portland	14-0	1.000	-	27-3	.900
San Francisco	11-3	.786	3	25-6	.806
Saint Mary's	9-5	.643	5	16-12	.571
Santa Clara	9-5	.643	5	19-9	.679
Pepperdine	6-8	.429	8	15-13	.536
Loyola Marymount	4-10	.286	10	5-22	.185
Gonzaga	2-12	.143	12	4-23	.148
San Diego	1-13	.071	13	5-22	.185

1996-97 ALL-WCC TEAM

Name	School	Pos.	Yr.	Hometown
Renee Demirdjian	San Francisco	F	Sr	Carlsbad, CA
Nicole Gaines**	LMU	F	Sr	Long Beach, CA
Kristin Hepton	Portland	F	So	Spokane, WA
Andrea Kagie	San Francisco	F	Sr	Scottsdale, AZ
Deana Lansing**	Portland	G	Sr	Kennewick, WA
Brittany Lindhe***	San Francisco	G	Jr	Goldendale, WA
Lisa Sacco	Santa Clara	G	Jr	Kirkland, WA
Lisa Siders***	Pepperdine	C	Sr	Pueblo, CO
Wendy Toonen	Portland	C	Sr	Mackay, Aust.
Liz Wilkinson	Saint Mary's	C	Sr	Springfield, OR
* Number of times	All WCC			

Player of the Year: Deana Lansing, Portland
Coach of the Year: Jim Sollars, Portland
Freshman of the Year: Tracy Morris, Saint Mary's

West Coast Conference

400 Oyster Point Blvd.

South San Francisco, CA 94080 Phone: (650) 873-8622 Fax: (650) 873-7846

Commissioner: Michael Gilleran
Assistant Commissioner: Don Ott
Assistant Commissioner: Teresa Kuehn
Membership Services: Jennifer Markey

Public Relations Assistant: Mark Papadopoulos Administrative Intern: Jeanette Morganti





Jill Shaver and Melisa Sortino hold the WCC Championship Trophy after leading the Toreros to a seven-point upset of Santa Clara at the 1993 tournament.

1996-97 ALL WCC ACADEMIC TEAM

ry ing hemistry
_
hemistry
S
Literature
Science
Studies
n
ogy
hy
og

- * Number of times on All Academic Team
- # All Academic Team and All-WCC

Year	School	Overall	WCC
1997	Portland	27-3	14-0
1996	Portland	23-7	12-2
	San Francisco	24-8	12-2
1995	San Francisco	21-4	13-1
1994	Santa Clara	21-7	11-3
1993	Santa Clara	19-9	12-2
1992	Santa Clara	21-10	10-4
	San Francisco	19-10	10-4
	Portland	14-14	10-4
1991	Santa Clara	28-3	13-1
1990	St. Mary's	21-7	12-2
1989	St. Mary's	19-9	12-2
1988	Gonzaga	18-9	11-3
1987	San Francisco	19-8	10-2
1986	U.S. International	24-9	11-1

All-Time WCC Tournament Results

1997 - Gersten Pavilion, Loyola Marymount University

1st Round: Portland 69, San Diego 42

St. Mary's 68, Loyola Marymount 58

San Francisco 86, Gonzaga 49 Pepperdine 58, Santa Clara 56

Semifinals: San Francisco 67, St. Mary's 56

Portland 61, Pepperdine 58

Champion: San Francisco 65, Portland 59

1996 - Toso Pavilion, Santa Clara University

1st Round: Pepperdine 48, St. Mary's 41

Portland 77, Gonzaga 60

San Francisco 65, Loyola Marymount 35

San Diego 68, Santa Clara 57

Semifinals: San Francisco 59, Pepperdine 43

Portland 71, San Diego 52

Champion: San Francisco 61, Portland 57

1995 - Toso Pavilion, Santa Clara University

1st Round: St. Mary's 76, San Diego 65

Portland 79, Gonzaga 73

San Francisco 58, Loyola Marymount 36

Santa Clara 76, Pepperdine 63

Semifinals: San Francisco 64, St. Mary's 50

Portland 80, Santa Clara 72
Champion: San Francisco 66, Portland 50

1994 - Toso Pavilion, Santa Clara University Semifinals: Portland 64, Santa Clara 58

Gonzaga 84, St. Mary's 66

Champion: Portland 73, Gonzaga 65

1993 - Toso Pavilion, Santa Clara University

Semifinals: San Diego 83, Pepperdine 67

Santa Clara 87, Portland 65

Champion: San Diego 64, Santa Clara 57

1992 - Toso Pavilion, Santa Clara University

Semifinals: Santa Clara 65, Pepperdine 60

San Francisco 62, Portland 59

Champion: Santa Clara 67, San Francisco 62

WCC Tournament History

The West Coast Conference Postseason Women's Basketball Tournament will be held for the seventh year, taking place in conjunction with the men's tournament, back on the campus of Santa Clara University. Every one of the eight member institutions will qualify for the tournament which runs February 26 through March 2, 1998.

Four different teams have won WCC Tournament titles including the University of San Diego in 1993. That season, USD was making its first tournament appearance and upset host Santa Clara, 64-57 in the Championship Game. The Toreros knocked off Pepperdine to reach the finals. San Francisco has won the last three tournament titles ('95-97) while Portland (1994) and Santa Clara (1992) also have claimed titles.

1998 West Coast Conference Basketball Championships

Februrary 26 - March 2, 1998 Toso Pavilion (5,000) on the campus of Santa Clara University

Tournament Schedule:

Thursday, February 26

Women's Session #1- 12:00 pm*

Women's Session #2- 6:00 pm*

Women's Session #2- 6:00 pm*

Women's Session #1- 12:00 pm*

Men's Session #1- 12:00 pm*

Men's Session #2- 6:00 pm*

Women's Championship- 12:00 pm

Men's Semifinals- 5:30 pm*

Monday, March 2

* second game begins thirty minutes after the end of the first.

RESERVED SEATS NOW AVAILABLE!!!

Order tickets through the USD Athletic Department Office by calling (619) 260-4803 or contact the Santa Clara ticket office by calling (408) 554-4660.

All Tournament Pass (14 games):	\$65
Women's Tournament Pass (7 games):	\$20
Men's Tournament Pass (7 games):	\$50
Lower Level, Men's Session:	\$15
Upper Level, Men's Session:	\$10
General Admission, Women's:	\$7
Students General Admission (Men's/Women's):	\$6/\$3

WCC Tourname	USD vs. Opp At WCC Tour			
San Francisco	10-1	.909		
Portland	8-5	.615	Pepperdine	1-0
San Diego	3-3	.500	Santa Clara	2-0
Santa Clara	4-5	.444	St. Mary's	0-1
Saint Mary's	2-4	.333	Portland	0-2
Pepperdine	2-5	.286	Total:	3-3
Gonzaga	1-4	.200		
Loyola Marymount	0-3	.000		

'80-81 (5-24, 2-10 SCAA)

* Alaskan Northern Lights Tournament

1981-82 (11-21, Indep.)

Year-By-Year Results (1980-90)

1983-84 (13-14, Indep.)

1984-85 (14-13, Indep.)

Cal State Fullerton	64-101	L	UC SAN DIEGO	76-47	W	WYOMING	53-72	L	CS FULLERTON	47-77	L	CAL STATE LA	49-53	L
San Diego State	34-79	L	% Arizona	56-75	L	% St. Mary's	63-58	W	Loyola Marymount	61-44	W	Cal State Northridge	65-52	W
Nevada-Las Vegas	59-89	L	% Cal Poly SLO	49-61	L	% Cal State Northridge	66-91	L	Pt. Loma Nazarene	72-54	W	Cal Poly Pomona	31-49	L
U.S.I.U.	64-66	L	% Biola	59-87	L	San Jose State	55-98	L	CAL POLY POMONA	43-58	L	CHAPMAN	41-46	L
PEPPERDINE	57-97	L	WASHINGTON ST.	43-66	L	CHAPMAN	65-60	W	% Boise State	51-39	W	San Diego State	57-97	L
% Chapman	71-52	W	U.S.I.U.	66-59	W	DEPAUL	57-66	L	% San Diego State	51-74	L	St. Cloud State	66-74	L
% UC Santa Barbara	75-77	L	UC Santa Barbara	52-73	L	Cal Poly Pomona	39-81	L	SAN DIEGO STATE	4-73	L	Concordia (MN)	66-56	W
% Cal Poly SLO	58-100	L	CAL STATE LA	63-58	W	OREGON STATE	57-87	L	Cal State Los Angeles	74-64	W	Mankato State	48-69	L
# CAL POLY SLO	62-60	W	Nevada-Las Vegas	51-61	L	San Diego State	56-83	L	Chapman	38-75	L	PORTLAND	61-80	L
#UCSB	79-74	W	San Diego State	57-76	L	Texas-EL Paso	58-63	L	CAL POLY SLO	41-40	W	PORTLAND STATE	49-64	L
UC SAN DIEGO	82-43	W	UC San Diego	80-64	W	New Mexico State	36-66	L	CS NORTHRIDGE	62-45	W	San Francisco State	74-71	W
# Cal Poly Pomona	61-82	L	CAL POLY POMONA	57-75	L	Oklahoma	50-100	L	ILLINOIS	58-60	L	% Santa Clara	41-59	L
# Cal State LA	65-81	L	OKLAHOMA	54-72	L	Biola	67-75	L	NEVADA-RENO	88-72	W	% Pacific	55-63	L
Pepperdine	67-88	L	SAN JOSE STATE	39-60	L	ARIZONA	54-72	L	* Portland	49-63	L	WYOMING	87-61	W
Biola	67-98	L	N. ARIZONA	59-56	W	UC IRVINE	56-81	L	* Alaska-Anchorage	38-40	L	Pepperdine	84-79	W
# Cal State Northridge	63-73	L	TEXAS-EL PASO	72-68	W	UCSB (2OT)	91-83	W	Puget Sound	49-54	L	Loyola Marymount	71-69	W
UNLV	66-79	L	* Utah State	74-85	L	* Nevada-Las Vegas	59-77	L	UC Irvine	62-69	L	PLNC	66-56	W
ARIZONA STATE	52-83	L	* Colorado	80-86	L	* Nevada-Reno	74-57	W	PEPPERDINE	58-68	L	LMU	69-41	W
# UC Irvine	63-69	L	* Pacific Christian	72-63	W	U.S.I.U.	69-59	W	Northern Arizona	57-55	W	UC IRVINE	60-49	W
# Cal State Northridge	50-59	L	UNLV	58-76	L	BIOLA	53-52	W	Arizona	53-61	L	U.S.I.U.	67-68	L
A STATE OF THE STA	71-73	L	UC IRVINE				60-66	L	UCSB		W	UC Santa Barbara		W
Chapman # Col State I A		L		55-72	L	Pepperdine				72-57			65-52	
# Cal State LA	61-72		UCSB	75-78	L	UC Irvine	54-70	L	UC SAN DIEGO	84-72	W	Cal Poly SLO	49-47	W
# CP POMONA	54-80	L	U.S.I.U.	83-75	W	UC San Diego	65-58	W	U.S.I.U.	74-61	W	U.S. International	76-78	L
BIOLA	54-84	L	Biola	55-84	L	Cal Poly SLO	39-57	L	UC IRVINE	63-58	W	UC San Diego	81-49	W
# Cal Poly SLO	66-77	L	Cal State Northridge	71-66	W	UC Santa Barbara	51-52	L	UNLV	52-73	L	UCSB	53-46	W
# UC Santa Barbara	68-74	L	SAN DIEGO STATE	46-72	L	% UC Davis Tournament			U.S. International	82-78	W	UC Irvine	43-75	L
U.S. INTERNATIONAL	78-56	W	PEPPERDINE	62-76	L	* UNLV Desert Classic			UC Santa Barbara	58-65	L	N. ARIZONA	74-63	W
SAN DIEGO STATE	46-65	L	Cal State Los Angeles	78-76	W				% Dial Classic-San Diego S	tate		% Santa Clara Holiday Clas	sic	
# UC Irvine	63-71	L	UC Irvine (forfeit)	***	L				* Oregon State Classic					
% UC Santa Barbara Tour	mament		BIOLA	55-94	L									
# Southern California Athl	etic Ass.		Arizona	70-64	W									
			Arizona State	45-87	L									
			% Cal Poly SLO Tourname	nt										
			* Dial Classic-Wyoming											
1085-86 (16-13	8-4 W	C)		.6 W(C)	1987-88 (13-16)	9-5 W	CC)	1988-89 (10-17 6	-8 W(C)	1989-90 (17-10 7	-7 W	C)
1985-86 (16-13,			1986-87 (14-13, 6	**************************************	7.1	1987-88 (13-16, 9	1.77	-	1988-89 (10-17, 6	50.00		1989-90 (17-10, 7	1000	200
CAL POLY POMONA	45-62	L	1986-87 (14-13, 6 % Washington State	61-82	L	% Arizona State	63-70	L	% Maine	52-49	W	UC IRVINE	57-34	W
CAL POLY POMONA % Loyola Marymount	45-62 63-39	L W	1986-87 (14-13, 6 % Washington State % Portland	61-82 85-57	L W	% Arizona State % Wyoming	63-70 52-46	L W	% Maine % Duke	52-49 56-64	W	UC IRVINE % New Mexico State	57-34 66-71	W L
CAL POLY POMONA % Loyola Marymount % Chapman (OT)	45-62 63-39 41-39	L W W	1986-87 (14-13, 6 % Washington State % Portland * Fresno State	61-82 85-57 64-66	L W L	% Arizona State % Wyoming SAN DIEGO STATE	63-70 52-46 61-85	L W L	% Maine % Duke San Diego State	52-49 56-64 47-82	W L L	UC IRVINE % New Mexico State % Monmouth College	57-34 66-71 81-51	W L W
CAL POLY POMONA % Loyola Marymount % Chapman (OT) % U.S. International	45-62 63-39 41-39 78-80	L W W L	1986-87 (14-13, 6 % Washington State % Portland * Fresno State * Weber State	61-82 85-57 64-66 58-66	W L L	% Arizona State % Wyoming SAN DIEGO STATE CAL POLY POMONA	63-70 52-46 61-85 60-68	L W L L	% Maine % Duke San Diego State Cal State Fullerton	52-49 56-64 47-82 48-75	W L L L	UC IRVINE % New Mexico State % Monmouth College San Diego State	57-34 66-71 81-51 76-68	W L W
CAL POLY POMONA % Loyola Marymount % Chapman (OT) % U.S. International UC IRVINE	45-62 63-39 41-39 78-80 58-54	L W W L	1986-87 (14-13, 6 % Washington State % Portland * Fresno State * Weber State Portland State	61-82 85-57 64-66 58-66 74-69	L W L L	% Arizona State % Wyoming SAN DIEGO STATE CAL POLY POMONA CS FULLERTON	63-70 52-46 61-85 60-68 55-67	L W L L	% Maine % Duke San Diego State Cal State Fullerton Cal Poly Pomona	52-49 56-64 47-82 48-75 61-58	W L L L	UC IRVINE % New Mexico State % Monmouth College San Diego State ARIZONA	57-34 66-71 81-51 76-68 85-62	W L W W
CAL POLY POMONA % Loyola Marymount % Chapman (OT) % U.S. International	45-62 63-39 41-39 78-80 58-54 66-48	L W W L W	1986-87 (14-13, 6) % Washington State % Portland * Fresno State * Weber State Portland State UC Los Angeles	61-82 85-57 64-66 58-66 74-69 42-65	L W L L W L	% Arizona State % Wyoming SAN DIEGO STATE CAL POLY POMONA CS FULLERTON Hawaii	63-70 52-46 61-85 60-68 55-67 55-58	L W L L L	% Maine % Duke San Diego State Cal State Fullerton Cal Poly Pomona UC IRVINE	52-49 56-64 47-82 48-75 61-58 69-64	W L L W W	UC IRVINE % New Mexico State % Monmouth College San Diego State ARIZONA UC Santa Barbara	57-34 66-71 81-51 76-68 85-62 70-65	W L W W W
CAL POLY POMONA % Loyola Marymount % Chapman (OT) % U.S. International UC IRVINE	45-62 63-39 41-39 78-80 58-54	L W W L	1986-87 (14-13, 6) % Washington State % Portland * Fresno State * Weber State Portland State UC Los Angeles UC Irvine	61-82 85-57 64-66 58-66 74-69	L W L L	% Arizona State % Wyoming SAN DIEGO STATE CAL POLY POMONA CS FULLERTON Hawaii Hawaii	63-70 52-46 61-85 60-68 55-67 55-58 65-84	L W L L L L	% Maine % Duke San Diego State Cal State Fullerton Cal Poly Pomona UC IRVINE HOLY CROSS	52-49 56-64 47-82 48-75 61-58 69-64 72-86	W L L W W	UC IRVINE % New Mexico State % Monmouth College San Diego State ARIZONA UC Santa Barbara Northern Arizona	57-34 66-71 81-51 76-68 85-62 70-65 71-70	W L W W W
CAL POLY POMONA % Loyola Marymount % Chapman (OT) % U.S. International UC IRVINE SAN FRANCISCO ST.	45-62 63-39 41-39 78-80 58-54 66-48	L W W L W	1986-87 (14-13, 6) % Washington State % Portland * Fresno State * Weber State Portland State UC Los Angeles	61-82 85-57 64-66 58-66 74-69 42-65	L W L L W L	% Arizona State % Wyoming SAN DIEGO STATE CAL POLY POMONA CS FULLERTON Hawaii	63-70 52-46 61-85 60-68 55-67 55-58 65-84 86-74	L W L L L L	% Maine % Duke San Diego State Cal State Fullerton Cal Poly Pomona UC IRVINE	52-49 56-64 47-82 48-75 61-58 69-64 72-86 59-73	W L L W W L L	UC IRVINE % New Mexico State % Monmouth College San Diego State ARIZONA UC Santa Barbara Northern Arizona CS FULLERTON	57-34 66-71 81-51 76-68 85-62 70-65 71-70 81-71	W L W W W W
CAL POLY POMONA % Loyola Marymount % Chapman (OT) % U.S. International UC IRVINE SAN FRANCISCO ST. SAN DIEGO STATE	45-62 63-39 41-39 78-80 58-54 66-48 54-67	L W W L W W	1986-87 (14-13, 6) % Washington State % Portland * Fresno State * Weber State Portland State UC Los Angeles UC Irvine	61-82 85-57 64-66 58-66 74-69 42-65 57-56	L W L W L W	% Arizona State % Wyoming SAN DIEGO STATE CAL POLY POMONA CS FULLERTON Hawaii Hawaii	63-70 52-46 61-85 60-68 55-67 55-58 65-84	L W L L L L W	% Maine % Duke San Diego State Cal State Fullerton Cal Poly Pomona UC IRVINE HOLY CROSS MURRAY STATE Utah	52-49 56-64 47-82 48-75 61-58 69-64 72-86	W L L W W	UC IRVINE % New Mexico State % Monmouth College San Diego State ARIZONA UC Santa Barbara Northern Arizona	57-34 66-71 81-51 76-68 85-62 70-65 71-70	W L W W W W
CAL POLY POMONA % Loyola Marymount % Chapman (OT) % U.S. International UC IRVINE SAN FRANCISCO ST. SAN DIEGO STATE UC Santa Barbara	45-62 63-39 41-39 78-80 58-54 66-48 54-67 57-67	L W W L W W L	1986-87 (14-13, 6) % Washington State % Portland * Fresno State * Weber State Portland State UC Los Angeles UC Irvine San Diego State	61-82 85-57 64-66 58-66 74-69 42-65 57-56 63-73	L W L W L W	% Arizona State % Wyoming SAN DIEGO STATE CAL POLY POMONA CS FULLERTON Hawaii Hawaii SEATTLE PACIFIC	63-70 52-46 61-85 60-68 55-67 55-58 65-84 86-74	L W L L L L	% Maine % Duke San Diego State Cal State Fullerton Cal Poly Pomona UC IRVINE HOLY CROSS MURRAY STATE	52-49 56-64 47-82 48-75 61-58 69-64 72-86 59-73	W L L W W L L	UC IRVINE % New Mexico State % Monmouth College San Diego State ARIZONA UC Santa Barbara Northern Arizona CS FULLERTON	57-34 66-71 81-51 76-68 85-62 70-65 71-70 81-71	W L W W W W
CAL POLY POMONA % Loyola Marymount % Chapman (OT) % U.S. International UC IRVINE SAN FRANCISCO ST. SAN DIEGO STATE UC Santa Barbara HAWAII	45-62 63-39 41-39 78-80 58-54 66-48 54-67 57-67 44-57	L W W L W W L L	1986-87 (14-13, 6) % Washington State % Portland * Fresno State * Weber State Portland State UC Los Angeles UC Irvine San Diego State WISCONSIN	61-82 85-57 64-66 58-66 74-69 42-65 57-56 63-73 73-74	L W L W L W L	% Arizona State % Wyoming SAN DIEGO STATE CAL POLY POMONA CS FULLERTON Hawaii Hawaii SEATTLE PACIFIC NORTHWESTERN	63-70 52-46 61-85 60-68 55-67 55-58 65-84 86-74 56-60	L W L L L L W	% Maine % Duke San Diego State Cal State Fullerton Cal Poly Pomona UC IRVINE HOLY CROSS MURRAY STATE Utah	52-49 56-64 47-82 48-75 61-58 69-64 72-86 59-73 38-76	W L L W W L L	UC IRVINE % New Mexico State % Monmouth College San Diego State ARIZONA UC Santa Barbara Northern Arizona CS FULLERTON OREGON STATE	57-34 66-71 81-51 76-68 85-62 70-65 71-70 81-71 58-51	W L W W W W W W W
CAL POLY POMONA % Loyola Marymount % Chapman (OT) % U.S. International UC IRVINE SAN FRANCISCO ST. SAN DIEGO STATE UC Santa Barbara HAWAII HAMLINE (MN) Northern Arizona	45-62 63-39 41-39 78-80 58-54 66-48 54-67 57-67 44-57 71-64	L W W L W L L L	1986-87 (14-13, 6) % Washington State % Portland * Fresno State * Weber State Portland State UC Los Angeles UC Irvine San Diego State WISCONSIN IDAHO STATE	61-82 85-57 64-66 58-66 74-69 42-65 57-56 63-73 73-74 79-53	L W L W L W L	% Arizona State % Wyoming SAN DIEGO STATE CAL POLY POMONA CS FULLERTON Hawaii Hawaii SEATTLE PACIFIC NORTHWESTERN FORDHAM	63-70 52-46 61-85 60-68 55-67 55-58 65-84 86-74 56-60 75-57	L W L L L L L W L	% Maine % Duke San Diego State Cal State Fullerton Cal Poly Pomona UC IRVINE HOLY CROSS MURRAY STATE Utah Weber State	52-49 56-64 47-82 48-75 61-58 69-64 72-86 59-73 38-76 78-74	W L L W W L L L	UC IRVINE % New Mexico State % Monmouth College San Diego State ARIZONA UC Santa Barbara Northern Arizona CS FULLERTON OREGON STATE ARIZONA STATE	57-34 66-71 81-51 76-68 85-62 70-65 71-70 81-71 58-51 84-62 64-67 64-45	W L W W W W W
CAL POLY POMONA % Loyola Marymount % Chapman (OT) % U.S. International UC IRVINE SAN FRANCISCO ST. SAN DIEGO STATE UC Santa Barbara HAWAII HAMLINE (MN) Northern Arizona Arizona	45-62 63-39 41-39 78-80 58-54 66-48 54-67 57-67 44-57 71-64 42-71 68-81	L W W L W L L L L L	1986-87 (14-13, 6) % Washington State % Portland * Fresno State * Weber State Portland State UC Los Angeles UC Irvine San Diego State WISCONSIN IDAHO STATE IDAHO	61-82 85-57 64-66 58-66 74-69 42-65 57-56 63-73 73-74 79-53 93-75 60-64	L W L W L W L W	% Arizona State % Wyoming SAN DIEGO STATE CAL POLY POMONA CS FULLERTON Hawaii Hawaii SEATTLE PACIFIC NORTHWESTERN FORDHAM ST. AMBROSE	63-70 52-46 61-85 60-68 55-67 55-58 65-84 86-74 56-60 75-57 89-64	L W L L L L W L W	% Maine % Duke San Diego State Cal State Fullerton Cal Poly Pomona UC IRVINE HOLY CROSS MURRAY STATE Utah Weber State # Gonzaga # Portland	52-49 56-64 47-82 48-75 61-58 69-64 72-86 59-73 38-76 78-74 65-69	W L L W W L L L	UC IRVINE % New Mexico State % Monmouth College San Diego State ARIZONA UC Santa Barbara Northern Arizona CS FULLERTON OREGON STATE ARIZONA STATE IOWA STATE	57-34 66-71 81-51 76-68 85-62 70-65 71-70 81-71 58-51 84-62 64-67 64-45	W L W W W W W W W
CAL POLY POMONA % Loyola Marymount % Chapman (OT) % U.S. International UC IRVINE SAN FRANCISCO ST. SAN DIEGO STATE UC Santa Barbara HAWAII HAMLINE (MN) Northern Arizona Arizona # Loyola Marymount	45-62 63-39 41-39 78-80 58-54 66-48 54-67 57-67 44-57 71-64 42-71 68-81 59-47	L W W L W L L L W L	1986-87 (14-13, 6) % Washington State % Portland * Fresno State * Weber State Portland State UC Los Angeles UC Irvine San Diego State WISCONSIN IDAHO STATE IDAHO GONZAGA TEXAS-EL PASO	61-82 85-57 64-66 58-66 74-69 42-65 57-56 63-73 73-74 79-53 93-75 60-64 82-79	L W L W L W L W W	% Arizona State % Wyoming SAN DIEGO STATE CAL POLY POMONA CS FULLERTON Hawaii Hawaii SEATTLE PACIFIC NORTHWESTERN FORDHAM ST. AMBROSE NORTHERN ILLINOIS # LMU	63-70 52-46 61-85 60-68 55-67 55-58 65-84 86-74 56-60 75-57 89-64 69-79	L W L L L L W W W W	% Maine % Duke San Diego State Cal State Fullerton Cal Poly Pomona UC IRVINE HOLY CROSS MURRAY STATE Utah Weber State # Gonzaga	52-49 56-64 47-82 48-75 61-58 69-64 72-86 59-73 38-76 78-74 65-69 60-61	W L L W L L L L L L L L L L L L L L L L	UC IRVINE % New Mexico State % Monmouth College San Diego State ARIZONA UC Santa Barbara Northern Arizona CS FULLERTON OREGON STATE ARIZONA STATE IOWA STATE WISCONSIN-GREEN BAY	57-34 66-71 81-51 76-68 85-62 70-65 71-70 81-71 58-51 84-62 64-67	W L W W W W W W W L
CAL POLY POMONA % Loyola Marymount % Chapman (OT) % U.S. International UC IRVINE SAN FRANCISCO ST. SAN DIEGO STATE UC Santa Barbara HAWAII HAMLINE (MN) Northern Arizona Arizona # Loyola Marymount # Pepperdine	45-62 63-39 41-39 78-80 58-54 66-48 54-67 57-67 44-57 71-64 42-71 68-81 59-47 77-69	L W W L L L W L L W W	1986-87 (14-13, 6) % Washington State % Portland * Fresno State * Weber State Portland State UC Los Angeles UC Irvine San Diego State WISCONSIN IDAHO STATE IDAHO GONZAGA TEXAS-EL PASO NEW MEXICO	61-82 85-57 64-66 58-66 74-69 42-65 57-56 63-73 73-74 79-53 93-75 60-64 82-79 75-48	L W L W L W L W W L W W	% Arizona State % Wyoming SAN DIEGO STATE CAL POLY POMONA CS FULLERTON Hawaii Hawaii SEATTLE PACIFIC NORTHWESTERN FORDHAM ST. AMBROSE NORTHERN ILLINOIS # LMU # PEPPERDINE	63-70 52-46 61-85 60-68 55-67 55-58 65-84 86-74 56-60 75-57 89-64 69-79 60-56 62-60	L W L L L W W W W W	% Maine % Duke San Diego State Cal State Fullerton Cal Poly Pomona UC IRVINE HOLY CROSS MURRAY STATE Utah Weber State # Gonzaga # Portland # SAN FRANCISCO # SANTA CLARA	52-49 56-64 47-82 48-75 61-58 69-64 72-86 59-73 38-76 78-74 65-69 60-61 63-61 69-60	W L L W L L W W W	UC IRVINE % New Mexico State % Monmouth College San Diego State ARIZONA UC Santa Barbara Northern Arizona CS FULLERTON OREGON STATE ARIZONA STATE IOWA STATE WISCONSIN-GREEN BAY Colorado # Pepperdine	57-34 66-71 81-51 76-68 85-62 70-65 71-70 81-71 58-51 84-62 64-67 (64-45 46-78 73-76	W L W W W W L L L
CAL POLY POMONA Loyola Marymount Chapman (OT) US. International UC IRVINE SAN FRANCISCO ST. SAN DIEGO STATE UC Santa Barbara HAWAII HAMLINE (MN) Northern Arizona Arizona Loyola Marymount Pepperdine UC SAN DIEGO	45-62 63-39 41-39 78-80 58-54 66-48 54-67 57-67 44-57 71-64 42-71 68-81 59-47 77-69 69-48	L W W L L L W L L W W W	1986-87 (14-13, 6) % Washington State % Portland * Fresno State * Weber State Portland State UC Los Angeles UC Irvine San Diego State WISCONSIN IDAHO STATE IDAHO GONZAGA TEXAS-EL PASO NEW MEXICO # Nevada-Reno	61-82 85-57 64-66 58-66 74-69 42-65 57-56 63-73 73-74 79-53 93-75 60-64 82-79 75-48 54-56	L W L W L W W L W W L W	% Arizona State % Wyoming SAN DIEGO STATE CAL POLY POMONA CS FULLERTON Hawaii Hawaii SEATTLE PACIFIC NORTHWESTERN FORDHAM ST. AMBROSE NORTHERN ILLINOIS # LMU # PEPPERDINE UTAH	63-70 52-46 61-85 60-68 55-67 55-58 65-84 86-74 56-60 75-57 89-64 69-79 60-56 62-60 68-77	L W L L L L W W L W W L	% Maine % Duke San Diego State Cal State Fullerton Cal Poly Pomona UC IRVINE HOLY CROSS MURRAY STATE Utah Weber State # Gonzaga # Portland # SAN FRANCISCO # SANTA CLARA # Santa Clara	52-49 56-64 47-82 48-75 61-58 69-64 72-86 59-73 38-76 78-74 65-69 60-61 63-61 69-60 64-66	W L L W W L L W W L L W W L	UC IRVINE % New Mexico State % Monmouth College San Diego State ARIZONA UC Santa Barbara Northern Arizona CS FULLERTON OREGON STATE ARIZONA STATE IOWA STATE WISCONSIN-GREEN BAY Colorado # Pepperdine # Loyola Marymount	57-34 66-71 81-51 76-68 85-62 70-65 71-70 81-71 58-51 84-62 64-67 (64-45 46-78 73-76 70-78	W L W W W W L L L L
CAL POLY POMONA Loyola Marymount Chapman (OT) US. International UC IRVINE SAN FRANCISCO ST. SAN DIEGO STATE UC Santa Barbara HAWAII HAMLINE (MN) Northern Arizona Arizona # Loyola Marymount # Pepperdine UC SAN DIEGO # Nevada-Reno	45-62 63-39 41-39 78-80 58-54 66-48 54-67 57-67 44-57 71-64 42-71 68-81 59-47 77-69 69-48 78-59	L W W L L L W L L W W W W W	1986-87 (14-13, 6) % Washington State % Portland * Fresno State * Weber State Portland State UC Los Angeles UC Irvine San Diego State WISCONSIN IDAHO STATE IDAHO GONZAGA TEXAS-EL PASO NEW MEXICO # Nevada-Reno # SAN FRANCISCO	61-82 85-57 64-66 58-66 74-69 42-65 57-56 63-73 73-74 79-53 93-75 60-64 82-79 75-48 54-56 55-69	L W L L W W L L W W L L	% Arizona State % Wyoming SAN DIEGO STATE CAL POLY POMONA CS FULLERTON Hawaii Hawaii SEATTLE PACIFIC NORTHWESTERN FORDHAM ST. AMBROSE NORTHERN ILLINOIS # LMU # PEPPERDINE UTAH # San Francisco	63-70 52-46 61-85 60-68 55-67 55-58 65-84 86-74 56-60 75-57 89-64 69-79 60-56 62-60 68-77 53-65	L W L L L W W L W W L L L	% Maine % Duke San Diego State Cal State Fullerton Cal Poly Pomona UC IRVINE HOLY CROSS MURRAY STATE Utah Weber State # Gonzaga # Portland # SAN FRANCISCO # SANTA CLARA # Santa Clara # San Francisco	52-49 56-64 47-82 48-75 61-58 69-64 72-86 59-73 38-76 78-74 65-69 60-61 63-61 69-60 64-66 58-52	W L L W W L L W W L L W W L W	UC IRVINE % New Mexico State % Monmouth College San Diego State ARIZONA UC Santa Barbara Northern Arizona CS FULLERTON OREGON STATE ARIZONA STATE IOWA STATE WISCONSIN-GREEN BAY Colorado # Pepperdine # Loyola Marymount # ST. MARY'S	57-34 66-71 81-51 76-68 85-62 70-65 71-70 81-71 58-51 84-62 64-67 64-45 46-78 73-76 70-78 57-59	W L W W W W W L L L L L L
CAL POLY POMONA Loyola Marymount Chapman (OT) US. International UC IRVINE SAN FRANCISCO ST. SAN DIEGO STATE UC Santa Barbara HAWAII HAMLINE (MN) Northern Arizona Arizona Loyola Marymount Pepperdine UC SAN DIEGO Nevada-Reno Santa Clara	45-62 63-39 41-39 78-80 58-54 66-48 54-67 57-67 44-57 71-64 42-71 68-81 59-47 77-69 69-48 78-59 67-56	L W W L L L L W W W W W W W	1986-87 (14-13, 6) % Washington State % Portland * Fresno State * Weber State Portland State UC Los Angeles UC Irvine San Diego State WISCONSIN IDAHO STATE IDAHO GONZAGA TEXAS-EL PASO NEW MEXICO # Nevada-Reno # SAN FRANCISCO # SANTA CLARA	61-82 85-57 64-66 58-66 74-69 42-65 57-56 63-73 73-74 79-53 93-75 60-64 82-79 75-48 54-56 55-69 72-62	L W L L W W L L W W L L W	% Arizona State % Wyoming SAN DIEGO STATE CAL POLY POMONA CS FULLERTON Hawaii Hawaii SEATTLE PACIFIC NORTHWESTERN FORDHAM ST. AMBROSE NORTHERN ILLINOIS # LMU # PEPPERDINE UTAH # San Francisco # Santa Clara	63-70 52-46 61-85 60-68 55-67 55-58 65-84 86-74 56-60 75-57 89-64 69-79 60-56 62-60 68-77 53-65 62-58	L W L L L W W L W W L L W	% Maine % Duke San Diego State Cal State Fullerton Cal Poly Pormona UC IRVINE HOLY CROSS MURRAY STATE Utah Weber State # Gonzaga # Portland # SAN FRANCISCO # SANTA CLARA # Santa Clara # San Francisco # PEPPERDINE	52-49 56-64 47-82 48-75 61-58 69-64 72-86 59-73 38-76 78-74 65-69 60-61 63-61 69-60 64-66 58-52 68-75	W L L W W L L W W L L W W L L W W L	UC IRVINE % New Mexico State % Monmouth College San Diego State ARIZONA UC Santa Barbara Northern Arizona CS FULLERTON OREGON STATE ARIZONA STATE IOWA STATE WISCONSIN-GREEN BAY Colorado # Pepperdine # Loyola Marymount # ST. MARY'S # SAN FRANCISCO	57-34 66-71 81-51 76-68 85-62 70-65 71-70 81-71 58-51 84-62 64-67 64-45 46-78 73-76 70-78 57-59 58-71	W L W W W W L L L L L L
CAL POLY POMONA Loyola Marymount Chapman (OT) US. International UC IRVINE SAN FRANCISCO ST. SAN DIEGO STATE UC Santa Barbara HAWAII HAMLINE (MN) Northern Arizona Arizona Loyola Marymount Pepperdine UC SAN DIEGO Nevada-Reno Santa Clara San Francisco	45-62 63-39 41-39 78-80 58-54 66-48 54-67 57-67 44-57 71-64 42-71 68-81 59-47 77-69 69-48 78-59 67-56 49-46	L W W L W W L L L W W W W W W W	1986-87 (14-13, 6) % Washington State % Portland * Fresno State * Weber State Portland State UC Los Angeles UC Irvine San Diego State WISCONSIN IDAHO STATE IDAHO GONZAGA TEXAS-EL PASO NEW MEXICO # Nevada-Reno # SAN FRANCISCO # SANTA CLARA # Santa Clara	61-82 85-57 64-66 58-66 74-69 42-65 57-56 63-73 73-74 79-53 93-75 60-64 82-79 75-48 54-56 57-56 72-62 48-50	L W L L W L L W W L L W L W L W L L W L W L L W L W L L W	% Arizona State % Wyoming SAN DIEGO STATE CAL POLY POMONA CS FULLERTON Hawaii Hawaii Hawaii SEATTLE PACIFIC NORTHWESTERN FORDHAM ST. AMBROSE NORTHERN ILLINOIS # LMU # PEPPERDINE UTAH # San Francisco # Santa Clara U.S. International	63-70 52-46 61-85 60-68 55-67 55-58 65-84 86-74 56-60 75-57 89-64 69-79 60-56 62-60 68-77 53-65 62-58 70-79	L W L L L W L W W L W W L W W L W W L L	% Maine % Duke San Diego State Cal State Fullerton Cal Poly Pomona UC IRVINE HOLY CROSS MURRAY STATE Utah Weber State # Gonzaga # Portland # SAN FRANCISCO # SANTA CLARA # Santa Clara # San Fancisco # PEPPERDINE # LMU	52-49 56-64 47-82 48-75 61-58 69-64 72-86 59-73 38-76 78-74 65-69 60-61 63-61 69-60 64-66 64-65 58-52 60-73	W L L W W L L W W L L L W L L L W W W L L L W W W L L L W W W L L L W W W L L L W W W L L L W W W L L L W W W L L L W W W L L L W W W L L L W W W L L L W W W L L L W W W L L L W W W L L L W W W L L L W W W L L L W W W L L L W W W L L L W W W L L L W W W L L L W W W L L W W W L L L W W W W L L L W W W W L L W	UC IRVINE % New Mexico State % Monmouth College San Diego State ARIZONA UC Santa Barbara Northern Arizona CS FULLERTON OREGON STATE ARIZONA STATE IOWA STATE WISCONSIN-GREEN BAY Colorado # Pepperdine # Loyola Marymount # ST. MARY'S # SAN FRANCISCO # Santa Clara	57-34 66-71 81-51 76-68 85-62 70-65 71-70 81-71 58-51 84-62 64-67 64-45 46-78 73-76 70-78 57-59 58-71 80-63	W L W W W L L L L L W
CAL POLY POMONA % Loyola Marymount % Chapman (OT) % U.S. International UC IRVINE SAN FRANCISCO ST. SAN DIEGO STATE UC Santa Barbara HAWAII HAMLINE (MN) Northern Arizona Arizona # Loyola Marymount # Pepperdine UC SAN DIEGO # Nevada-Reno # Santa Clara # San Francisco # SAN FRANCISCO	45-62 63-39 78-80 58-54 66-48 54-67 57-67 44-57 71-64 42-71 68-81 59-47 77-69 69-48 78-59 67-56 49-46 70-58	L W W L L L W L L W W W W W W W W W	1986-87 (14-13, 6) % Washington State % Portland * Fresno State * Weber State Portland State UC Los Angeles UC Irvine San Diego State WISCONSIN IDAHO STATE IDAHO GONZAGA TEXAS-EL PASO NEW MEXICO # Nevada-Reno # SAN FRANCISCO # SANTA CLARA # Santa Clara # San Francisco	61-82 85-57 64-66 58-66 74-69 42-65 57-56 63-73 73-74 79-53 93-75 60-64 82-79 75-48 54-56 55-69 72-62 48-50 58-68	L W L L W W L L W W L L L L L L L	% Arizona State % Wyoming SAN DIEGO STATE CAL POLY POMONA CS FULLERTON Hawaii Hawaii SEATTLE PACIFIC NORTHWESTERN FORDHAM ST. AMBROSE NORTHERN ILLINOIS # LMU # PEPPERDINE UTAH # San Francisco # Santa Clara U.S. International # ST. MARY'S	63-70 52-46 61-85 60-68 55-67 55-58 65-84 86-74 56-60 75-57 89-64 69-79 60-56 62-60 68-77 53-65 62-58 70-79 67-69	L W L L L W L W W L W W L W U L L L L L	% Maine % Duke San Diego State Cal State Fullerton Cal Poly Pomona UC IRVINE HOLY CROSS MURRAY STATE Utah Weber State # Gonzaga # Portland # SAN FRANCISCO # SANTA CLARA # Santa Clara # San Francisco # PEPPERDINE # LMU U.S. International	52-49 56-64 47-82 48-75 61-58 69-64 72-86 59-73 38-76 78-74 65-69 60-61 63-61 69-60 64-66 58-52 68-75 60-73 57-64	W L L W W L L L W W L L L L L L L L L L	UC IRVINE % New Mexico State % Monmouth College San Diego State ARIZONA UC Santa Barbara Northern Arizona CS FULLERTON OREGON STATE ARIZONA STATE IOWA STATE WISCONSIN-GREEN BAY Colorado # Pepperdine # Loyola Marymount # ST. MARY'S # SAN FRANCISCO # Santa Clara # SANTA CLARA	57-34 66-71 81-51 76-68 85-62 70-65 71-70 81-71 58-51 84-62 64-67 64-45 46-78 73-76 70-78 57-59 58-71 80-63 66-53	W L W W W W L L L L L W W
CAL POLY POMONA % Loyola Marymount % Chapman (OT) % U.S. International UC IRVINE SAN FRANCISCO ST. SAN DIEGO STATE UC Santa Barbara HAWAII HAMLINE (MN) Northern Arizona Arizona # Loyola Marymount # Pepperdine UC SAN DIEGO # Nevada-Reno # Santa Clara # San Francisco # SAN FRANCISCO # SANTA CLARA	45-62 63-39 78-80 58-54 66-48 54-67 57-67 71-64 42-71 68-81 59-47 77-69 69-48 78-59 67-56 49-46 70-58 48-45	L W W L L W L L W W W W W W W W W W	1986-87 (14-13, 6) % Washington State % Portland * Fresno State * Weber State Portland State UC Los Angeles UC Irvine San Diego State WISCONSIN IDAHO STATE IDAHO GONZAGA TEXAS-EL PASO NEW MEXICO # Nevada-Reno # SAN FRANCISCO # SANTA CLARA # Santa Clara # San Francisco # PEPPERDINE	61-82 85-57 64-66 58-66 74-69 42-65 57-56 63-73 73-74 79-53 93-75 60-64 82-79 75-48 54-56 55-69 72-62 48-50 58-68 73-58	L W L L W L L W W L L W L L W W L L L W	% Arizona State % Wyoming SAN DIEGO STATE CAL POLY POMONA CS FULLERTON Hawaii Hawaii SEATTLE PACIFIC NORTHWESTERN FORDHAM ST. AMBROSE NORTHERN ILLINOIS # LMU # PEPPERDINE UTAH # San Francisco # Santa Clara U.S. International # ST. MARY'S # GONZAGA	63-70 52-46 61-85 60-68 55-67 55-58 65-84 86-74 56-60 75-57 89-64 69-79 60-56 62-60 68-77 53-65 62-58 70-79 67-69	L W L L L L W W L L W W L L L L L L L L	% Maine % Duke San Diego State Cal State Fullerton Cal Poly Pomona UC IRVINE HOLY CROSS MURRAY STATE Utah Weber State # Gonzaga # Portland # SAN FRANCISCO # SANTA CLARA # Santa Clara # San Francisco # PEPPERDINE # LMU U.S. International # Loyola Marymount	52-49 56-64 47-82 48-75 61-58 69-64 72-86 59-73 38-76 78-74 65-69 60-61 63-61 69-60 64-66 58-75 60-73 57-64 53-63	W L L W W L L L W W L L L L L L L	UC IRVINE % New Mexico State % Monmouth College San Diego State ARIZONA UC Santa Barbara Northern Arizona CS FULLERTON OREGON STATE ARIZONA STATE IOWA STATE WISCONSIN-GREEN BAY Colorado # Pepperdine # Loyola Marymount # ST. MARY'S # SAN FRANCISCO # Santa Clara # SANTA CLARA # Portland	57-34 66-71 81-51 76-68 85-62 70-65 71-70 81-71 58-51 84-62 64-67 64-45 46-78 73-76 70-78 57-59 58-71 80-63 66-53 54-64	W L W W W W L L L L L L W W L
CAL POLY POMONA Loyola Marymount Chapman (OT) U.S. International UC IRVINE SAN FRANCISCO ST. SAN DIEGO STATE UC Santa Barbara HAWAII HAMLINE (MN) Northern Arizona Arizona Loyola Marymount Pepperdine UC SAN DIEGO Nevada-Reno Santa Clara San Francisco SAN FRANCISCO SAN FRANCISCO SANTA CLARA U.S. International	45-62 63-39 78-80 58-54 66-48 54-67 57-67 71-64 42-71 68-81 59-47 77-69 69-48 78-59 67-56 49-46 70-58 48-45 80-84	L W W L L L L W W W W W W W W W W W L	1986-87 (14-13, 6) % Washington State % Portland * Fresno State * Weber State Portland State UC Los Angeles UC Irvine San Diego State WISCONSIN IDAHO STATE IDAHO GONZAGA TEXAS-EL PASO NEW MEXICO # Nevada-Reno # SAN FRANCISCO # SANTA CLARA # Santa Clara # San Francisco # PEPPERDINE # LMU	61-82 85-57 64-66 58-66 74-69 42-65 57-56 63-73 73-74 79-53 93-75 60-64 82-79 75-48 54-56 55-69 72-62 48-50 58-68 73-58 62-54	L W L L W W L L W W L L W W L L W W L L W W L L W W W L L W	% Arizona State % Wyoming SAN DIEGO STATE CAL POLY POMONA CS FULLERTON Hawaii Hawaii SEATTLE PACIFIC NORTHWESTERN FORDHAM ST. AMBROSE NORTHERN ILLINOIS # LMU # PEPPERDINE UTAH # San Francisco # Santa Clara U.S. International # ST. MARY'S # GONZAGA # PORTLAND	63-70 52-46 61-85 60-68 55-67 55-58 65-84 86-74 56-60 75-57 89-64 69-79 60-56 62-60 68-77 53-65 62-58 70-79 67-69 67-69 65-61	L W L L L L W W L L W W L L L W	% Maine % Duke San Diego State Cal State Fullerton Cal Poly Pomona UC IRVINE HOLY CROSS MURRAY STATE Utah Weber State # Gonzaga # Portland # SAN FRANCISCO # SANTA CLARA # Santa Clara # San Francisco # PEPPERDINE # LMU U.S. International # Loyola Marymount # Pepperdine	52-49 56-64 47-82 48-75 61-58 69-64 72-86 59-73 38-76 65-69 60-61 63-61 69-60 64-66 58-52 68-75 60-73 57-64 53-63 75-73	W L L W W L L L W W L L L L W	UC IRVINE % New Mexico State % Monmouth College San Diego State ARIZONA UC Santa Barbara Northern Arizona CS FULLERTON OREGON STATE ARIZONA STATE IOWA STATE WISCONSIN-GREEN BAY Colorado # Pepperdine # Loyola Marymount # ST. MARY'S # SAN FRANCISCO # Santa Clara # SANTA CLARA # Portland # Gonzaga	57-34 66-71 81-51 76-68 85-62 70-65 71-70 81-71 58-51 84-62 64-67 64-45 46-78 73-76 70-78 57-59 58-71 80-63 66-53 54-64 62-54	W L W W W W L L L L L W W L W
CAL POLY POMONA Loyola Marymount Chapman (OT) U.S. International UC IRVINE SAN FRANCISCO ST. SAN DIEGO STATE UC Santa Barbara HAWAII HAMLINE (MN) Northern Arizona Arizona Loyola Marymount Pepperdine UC SAN DIEGO # Nevada-Reno # Santa Clara # San Francisco # SAN FRANCISCO # SANTA CLARA # U.S. International Pt. Loma Nazarene	45-62 63-39 41-39 78-80 58-54 66-48 54-67 57-67 71-64 42-71 68-81 59-47 77-69 69-48 78-59 67-56 49-46 70-58 48-45 80-84 53-43	L W W L L L L W W W W W W W W W W W W W	1986-87 (14-13, 6) % Washington State % Portland * Fresno State * Weber State Portland State UC Los Angeles UC Irvine San Diego State WISCONSIN IDAHO STATE IDAHO GONZAGA TEXAS-EL PASO NEW MEXICO # Nevada-Reno # SAN FRANCISCO # SANTA CLARA # Santa Clara # San Francisco # PEPPERDINE # LMU # Loyola Marymount	61-82 85-57 64-66 58-66 74-69 42-65 57-56 63-73 73-74 79-53 93-75 60-64 82-79 75-48 54-56 55-69 72-62 48-50 873-58 62-54 69-56	L W L L W L L W W L L W W W W	% Arizona State % Wyoming SAN DIEGO STATE CAL POLY POMONA CS FULLERTON Hawaii Hawaii SEATILE PACIFIC NORTHWESTERN FORDHAM ST. AMBROSE NORTHERN ILLINOIS # LMU # PEPPERDINE UTAH # San Francisco # Santa Clara U.S. International # ST. MARY'S # GONZAGA # PORTLAND # Portland	63-70 52-46 61-85 60-68 55-67 55-58 65-84 86-74 56-60 75-57 89-64 69-79 60-56 62-60 68-77 53-65 62-58 70-79 67-69 67-69 65-61 58-64	L W L L L W L W W L L L W L L L W L L L W L L L W L L L W L L L W L L L W L L L W L L L W L L L W L W L W L W L W L W L W L W W L W W L W W L W	% Maine % Duke San Diego State Cal State Fullerton Cal Poly Pomona UC IRVINE HOLY CROSS MURRAY STATE Utah Weber State # Gonzaga # Portland # SAN FRANCISCO # SANTA CLARA # Santa Clara # San Francisco # PEPPERDINE # LMU U.S. International # Loyola Marymount # Pepperdine UC SANTA BARBARA	52-49 56-64 47-82 48-75 61-58 69-64 72-86 59-73 38-76 65-69 60-61 63-61 69-60 64-66 58-52 68-75 60-73 57-64 53-63 75-73 54-58	W L L W W L L L W W L L L L W L L L L L	UC IRVINE % New Mexico State % Monmouth College San Diego State ARIZONA UC Santa Barbara Northern Arizona CS FULLERTON OREGON STATE ARIZONA STATE IOWA STATE USCONSIN-GREEN BAY Colorado # Pepperdine # Loyola Marymount # ST. MARY'S # SAN FRANCISCO # Santa Clara # SANTA CLARA # Portland # Gonzaga # GONZAGA	57-34 66-71 81-51 76-68 85-62 70-65 71-70 81-71 58-51 84-62 64-67 64-45 46-78 73-76 70-78 57-59 58-71 80-63 54-64 62-54 76-56	W L W W W W L L L L W W L W W
CAL POLY POMONA Loyola Marymount Chapman (OT) U.S. International UC IRVINE SAN FRANCISCO ST. SAN DIEGO STATE UC Santa Barbara HAWAII HAMLINE (MN) Northern Arizona Arizona Loyola Marymount Pepperdine UC SAN DIEGO Nevada-Reno Santa Clara San Francisco SAN FRANCISCO SAN FRANCISCO SANTA CLARA U.S. International Pt. Loma Nazarene PEPPERDINE	45-62 63-39 41-39 78-80 58-54 66-48 54-67 57-67 44-57 71-64 42-71 68-81 59-47 77-69 69-48 78-59 67-56 49-46 70-58 48-45 80-84 53-43 39-47	L W W L L W W L L W W W W W W W W W W W	1986-87 (14-13, 6) % Washington State % Portland * Fresno State * Weber State Portland State UC Los Angeles UC Irvine San Diego State WISCONSIN IDAHO STATE IDAHO GONZAGA TEXAS-EL PASO NEW MEXICO # Nevada-Reno # SAN FRANCISCO # SANTA CLARA # Santa Clara # San Francisco # PEPPERDINE # LMU # Loyola Marymount # Pepperdine	61-82 85-57 64-66 58-66 74-69 42-65 57-56 63-73 73-74 79-53 93-75 60-64 82-79 75-48 54-56 55-69 72-62 48-50 873-58 62-54 69-56 58-60	L W L L W L L W W L L W W L L W W L L L W W L L L W W L L L W W L L L W W L L L W W L L W W L L W W L L W W L L W W L L W W L L W W M L L W W M L L W W M L M M M L M M M M	% Arizona State % Wyoming SAN DIEGO STATE CAL POLY POMONA CS FULLERTON Hawaii Hawaii SEATTLE PACIFIC NORTHWESTERN FORDHAM ST. AMBROSE NORTHERN ILLINOIS # LMU # PEPPERDINE UTAH # San Francisco # Santa Clara U.S. International # ST. MARY'S # GONZAGA # PORTLAND # Portland # Portland # Gonzaga	63-70 52-46 61-85 60-68 55-67 55-58 65-84 86-74 56-60 75-57 89-64 69-79 60-56 62-60 68-77 53-65 62-58 70-79 67-69 67-69 65-61 58-64 59-77	L W L L L W L L W W L L L W L L L L L L	% Maine % Duke San Diego State Cal State Fullerton Cal Poly Pomona UC IRVINE HOLY CROSS MURRAY STATE Utah Weber State # Gonzaga # Portland # SAN FRANCISCO # SANTA CLARA # Santa Clara # San Francisco # PEPPERDINE # LMU U.S. International # Loyola Marymount # Pepperdine UC SANTA BARBARA # St. Mary's	52-49 56-64 47-82 48-75 61-58 69-64 72-86 59-73 38-76 65-69 60-61 63-61 69-60 64-66 58-52 68-75 57-64 53-63 75-73 54-58 63-68	W L L W W L L L W W L L L L W L L L L L	UC IRVINE % New Mexico State % Monmouth College San Diego State ARIZONA UC Santa Barbara Northern Arizona CS FULLERTON OREGON STATE ARIZONA STATE IOWA STATE WISCONSIN-GREEN BAY Colorado # Pepperdine # Loyola Marymount # ST. MARY'S # SAN FRANCISCO # Santa Clara # SANTA CLARA # Portland # Gonzaga # GONZAGA # PORTLAND	57-34 66-71 81-51 76-68 85-62 70-65 71-70 81-71 58-51 84-62 64-67 64-45 46-78 73-76 70-78 57-59 58-71 80-63 54-64 62-54 76-56 80-62	W L W W W W L L L L L W W L L L L W
CAL POLY POMONA Loyola Marymount Chapman (OT) U.S. International UC IRVINE SAN FRANCISCO ST. SAN DIEGO STATE UC Santa Barbara HAWAII HAMLINE (MN) Northern Arizona Arizona Loyola Marymount Pepperdine UC SAN DIEGO Nevada-Reno Santa Clara San Francisco SAN FRANCISCO SANTA CLARA U.S. International Pt. Loma Nazarene PEPPERDINE # LMU	45-62 63-39 41-39 78-80 58-54 66-48 54-67 57-67 44-57 71-64 42-71 68-81 59-47 77-69 69-48 78-59 67-56 49-46 70-58 48-45 80-84 53-43 39-47 79-59	L W W L L L W W W W W W W W W W W W W W	1986-87 (14-13, 6) % Washington State % Portland * Fresno State * Weber State Portland State UC Los Angeles UC Irvine San Diego State WISCONSIN IDAHO STATE IDAHO GONZAGA TEXAS-EL PASO NEW MEXICO # Nevada-Reno # SAN FRANCISCO # SANTA CLARA # Santa Clara # San Francisco # PEPPERDINE # LMU # Loyola Marymount # Pepperdine # U.S.I.U.	61-82 85-57 64-66 58-66 74-69 42-65 57-56 63-73 73-74 79-53 93-75 60-64 82-79 75-48 54-56 55-69 72-62 48-50 58-68 73-58 62-54 69-56 58-60 73-63	L W L L W W L L W W L L W W L L W W L L W W L L W W W L L W W W L W W L W W L W W L W W L W W W W L W W W W L W W W W L W	% Arizona State % Wyoming SAN DIEGO STATE CAL POLY POMONA CS FULLERTON Hawaii Hawaii SEATTLE PACIFIC NORTHWESTERN FORDHAM ST. AMBROSE NORTHERN ILLINOIS # LMU # PEPPERDINE UTAH # San Francisco # Santa Clara U.S. International # ST. MARY'S # GONZAGA # PORTLAND # Portland # Gonzaga # SANTA CLARA	63-70 52-46 61-85 60-68 55-67 55-58 65-84 86-74 56-60 75-57 89-64 69-79 60-56 62-60 68-77 53-65 62-58 70-79 67-69 67-69 65-61 58-64 59-77 59-47	L U L L L L U W U L L U W L L L U W L L L U W L L L U W L L L U W L L L U W L L L U W L L L W L L U W L U W L U W L U W L U W L U W L U W L U W L U W L U W L U W L U W W W L U W W W L U W W W L U W W W L U W W W L U W W W L U W W W L U W W W L U W W W L U W W W W	% Maine % Duke San Diego State Cal State Fullerton Cal Poly Pomona UC IRVINE HOLY CROSS MURRAY STATE Utah Weber State # Gonzaga # Portland # SAN FRANCISCO # SANTA CLARA # Santa Clara # San Francisco # PEPPERDINE # LMU U.S. International # Loyola Marymount # Pepperdine UC SANTA BARBARA # St. Mary's U.S. INTERNATIONAL	52-49 56-64 47-82 48-75 61-58 69-64 72-86 59-73 38-74 65-69 60-61 63-61 69-60 64-66 58-52 68-75 60-73 57-64 53-63 75-73 54-58 63-68 54-68	W L L L W W L L L L W L L L L L L L L L	UC IRVINE % New Mexico State % Monmouth College San Diego State ARIZONA UC Santa Barbara Northern Arizona CS FULLERTON OREGON STATE ARIZONA STATE IOWA STATE WISCONSIN-GREEN BAY Colorado # Pepperdine # Loyola Marymount # ST. MARY'S # SAN FRANCISCO # Santa Clara # SANTA CLARA # Portland # Gonzaga # GONZAGA # PORTLAND # San Francisco	57-34 66-71 81-51 76-68 85-62 70-65 71-70 81-71 58-51 84-62 64-67 64-45 46-78 73-76 70-78 57-59 58-71 80-63 66-53 54-64 62-54 76-56 80-62 66-75	W L W W W W W L L L L L W W L L L L L W W L L L L L L W W L L L L L W W W L W W L W W W L W W W L W W W L W W W L W W W L W W W L W W W L W W W W L W W W W L W
CAL POLY POMONA Loyola Marymount Chapman (OT) U.S. International UC IRVINE SAN FRANCISCO ST. SAN DIEGO STATE UC Santa Barbara HAWAII HAMLINE (MN) Northern Arizona Arizona Loyola Marymount Pepperdine UC SAN DIEGO Nevada-Reno Santa Clara San Francisco SAN FRANCISCO SAN FRANCISCO SANTA CLARA U.S. International Pt. Loma Nazarene PEPPERDINE	45-62 63-39 78-80 58-54 66-48 54-67 57-67 71-64 42-71 68-81 59-47 77-69 69-48 78-59 67-56 49-46 70-58 48-45 33-43 39-47 79-59 61-72	L W W L L L W W W W W W W W W W W W L L L L W W W W W W W W W L L L D D D D	1986-87 (14-13, 6) % Washington State % Portland * Fresno State * Weber State Portland State UC Los Angeles UC Irvine San Diego State WISCONSIN IDAHO STATE IDAHO GONZAGA TEXAS-EL PASO NEW MEXICO # Nevada-Reno # SAN FRANCISCO # SANTA CLARA # Santa Clara # San Francisco # PEPPERDINE # LMU # Loyola Marymount # Pepperdine # U.S.I.U. # NEVADA-RENO	61-82 85-57 64-66 58-66 74-69 42-65 57-56 63-73 73-74 79-53 93-75 60-64 82-79 75-48 54-56 55-56 72-62 48-50 58-68 73-58 62-54 69-56 58-60 73-63 70-63	L W L L W W L L W W L L W W L L W W W L L W	% Arizona State % Wyoming SAN DIEGO STATE CAL POLY POMONA CS FULLERTON Hawaii Hawaii Hawaii SEATTLE PACIFIC NORTHWESTERN FORDHAM ST. AMBROSE NORTHERN ILLINOIS # LMU # PEPPERDINE UTAH # San Francisco # Santa Clara U.S. International # ST. MARY'S # GONZAGA # PORTLAND # Portland # Gonzaga # SANTA CLARA # SAN FRANCISCO	63-70 52-46 61-85 60-68 55-67 55-58 65-84 86-74 56-60 75-57 89-64 69-79 60-56 62-60 68-77 53-65 62-58 70-79 67-69 67-69 65-61 58-64 59-77 59-47 51-39	L L L L W L L W W L L L W L L L W W L L L W W L L L W W M L L L W W M M M M	% Maine % Duke San Diego State Cal State Fullerton Cal Poly Pomona UC IRVINE HOLY CROSS MURRAY STATE Utah Weber State # Gonzaga # Portland # SAN FRANCISCO # SANTA CLARA # Santa Clara # San Francisco # PEPPERDINE # LMU U.S. International # Loyola Marymount # Pepperdine UC SANTA BARBARA # St. Mary's U.S. INTERNATIONAL # PORTLAND	52-49 56-64 47-82 48-75 61-58 69-64 72-86 59-73 38-76 78-74 65-69 60-61 63-61 69-60 64-66 64-65 68-52 60-73 57-64 53-63 75-73 54-58 63-68 72-56	W L L L W W L L L L L L W L L L L W W L L L L L W W L L L L L W W L L L L W W L L L L W W L L L L W W L L L L W W L L L L W W L L L W W L L L W W M L L L W W M L L L W W M L L L W W M L L L W W M L L L W W M L L L W W M L L L W W M L L L W W M L L L W W M L L L W W M L L L W W M L L L W W M L L L W W M L L L W W M L W M M M M	UC IRVINE % New Mexico State % Monmouth College San Diego State ARIZONA UC Santa Barbara Northern Arizona CS FULLERTON OREGON STATE ARIZONA STATE IOWA STATE WISCONSIN-GREEN BAY Colorado # Pepperdine # Loyola Marymount # ST. MARY'S # SAN FRANCISCO # Santa Clara # SANTA CLARA # Portland # Gonzaga # GONZAGA # PORTLAND # San Francisco # St. Mary's	57-34 66-71 81-51 76-68 85-62 70-65 71-70 81-71 58-51 84-62 64-67 64-45 46-78 73-76 70-78 57-59 58-71 80-63 66-53 54-64 62-54 76-56 80-62 66-75 70-85	W L W W W W L L L L L W W L L L L L L W W L L L L L W W L L L L L W W L L W W L L L L L W W W L L W W W L L W W W L L W W W L L W W W L L W W W L L W W W W L L W W W W L L W W W W L L W W W W W L L W W W W W W L W W W W W W L W
CAL POLY POMONA Loyola Marymount Chapman (OT) U.S. International UC IRVINE SAN FRANCISCO ST. SAN DIEGO STATE UC Santa Barbara HAWAII HAMLINE (MN) Northern Arizona Arizona Loyola Marymount Pepperdine UC SAN DIEGO Nevada-Reno Santa Clara San Francisco SAN FRANCISCO SANTA CLARA U.S. International Pt. Loma Nazarene PEPPERDINE # LMU	45-62 63-39 78-80 58-54 66-48 54-67 57-67 71-64 42-71 68-81 59-47 77-69 69-48 78-59 67-56 49-46 70-58 48-45 80-84 53-43 39-47 79-59 61-72 73-74	L W W L L L W W W W W W W W W W L L W W W W W L L L L W W W W L L L L D S D S D S D S D S D S D S D S	1986-87 (14-13, 6) % Washington State % Portland * Fresno State * Weber State Portland State UC Los Angeles UC Irvine San Diego State WISCONSIN IDAHO STATE IDAHO GONZAGA TEXAS-EL PASO NEW MEXICO # Nevada-Reno # SAN FRANCISCO # SANTA CLARA # Santa Clara # San Francisco # PEPPERDINE # LMU # Loyola Marymount # Pepperdine # U.S.I.U. # NEVADA-RENO N. ARIZONA	61-82 85-57 64-66 58-66 74-69 42-65 57-56 63-73 73-74 79-53 93-75 60-64 82-79 75-48 54-56 55-69 72-62 48-50 58-68 73-58 62-54 69-56 58-63 73-63 70-63 62-55	L W L L W W L L W W W L L W W W W W W W	% Arizona State % Wyoming SAN DIEGO STATE CAL POLY POMONA CS FULLERTON Hawaii Hawaii SEATTLE PACIFIC NORTHWESTERN FORDHAM ST. AMBROSE NORTHERN ILLINOIS # LMU # PEPPERDINE UTAH # San Francisco # Santa Clara U.S. International # ST. MARY'S # GONZAGA # PORTLAND # Portland # Gonzaga # SANTA CLARA # SAN FRANCISCO # Pepperdine	63-70 52-46 61-85 60-68 55-67 55-58 65-84 86-74 56-60 75-57 89-64 69-79 60-56 62-60 68-77 53-65 62-58 70-79 67-69 67-69 67-69 65-61 58-64 59-77 59-47 51-39 73-53	L L L L W L L W W L L L W L L L W W W L L L W	% Maine % Duke San Diego State Cal State Fullerton Cal Poly Pomona UC IRVINE HOLY CROSS MURRAY STATE Utah Weber State # Gonzaga # Portland # SAN FRANCISCO # SANTA CLARA # Santa Clara # San Francisco # PEPPERDINE # LMU U.S. International # Loyola Marymount # Pepperdine UC SANTA BARBARA # St. Mary's U.S. INTERNATIONAL # PORTLAND # GONZAGA	52-49 56-64 47-82 48-75 61-58 69-64 72-86 59-73 38-76 78-74 65-69 60-61 63-61 69-60 64-66 58-52 68-75 60-73 57-64 53-63 75-73 54-58 63-68 72-56 51-46	W L L L W W L L L W W L L L W W L L L W W L L L W W W L L L L W	UC IRVINE % New Mexico State % Monmouth College San Diego State ARIZONA UC Santa Barbara Northern Arizona CS FULLERTON OREGON STATE ARIZONA STATE IOWA STATE WISCONSIN-GREEN BAY Colorado # Pepperdine # Loyola Marymount # ST. MARY'S # SAN FRANCISCO # Santa Clara # SANTA CLARA # Portland # Gonzaga # GONZAGA # PORTLAND # San Francisco # St. Mary's # LMU	57-34 66-71 81-51 76-68 85-62 70-65 71-70 81-71 58-51 84-62 64-67 64-45 46-78 73-76 70-78 57-59 58-71 80-63 66-53 54-64 62-54 76-62 66-75 70-85 66-55	W L W W W W L L L L L W W L L W W L L W W W L L W W L L W W W L L W W W L L W W W L L W W W L L W W W L L W W W L L W W W L L W W W L L W W W W L L W W W W L L W W W W L L W W W W L L W W W W L L W W W W L L W W W W L L W W W W L L W W W W L L W W W W L L W W W W W L L W W W W W L L W W W W W L L W
CAL POLY POMONA Loyola Marymount Chapman (OT) U.S. International UC IRVINE SAN FRANCISCO ST. SAN DIEGO STATE UC Santa Barbara HAWAII HAMLINE (MN) Northern Arizona Arizona # Loyola Marymount # Pepperdine UC SAN DIEGO # Nevada-Reno # Santa Clara # San Francisco # SAN FRANCISCO # SANTA CLARA # U.S. International Pt. Loma Nazarene # PEPPERDINE # LMU # Nevada-Reno	45-62 63-39 78-80 58-54 66-48 54-67 57-67 71-64 42-71 68-81 59-47 77-69 69-48 78-59 67-56 49-46 70-58 48-45 33-43 39-47 79-59 61-72	L W W L L W W W W W W W W W W W L L W W W W W W L L W W W W W L L W	1986-87 (14-13, 6) % Washington State % Portland * Fresno State * Weber State Portland State UC Los Angeles UC Irvine San Diego State WISCONSIN IDAHO STATE IDAHO GONZAGA TEXAS-EL PASO NEW MEXICO # Nevada-Reno # SAN FRANCISCO # SANTA CLARA # Santa Clara # San Francisco # PEPPERDINE # LMU # Loyola Marymount # Pepperdine # U.S.I.U. # NEVADA-RENO N. ARIZONA # U.S. International	61-82 85-57 64-66 58-66 74-69 42-65 57-56 63-73 73-74 79-53 93-75 60-64 82-79 75-48 54-56 55-56 72-62 48-50 58-68 73-58 62-54 69-56 58-60 73-63 70-63	L W L L W W L L W W L L W W L L W W W L L W	% Arizona State % Wyoming SAN DIEGO STATE CAL POLY POMONA CS FULLERTON Hawaii Hawaii SEATTLE PACIFIC NORTHWESTERN FORDHAM ST. AMBROSE NORTHERN ILLINOIS # LMU # PEPPERDINE UTAH # San Francisco # Santa Clara U.S. International # ST. MARY'S # GONZAGA # PORTLAND # Portland # Gorzaga # SANTA CLARA # SAN FRANCISCO # Pepperdine # Loyloa Marymount	63-70 52-46 61-85 60-68 55-67 55-58 65-84 86-74 56-60 75-57 89-64 69-79 60-56 62-60 68-77 53-65 62-58 70-79 67-69 65-61 58-64 59-77 59-77 59-77 59-77 59-77 59-78 65-61 59-77	L L L L W L L W W L L L W W L L L W	% Maine % Duke San Diego State Cal State Fullerton Cal Poly Pomona UC IRVINE HOLY CROSS MURRAY STATE Utah Weber State # Gonzaga # Portland # SAN FRANCISCO # SANTA CLARA # Santa Clara # San Francisco # PEPPERDINE # LMU U.S. International # Loyola Marymount # Pepperdine UC SANTA BARBARA # St. Mary's U.S. INTERNATIONAL # PORTLAND # GONZAGA # ST. MARY'S	52-49 56-64 47-82 48-75 61-58 69-64 72-86 59-73 38-76 78-74 65-69 60-61 63-61 69-60 64-66 64-65 68-52 60-73 57-64 53-63 75-73 54-58 63-68 72-56	W L L L W W L L L L L L W L L L L W W L L L L L W W L L L L L W W L L L L W W L L L L W W L L L L W W L L L L W W L L L L W W L L L W W L L L W W M L L L W W M L L L W W M L L L W W M L L L W W M L L L W W M L L L W W M L L L W W M L L L W W M L L L W W M L L L W W M L L L W W M L L L W W M L L L W W M L L L W W M L W M M M M	UC IRVINE % New Mexico State % Monmouth College San Diego State ARIZONA UC Santa Barbara Northern Arizona CS FULLERTON OREGON STATE ARIZONA STATE IOWA STATE WISCONSIN-GREEN BAY Colorado # Pepperdine # Loyola Marymount # ST. MARY'S * SAN FRANCISCO # Santa Clara # SANTA CLARA # Portland # Gonzaga # GONZAGA # PORTLAND # San Francisco # St. Mary's # LMU # PEPPERDINE	57-34 66-71 81-51 76-68 85-62 70-65 71-70 81-71 58-51 84-62 64-67 64-45 46-78 73-76 70-78 57-59 58-71 80-63 66-53 54-64 62-54 76-56 80-62 66-75 70-85	W L W W W W L L L L L W W L L L L L L W W L L L L L W W L L L L L W W L L W W L L L L L W W W L L W W W L L W W W L L W W W L L W W W L L W W W L L W W W W L L W W W W L L W W W W L L W W W W W L L W W W W W W L W W W W W W L W
CAL POLY POMONA % Loyola Marymount % Chapman (OT) % U.S. International UC IRVINE SAN FRANCISCO ST. SAN DIEGO STATE UC Santa Barbara HAWAII HAMLINE (MN) Northern Arizona Arizona # Loyola Marymount # Pepperdine UC SAN DIEGO # Nevada-Reno # Santa Clara # San Francisco # SAN FRANCISCO # SANTA CLARA # U.S. International Pt. Loma Nazarene # PEPPERDINE # LMU # Nevada-Reno * S. Methodist (OT)	45-62 63-39 78-80 58-54 66-48 54-67 57-67 71-64 42-71 68-81 59-47 77-69 69-48 78-59 67-56 49-46 70-58 48-45 80-84 53-43 39-47 79-59 61-72 73-74	L W W L L L W W W W W W W W W W L L W W W W W L L L L W W W W L L L L D S D S D S D S D S D S D S D S	1986-87 (14-13, 6) % Washington State % Portland * Fresno State * Weber State Portland State UC Los Angeles UC Irvine San Diego State WISCONSIN IDAHO STATE IDAHO GONZAGA TEXAS-EL PASO NEW MEXICO # Nevada-Reno # SAN FRANCISCO # SANTA CLARA # Santa Clara # San Francisco # PEPPERDINE # LMU # Loyola Marymount # Pepperdine # U.S.I.U. # NEVADA-RENO N. ARIZONA	61-82 85-57 64-66 58-66 74-69 42-65 57-56 63-73 73-74 79-53 93-75 60-64 82-79 75-48 54-56 55-69 72-62 48-50 58-68 73-58 62-54 69-56 58-63 73-63 70-63 62-55	L W L L W W L L W W W L L W W W W W W W	% Arizona State % Wyoming SAN DIEGO STATE CAL POLY POMONA CS FULLERTON Hawaii Hawaii SEATTLE PACIFIC NORTHWESTERN FORDHAM ST. AMBROSE NORTHERN ILLINOIS # LMU # PEPPERDINE UTAH # San Francisco # Santa Clara U.S. International # ST. MARY'S # GONZAGA # PORTLAND # Portland # Gonzaga # SANTA CLARA # SAN FRANCISCO # Pepperdine # Loyloa Marymount # St. Mary's	63-70 52-46 61-85 60-68 55-67 55-58 65-84 86-74 56-60 75-57 89-64 69-79 60-56 62-60 68-77 53-65 62-58 70-79 67-69 65-61 58-64 59-77 59-47 51-39 73-53 66-63 85-68	L L L L W L L W W L L L W W W W W W W W	% Maine % Duke San Diego State Cal State Fullerton Cal Poly Pomona UC IRVINE HOLY CROSS MURRAY STATE Utah Weber State # Gonzaga # Portland # SAN FRANCISCO # SANTA CLARA # Santa Clara # San Francisco # PEPPERDINE # LMU U.S. International # Loyola Marymount # Pepperdine UC SANTA BARBARA # St. Mary's U.S. INTERNATIONAL # PORTLAND # GONZAGA # ST. MARY'S # West Coast Conference	52-49 56-64 47-82 48-75 61-58 69-64 72-86 59-73 38-76 60-61 63-61 69-60 64-66 58-52 68-75 60-73 57-64 53-63 75-73 54-58 63-68 54-58 51-46 71-76	W L L L W W L L L W W L L L W W L L L W W L L L W W W L L L L W	UC IRVINE % New Mexico State % Monmouth College San Diego State ARIZONA UC Santa Barbara Northern Arizona CS FULLERTON OREGON STATE ARIZONA STATE IOWA STATE WISCONSIN-GREEN BAY Colorado # Pepperdine # Loyola Marymount # ST. MARY'S # SAN FRANCISCO # Santa Clara # SANTA CLARA # Portland # Gonzaga # GONZAGA # PORTLAND # San Francisco # St. Mary's # LMU # PEPPERDINE # West Coast Conference	57-34 66-71 81-51 76-68 85-62 70-65 71-70 81-71 58-51 84-62 64-67 64-45 46-78 73-76 70-78 57-59 58-71 80-63 66-53 54-64 62-54 76-56 80-62 66-75 70-85 72-56	W L W W W W L L L L L W W L L W W L L W W W L L W W L L W W W L L W W W L L W W W L L W W W L L W W W L L W W W L L W W W L L W W W L L W W W W L L W W W W L L W W W W L L W W W W L L W W W W L L W W W W L L W W W W L L W W W W L L W W W W L L W W W W L L W W W W W L L W W W W W L L W W W W W L L W
CAL POLY POMONA % Loyola Marymount % Chapman (OT) % U.S. International UC IRVINE SAN FRANCISCO ST. SAN DIEGO STATE UC Santa Barbara HAWAII HAMLINE (MN) Northern Arizona Arizona # Loyola Marymount # Pepperdine UC SAN DIEGO # Nevada-Reno # Santa Clara # San Francisco # SAN FRANCISCO # SANTA CLARA # U.S. International Pt. Loma Nazarene # PEPPERDINE # LMU # Nevada-Reno * S. Methodist (OT) * Utah State	45-62 63-39 78-80 58-54 66-48 54-67 57-67 44-57 71-64 42-71 68-81 59-47 77-69 69-48 78-59 67-56 49-46 70-58 48-45 80-84 53-43 39-47 79-59 61-72 73-74 60-56	L W W L L W W W W W W W W W W W L L W W W W W W L L W W W W W L L W	1986-87 (14-13, 6) % Washington State % Portland * Fresno State * Weber State Portland State UC Los Angeles UC Irvine San Diego State WISCONSIN IDAHO STATE IDAHO GONZAGA TEXAS-EL PASO NEW MEXICO # Nevada-Reno # SAN FRANCISCO # SANTA CLARA # Santa Clara # San Francisco # PEPPERDINE # LMU # Loyola Marymount # Pepperdine # U.S.I.U. # NEVADA-RENO N. ARIZONA # U.S. International	61-82 85-57 64-66 58-66 74-69 42-65 57-56 63-73 73-74 79-53 93-75 60-64 82-79 75-48 54-56 55-69 72-62 48-50 58-68 73-58 62-54 69-56 58-63 73-63 70-63 62-55	L W L L W W L L W W W L L W W W W W W W	% Arizona State % Wyoming SAN DIEGO STATE CAL POLY POMONA CS FULLERTON Hawaii Hawaii SEATTLE PACIFIC NORTHWESTERN FORDHAM ST. AMBROSE NORTHERN ILLINOIS # LMU # PEPPERDINE UTAH # San Francisco # Santa Clara U.S. International # ST. MARY'S # GONZAGA # PORTLAND # Portland # Gorzaga # SANTA CLARA # SAN FRANCISCO # Pepperdine # Loyloa Marymount	63-70 52-46 61-85 60-68 55-67 55-58 65-84 86-74 56-60 75-57 89-64 69-79 60-56 62-60 68-77 53-65 62-58 70-79 67-69 65-61 58-64 59-77 59-77 59-77 59-77 59-77 59-78 65-61 59-77	L L L L W L L W W L L L W W L L L W	% Maine % Duke San Diego State Cal State Fullerton Cal Poly Pomona UC IRVINE HOLY CROSS MURRAY STATE Utah Weber State # Gonzaga # Portland # SAN FRANCISCO # SANTA CLARA # Santa Clara # San Francisco # PEPPERDINE # LMU U.S. International # Loyola Marymount # Pepperdine UC SANTA BARBARA # St. Mary's U.S. INTERNATIONAL # PORTLAND # GONZAGA # ST. MARY'S	52-49 56-64 47-82 48-75 61-58 69-64 72-86 59-73 38-76 60-61 63-61 69-60 64-66 58-52 68-75 60-73 57-64 53-63 75-73 54-58 63-68 54-58 51-46 71-76	W L L L W W L L L W W L L L L W W L L L L W W L L L L W W W M M M M	UC IRVINE % New Mexico State % Monmouth College San Diego State ARIZONA UC Santa Barbara Northern Arizona CS FULLERTON OREGON STATE ARIZONA STATE IOWA STATE WISCONSIN-GREEN BAY Colorado # Pepperdine # Loyola Marymount # ST. MARY'S * SAN FRANCISCO # Santa Clara # SANTA CLARA # Portland # Gonzaga # GONZAGA # PORTLAND # San Francisco # St. Mary's # LMU # PEPPERDINE	57-34 66-71 81-51 76-68 85-62 70-65 71-70 81-71 58-51 84-62 64-67 64-45 46-78 73-76 70-78 57-59 58-71 80-63 66-53 54-64 62-54 76-56 80-62 66-75 70-85 72-56	W L W W W W L L L L L W W L L W W L L W W W L L W W L L W W W L L W W W L L W W W L L W W W L L W W W L L W W W L L W W W L L W W W L L W W W W L L W W W W L L W W W W L L W W W W L L W W W W L L W W W W L L W W W W L L W W W W L L W W W W L L W W W W L L W W W W W L L W W W W W L L W W W W W L L W
CAL POLY POMONA % Loyola Marymount % Chapman (OT) % U.S. International UC IRVINE SAN FRANCISCO ST. SAN DIEGO STATE UC Santa Barbara HAWAII HAMLINE (MN) Northern Arizona Arizona # Loyola Marymount # Pepperdine UC SAN DIEGO # Nevada-Reno # Santa Clara # San Francisco # SAN FRANCISCO # SANTA CLARA # U.S. International Pt. Loma Nazarene # PEPPERDINE # LMU # Nevada-Reno * S. Methodist (OT) * Utah State * Iona	45-62 63-39 78-80 58-54 66-48 54-67 57-67 71-64 42-71 68-81 59-47 77-69 69-48 78-59 67-58 48-45 80-84 53-43 39-47 79-59 61-72 73-74 60-56 67-73	L W W L L W W W W W W W W W W L L W W W W W L L W W W W W W L L W W D L D W D D D D	1986-87 (14-13, 6) % Washington State % Portland * Fresno State * Weber State Portland State UC Los Angeles UC Irvine San Diego State WISCONSIN IDAHO STATE IDAHO GONZAGA TEXAS-EL PASO NEW MEXICO # Nevada-Reno # SAN FRANCISCO # SANTA CLARA # Santa Clara # San Francisco # PEPPERDINE # LMU # Loyola Marymount # Pepperdine # U.S.I.U. # NEVADA-RENO N. ARIZONA # U.S. International # West Coast Conference	61-82 85-57 64-66 58-66 74-69 42-65 57-56 63-73 73-74 79-53 93-75 60-64 82-79 75-48 54-56 55-69 72-62 48-50 73-58 62-54 69-56 58-60 73-63 70-63 70-63 76-86	L W L L W W L L W W W L L W W W W W W W	% Arizona State % Wyoming SAN DIEGO STATE CAL POLY POMONA CS FULLERTON Hawaii Hawaii SEATTLE PACIFIC NORTHWESTERN FORDHAM ST. AMBROSE NORTHERN ILLINOIS # LMU # PEPPERDINE UTAH # San Francisco # Santa Clara U.S. International # ST. MARY'S # GONZAGA # PORTLAND # Portland # Gonzaga # SANTA CLARA # SAN FRANCISCO # Pepperdine # Loyloa Marymount # St. Mary's	63-70 52-46 61-85 60-68 55-67 55-58 65-84 86-74 56-60 75-57 89-64 69-79 60-56 62-60 68-77 53-65 62-58 70-79 67-69 65-61 58-64 59-77 59-47 51-39 73-53 66-63 85-68	L L L L W L L W W L L L W W W W W W W W	% Maine % Duke San Diego State Cal State Fullerton Cal Poly Pomona UC IRVINE HOLY CROSS MURRAY STATE Utah Weber State # Gonzaga # Portland # SAN FRANCISCO # SANTA CLARA # Santa Clara # San Francisco # PEPPERDINE # LMU U.S. International # Loyola Marymount # Pepperdine UC SANTA BARBARA # St. Mary's U.S. INTERNATIONAL # PORTLAND # GONZAGA # ST. MARY'S # West Coast Conference	52-49 56-64 47-82 48-75 61-58 69-64 72-86 59-73 38-76 60-61 63-61 69-60 64-66 58-52 68-75 60-73 57-64 53-63 75-73 54-58 63-68 54-58 51-46 71-76	W L L L W W L L L W W L L L L W W L L L L W W L L L L W W W M M M M	UC IRVINE % New Mexico State % Monmouth College San Diego State ARIZONA UC Santa Barbara Northern Arizona CS FULLERTON OREGON STATE ARIZONA STATE IOWA STATE WISCONSIN-GREEN BAY Colorado # Pepperdine # Loyola Marymount # ST. MARY'S # SAN FRANCISCO # Santa Clara # SANTA CLARA # Portland # Gonzaga # GONZAGA # PORTLAND # San Francisco # St. Mary's # LMU # PEPPERDINE # West Coast Conference	57-34 66-71 81-51 76-68 85-62 70-65 71-70 81-71 58-51 84-62 64-67 64-45 46-78 73-76 70-78 57-59 58-71 80-63 66-53 54-64 62-54 76-56 80-62 66-75 70-85 72-56	W L W W W W L L L L L W W L L W W L L W W W L L W W L L W W W L L W W W L L W W W L L W W W L L W W W L L W W W L L W W W L L W W W L L W W W W L L W W W W L L W W W W L L W W W W L L W W W W L L W W W W L L W W W W L L W W W W L L W W W W L L W W W W L L W W W W W L L W W W W W L L W W W W W L L W
CAL POLY POMONA % Loyola Marymount % Chapman (OT) % U.S. International UC IRVINE SAN FRANCISCO ST. SAN DIEGO STATE UC Santa Barbara HAWAII HAMLINE (MN) Northern Arizona Arizona # Loyola Marymount # Pepperdine UC SAN DIEGO # Nevada-Reno # Santa Clara # San Francisco # SANTA CLARA # U.S. International Pt. Loma Nazarene # PEPPERDINE # LMU # Nevada-Reno * S. Methodist (OT) * Utah State * Iona # U.S.I.U.	45-62 63-39 41-39 78-80 58-54 66-48 54-67 57-67 71-64 42-71 68-81 59-47 77-69 69-48 78-59 67-56 49-46 70-58 48-45 80-84 53-43 39-47 79-59 61-72 73-74 60-56 67-73 63-81	L W W L L W W W W W W W L L L W L L W L W L L W W W W W W W W W W W W W W W W W W W W	1986-87 (14-13, 6) % Washington State % Portland * Fresno State * Weber State Portland State UC Los Angeles UC Irvine San Diego State WISCONSIN IDAHO STATE IDAHO GONZAGA TEXAS-EL PASO NEW MEXICO # Nevada-Reno # SAN FRANCISCO # SANTA CLARA # Santa Clara # San Francisco # PEPPERDINE # LMU # Loyola Marymount # Pepperdine # U.S.I.U. # NEVADA-RENO N. ARIZONA # U.S. International # West Coast Conference % Mark IV Classic-Idaho	61-82 85-57 64-66 58-66 74-69 42-65 57-56 63-73 73-74 79-53 93-75 60-64 82-79 75-48 54-56 55-69 72-62 48-50 73-58 62-54 69-56 58-60 73-63 70-63 70-63 76-86	L W L L W W L L W W W L L W W W W W W W	% Arizona State % Wyoming SAN DIEGO STATE CAL POLY POMONA CS FULLERTON Hawaii Hawaii SEATTLE PACIFIC NORTHWESTERN FORDHAM ST. AMBROSE NORTHERN ILLINOIS # LMU # PEPPERDINE UTAH # San Francisco # Santa Clara U.S. International # ST. MARY'S # GONZAGA # PORTLAND # Portland # Gonzaga # SANTA CLARA # SAN FRANCISCO # Pepperdine # Loyloa Marymount # St. Mary's U.S.I.U.	63-70 52-46 61-85 60-68 55-67 55-58 65-84 86-74 56-50 75-57 89-64 69-79 60-56 62-60 68-77 53-65 70-79 67-69 65-61 58-64 59-77 59-47 51-39 73-53 66-63 85-68 68-75	L L L L W L L W W L L L W W W W W W W W	% Maine % Duke San Diego State Cal State Fullerton Cal Poly Pomona UC IRVINE HOLY CROSS MURRAY STATE Utah Weber State # Gonzaga # Portland # SAN FRANCISCO # SANTA CLARA # Santa Clara # San Francisco # PEPPERDINE # LMU U.S. International # Loyola Marymount # Pepperdine UC SANTA BARBARA # St. Mary's U.S. INTERNATIONAL # PORTLAND # GONZAGA # ST. MARY'S # West Coast Conference	52-49 56-64 47-82 48-75 61-58 69-64 72-86 59-73 38-76 60-61 63-61 69-60 64-66 58-52 68-75 60-73 57-64 53-63 75-73 54-58 63-68 54-58 51-46 71-76	W L L L W W L L L W W L L L L W W L L L L W W L L L L W W W M M M M	UC IRVINE % New Mexico State % Monmouth College San Diego State ARIZONA UC Santa Barbara Northern Arizona CS FULLERTON OREGON STATE ARIZONA STATE IOWA STATE WISCONSIN-GREEN BAY Colorado # Pepperdine # Loyola Marymount # ST. MARY'S # SAN FRANCISCO # Santa Clara # SANTA CLARA # Portland # Gonzaga # GONZAGA # PORTLAND # San Francisco # St. Mary's # LMU # PEPPERDINE # West Coast Conference	57-34 66-71 81-51 76-68 85-62 70-65 71-70 81-71 58-51 84-62 64-67 64-45 46-78 73-76 70-78 57-59 58-71 80-63 66-53 54-64 62-54 76-56 80-62 66-75 70-85 72-56	W L W W W W L L L L L W W L L W W L L W W W L L W W L L W W W L L W W W L L W W W L L W W W L L W W W L L W W W L L W W W L L W W W L L W W W W L L W W W W L L W W W W L L W W W W L L W W W W L L W W W W L L W W W W L L W W W W L L W W W W L L W W W W L L W W W W W L L W W W W W L L W W W W W L L W

1982-83 (7-18, Indep.)

Year-By-Year Results (1991-Pres.)

1990-91 (14-1	3, 9-5 W	CC)	1991-92 (9-17, 4-	10 W	CC)	1992-93 (16-12, 8	-6 W	CC)	1993-94 (11-15, 6-	-8 W	CC)	1994-95 (11-15, 6	-8 W	CC)
* San Diego State	75-79	L	SAN DIEGO STATE	68-72	L	San Diego State	66-72	L	Cal Poly Pomona	68-70	L	CAL POLY POMONA	88-67	W
Arizona	72-74	L	% Louisiana Tech	59-77	L	% Alabama-Birmingham	68-71	L	at UCLA	62-82	L	LOUISIANA TECH	51-83	L
Arizona State	68-76	L	% Eastern Washington	95-67	W	% Tennessee-Chattanooga	61-75	L	SAN DIEGO STATE	51-72	L	San Diego State	62-67	L
% San Jose State	90-66	W	% Providence	68-84	L	Cal State Fullerton	87-64	W	% Long Beach State	87-67	W	FRESNO STATE	69-71	L
% Oregon State	58-74	L	Cal State Long Beach	56-63	L	Texas Tech	56-99	L	% Oregon State	69-79	L	UCLA	73-83	L
UC IRVINE	80-50	W	UC Irvine	71-67	W	New Mexico	66-43	W	CS NORTHRIDGE	72-56	W	UC SANTA BARBARA	86-71	W
Cal State Fullerton	63-85	L	HAWAII	76-84	L	FRESNO PACIFIC	90-61	W	RICE	73-59	W	SOUTHWEST TEXAS ST.	56-67	L
TEXAS TECH	58-79	L	Stanford	68-103	L	STANFORD	49-71	L	OREGON	67-74	L	Stanford	54-96	L
CS NORTHRIDGE	61-54	W	WEBER STATE	81-55	W	SOUTHERN NAZARENE	56-55	W	DRAKE	67-74	L	COLUMBIA	72-49	W
COLORADO	75-77	L	UCLA	70-78	L	CS SACRAMENTO	66-52	W	Fresno Pacific	65-46	W	Cal State Northridge	71-54	W
UNLV	61-71	L	Wyoming	76-70	W	CAL STATE LA	83-48	W	Fresno State	67-80	L	Cal Poly San Luis Obispo	76-52	W
COLORADO STATE	58-48	W	Colorado State	76-72	W	# ST. MARY'S	70-57	W	Cal State Sacramento	82-66	W	# Gonzaga (OT	() 64-77	L
WYOMING	89-57	W	# St. Mary's	69-45	W	# SAN FRANCISCO	66-49	W	# GONZAGA	91-69	W	# Portland	62-83	L
# Pepperdine	83-69	W	# San Francisco	51-73	L	# Portland	65-63	W	# PORTLAND	64-58	W	# PEPPERDINE	65-54	W
# Loyloa Marymount	60-64	L	# PORTLAND	72-74	L	# Gonzaga	53-55	L	# Pepperdine	67-64	W	# LMU	73-55	W
#ST. MARY'S	(2OT) 86-79	W	# GONZAGA	65-66	L	# SANTA CLARA	57-63	L	# Loyola Marymount	72-71	W	# San Francisco	52-58	L
#SAN FRANCISCO	64-57	W	# Santa Clara	59-96	L	# LMU	63-49	W	# SAN FRANCISCO	75-58	W	#SAN FRANCISCO	69-77	L
# Portland	65-52	W	# Loyola Marymount	69-58	W	# PEPPERDINE	54-63	L	# SANTA CLARA	60-76	L	# Santa Clara	71-82	L
# Gonzaga	65-61	W	# Pepperdine	65-89	L	# Pepperdine	68-63	W	# ST. MARY'S	77-80	L	# St. Mary's	57-75	L
# GONZAGA	77-72	W	# PEPPERDINE	58-70	L	# Loyola Marymount	40-45	L	# St. Mary's	49-68	L	# ST. MARY'S	78-58	W
# PORTLAND	104-64	W	# LMU	68-49	W	# GONZAGA	87-62	W	# Santa Clara	50-79	L	# SANTA CLARA	61-70	L
# Santa Clara	83-95	L	# Gonzaga	70-56	W	# PORTLAND	71-52	W	#LMU	74-62	W	# Loyola Marymount	76-52	W
# SANTA CLARA	51-61	L	# Portland	66-83	L	# San Francisco	63-61	W	# PEPPERDINE	51-71	L	# Pepperdine	64-53	W
# San Francisco	84-76	W	# SAN FRANCISCO	52-58	L	# St. Mary's	54-76	L	# Portland	63-80	L	# PORTLAND	63-72	L
# St. Mary's (OT)	64-83	L	#ST. MARY'S	58-61	L	# Santa Clara	45-67	L	# Gonzaga	62-73	L	# GONZAGA	72-71	W
#LMU	93-95	L	# SANTA CLARA	49-69	L	\$ Pepperdine	83-67	W	# San Francisco	51-79	L	\$ St. Mary's	65-76	L
# PEPPERDINE	87-68	W	# West Coast Conference			\$ Santa Clara	64-57	W	# West Coast Conference					
# West Coast Confere	nce		% Wahine Classic-Hawaii			& Nebraska	58-81	L	% Fisher Classic at Oregon S	St.		# West Coast Conference		
% Fisher Implement C * San Diego City Char						# West Coast Conference % UNLV Desert Classic						\$ WCC Post Season Tourna	iment at S	SCU

\$ WCC Postseason Tournament & NCAA Tournament

1995-96	(12-16.	5-9	WCC)	1996-97	(5-22.	1-13	WCC)
	-						

at UCLA	69-87	L	UCLA	61-73	L
UC IRVINE	60-70	L	San Diego State	34-55	L
SAN DIEGO STATE	47-60	L	EASTERN WASHINGT	ON 66-48	W
CS FULLERTON	69-59	W	!Louisiana Tech	33-70	L
UC Santa Barbara	49-76	L	!Western Illinois	58-62	L
Arizona	52-87	L	UC SANTA BARBARA	83-109	L
!Vermont	72-87	L	PORTLAND STATE	62-58	W
!UNC Greensboro	(OT) 70-67	W	ARIZONA	65-87	L
PITTSBURGH	61-58	W	OREGON STATE	57-54	W
BUCKNELL	81-56	W	FORDHAM	46-55	L
CAL POLY SLO	59-53	W	Cal State Fullerton	(OT) 64-63	W
CS NORTHRIDGE	75-40	W	PENNSYLVANIA	43-64	L
# Pepperdine	62-57	W	#PEPPERDINE	41-71	L
# Loyola Marymount	54-47	W	#LMU	53-60	L
# GONZAGA	78-55	W	#Gonzaga	47-54	L
# PORTLAND	54-44	W	#Portland	41-80	L
#SAN FRANCISCO	42-67	L	#ST. MARY'S	62-77	L
# San Francisco	45-59	L	#SANTA CLARA	53-57	L
# St. Mary's	44-62	L	#Santa Clara	43-80	L
# Santa Clara	58-72	L	#St. Mary's	46-69	L
# SANTA CLARA	66-69	L	#San Francisco	38-69	L
#ST. MARY'S	68-71	L	#SAN FRANCISCO+	43-73	L
# Portland	57-90	L	#PORTLAND	59-61	L
# Gonzaga	57-68	L	#GONZAGA	60-56	W
#LMU	68-50	W	#Loyola Marymount	57-63	L
# PEPPERDINE	60-63	L	#Pepperdine	51-79	L
\$ Santa Clara	68-57	W	\$Portland	42-69	L
\$ Portland	52-71	L	# West Coast Conferen	ce	
# West Coast Confere	nce		! Louisiana Tech Tourn	ament	
! Vermont Tournamer	nt		\$ WCC Post Season To	urnament at l	MU
\$ WCC Post Season T	ournament at S	CU	+ TV Game (Fox Sport	s West)	



1993 West Coast Conference Tournament Champions.

YEARLY LEADERS (1980-Present)

POINT L	EADERS		SCORING (CHAMPIONS	FIELD G (min. 150			
Nailah Thompson	1996-97	292	Nailah Thompson	1996-97	11.7	Nailah Thompson	1996-97	38.4
Nailah Thompson	1995-96	347	Nailah Thompson	1995-96	12.4	Michele Brovelli	1995-96	42.0
Michele Brovelli	1994-95	273	Michele Brovelli	1994-95	10.5	Lorraine Watson	1994-95	48.5
Jill Shaver	1993-94	345	Jill Shaver	1993-94	13.3	Lorraine Watson	1993-94	56.3
Jill Shaver	1992-93	379	Jill Shaver	1992-93	13.5	Jill Shaver	1992-93	50.7
Jill Shaver	1991-92	354	J. Shaver, C. Enger	1991-92	13.6	Jill Shaver	1991-92	46.0
Chris Enger	1990-91	356	Christi English	1990-91	13.7	Christi English	1990-91	54.1
Candida Echeverria	1989-90	364	Candida Echeverria	1989-90	13.5	Chris Enger	1989-90	58.0
Candida Echeverria	1988-89	375	Candida Echeverria	1988-89	13.9	Rochelle Lightner	1988-89	56.5
Jane Gilpin	1987-88	509	Jane Gilpin	1987-88	17.6	Christi English	1987-88	52.4
Jane Gilpin	1986-87	374	Jane Gilpin	1986-87	13.9	Julie Evans	1986-87	47.4
Debbie Theroux	1985-86	386	Julie Evans	1985-86	13.5	Debbie Theroux	1985-86	52.1
Mary Stanbra	1984-85	400	Mary Stanbra	1984-85	14.8	Debbie Theroux	1984-85	49.0
Debbie Theroux	1983-84	295	Debbie Theroux	1983-84	10.9	Debbie Theroux	1983-84	45.5
Chayo Moreno	1982-83	364	Chayo Moreno	1982-83	14.0	Chayo Moreno	1982-83	49.4
Debbie Weinreis	1981-82	476	Debbie Weinreis	1981-82	15.9	Debbie Weinreis	1981-82	46.6
Michelle Grier	1980-81	440	Michelle Grier	1980-81	14.7	Michelle Grier	1980-81	38.0
meneric one.	1200-01	1.0	Melicile Gree	1700-01	14.7	Withere Gree	1900-01	36.0
REBOUND	LEADERS		REBOUND (CHAMPIONS		FREE TH (min. 50	ALCOHOLOGICAL DESCRIPTION OF THE PROPERTY OF T	
Malia Andagan	1996-97	146	Malia Andagan	1996-97	5.8	Susie Erpelding	1996-97	76.9
Michele Brovelli	1995-96	195	Michele Brovelli	1995-96	7.0	Kari Ambrose	1995-96	82.3
Michele Brovelli	1994-95	199	Michele Brovelli	1994-95	7.7	Serena Eiermann	1994-95	84.1
Jill Shaver	1993-94	172	Jill Shaver	1993-94	6.6	Serena Eiermann	1993-94	79.2
Chris Enger	1992-93	278	Chris Enger	1992-93	9.9	Jill Shaver	1992-93	77.0
Lynda Jones	1991-92	200	Lynda Jones	1991-92	7.7	Jill Shaver	1991-92	74.8
Chris Enger	1990-91	235	Chris Enger	1990-91	8.7	C. English, A. Straub	1990-91	77.4
Chris Enger	1989-90	228	Chris Enger	1989-90	8.5	Candida Echeverria	1989-90	81.6
Candida Echeverria	1988-89	175	Candida Echeverria	1988-89	6.5	Candida Echeverria	1988-89	78.0
Karen Skemp	1987-88	225	Karen Skemp	1987-88	7.8	Jane Gilpin	1987-88	78.4
Kelli Behrens	1986-87	211	Kelli Behrens	1986-87	7.8	Jane Gilpin	1986-87	81.9
Kelli Behrens	1985-86	211	Kelli Behrens	1985-86	7.3	Debbie Theroux	1985-86	85.7
Debbie Theroux	1984-85	227	Debbie Theroux	1984-85	8.4	Debbie Theroux	1984-85	74.0
Debbie Theroux	1983-84	252	Debbie Theroux	1983-84	9.3	Debbie Theroux	1983-84	73.6
Chayo Moreno	1982-83	189	Chayo Moreno	1982-83	7.3	Michelle Dykstra	1982-83	71.6
Debbie Weinreis	1981-82	277	Debbie Weinreis	1981-82	9.2	Debbie Weinreis	1981-82	78.7
Sara Jane	1980-81	254	Sara Jane	1980-81	8.5	Annette Everett	1980-81	67.9
ASSIST I	EADERS		STEAL CH	IAMPIONS		3-PT. FIELD G	OALS MAI	DE
		10.00			12.00			
Susie Erpelding	1996-97	60	Susie Erpelding	1996-97	43	Susie Erpelding	1996-97	25
Kari Ambrose	1995-96	89	Michele Brovelli	1995-96	68	Laura King	1995-96	37
Serena Eiermann	1994-95	90	Serena Eiermann	1994-95	55	Serena Eiermann	1994-95	42
Jill Shaver	1993-94	92	Jill Shaver	1993-94	44	Serena Eiermann	1993-94	57
Angie Straub	1992-93	96	Chris Enger	1992-93	42	Serena Eiermann	1992-93	24
Angie Straub	1991-92	82	J. Shaver, L. Jones	1991-92	37	Debbie Gollnack	1991-92	33
Angie Straub	1990-91	99	Angie Straub	1990-91	43	Melisa Sortino	1990-91	25
Paula Mascari	1989-90	89	Candida Echeverria	1989-90	63	Paula Mascari	1989-90	42
Candida Echeverria	1988-89	71	Candida Echeverria	1988-89	36	Paula Mascari	1988-89	14
Jane Gilpin	1987-88	130	Jane Gilpin	1987-88	50	Jane Gilpin	1987-88	5
Jane Gilpin	1986-87	109	Jane Gilpin	1986-87	57	Jane Gilpin	1986-87	5
Debbie Sinopoli	1985-86	80	Debbie Sinopoli	1985-86	39			
Sue Hampton	1984-85	126	Sue Hampton	1984-85	50	Three-point line introdu	ced in 1986	season.
Lori Morris	1983-84	118	Debbie Theroux	1983-84	53			
Lori Morris	1982-83	84	Chayo Moreno	1982-83	51			
Lori Morris	1981-82	162	Lori Morris	1981-82	54			
Lori Morris	1980-81	105	Michelle Grier	1980-81	45			

INDIVIDUAL RECORDS

	POINTS IN	A SINGLE GAME		POINTS IN	A SEASO!	N		POINTS IN A	CAREER	
Pts.	Name	Opponent, Date		Name	Season	Pts.		Name	Years	Pts.
33	Julie Evans	@ Pepperdine, 1-18-86	1.	Jane Gilpin	1987-88	509	1.	Candida Echevenia	1986-90	1,211
32	Debbie Theroux	@ U.S.I.U., 2-12-85	2.	Debbie Weinreis	1981-82	476	2.	Chris Enger	1989-93	1,187
30	Karen Skemp	@ Pepperdine, 2-26-88	3.	Michelle Grier	1980-81	440	3.	Jill Shaver	1990-94	1,171
30	Debbie Theroux	vs. SMU(@UAA), 2-28-86	4.	Mary Stanbra	1984-85	400	4.	Debbie Theroux	1983-86	1,010
30	Mary Stanbra	@ Pepperdine, 1-18-85	5.	Debbie Theroux	1985-86	386	5.	Lynda Jones	1988-92	973
29	Candida Echeverria	@ New Mexico St, 12-1-89	6.	Jill Shaver	1992-93	379	6.	Michele Brovelli	1995-96	900
29	Jane Gilpin	@ St. Mary's, 3-3-88	7.	Julie Evans	1985-86	377	7.	Lori Morris	1980-84	885
29	Michelle Grier	@ St. Mary's, 1-26-80	8.	Candida Echeverria	1988-89	375	8.	Jane Gilpin	1986-88	883
29	Michelle Grier	@ UC Santa Cruz, 1-25-80	9.	Jane Gilpin	1986-87	374	9.	Mary Stanbra	1981-85	827
29	Michelle Grier	@ UC San Diego, 1-18-80	10.	Chris Enger	1992-93	372		Christi English	1986-91	827
29	Michelle Grier	vs. La Verne, 1-15-80	11.	Chayo Moreno	1982-83	364	11.	Karen Skemp	1984-88	825
			12.	Candia Echevenia	1989-90	364	12.	Paula Mascari	1986-90	802
			13.	Chris Enger	1990-91	356	13.	Michelle Grier	1979-81	794
			14.	Christi English	1990-91	355	14.	Julie Evans	1985-87	743
			15.	Nailah Thompson	1995-96	347	15.	Vicki de Jesus	1991-95	731
	REBOUNDS I	N A SINGLE GAME		REBOUNDS IN	A SEAS	<u>ON</u>		REBOUNDS IN	A CAREE	R
Reb.	Name	Opponent, Date		Name	Season	Reb.		Name	Years	Pts.
24		vs. Portland, 2-10-90	I.	Chris Enger	1992-93	278	1.	Chris Enger	1989-93	831
22	Martha Nelson	@ U.S. International, 1-29-82	2	Debbie Weinreis	1981-82	277	2	Debbie Theroux	1983-86	680
18	Chris Enger	vs. Sacramento St., 1-6-93	3.	Martha Nelson	1981-82	261	3.	Martha Nelson	1980-83	663
18	Debbie Theroux	vs. LMU,1-26-85	4.	Sara Jane	1980-81	254	4.	Michele Brovelli	1995-96	593
18	Martha Nelson	@ CS Northridge, 2-6-82	5.	Debbie Theroux	1983-84	252	5.	Lynda Jones	1988-92	586
17	Michele Brovelli	@ CS Northridge, 1-7-95	6.	Chris Enger	1990-91	235	6.	Jill Shaver	1990-94	572
17	Christi English	vs. CS Northridge, 12-22-90	7.	Chris Enger	1989-90	228	7.	Christi English	1986-91	560
17	Chris Enger	@ Arizona State, 12-1-90	8.	Debbie Theroux	1984-85	227	8.	Candida Echeverria	1986-90	528
17	Debbie Theroux	@ Cal Poly SLO, 2-9-85	9.	Karen Skemp	1987-88	225	9.	Karen Skemp	1984-88	472
17	Debbie Theroux	@ U.S. International, 2-20-84	10.	Kelli Behrens	1986-87	211	10.	Molly Hunter	1987-91	451
				Kelli Behrens	1985-86	211				
	ASSISTS IN	A SINGLE GAME		ASSISTS IN	A SEASO	N		ASSISTS IN A	CAREER	2
Ast.	Name	Opponent, Date		Name	Season	Ast.		Name	Years	Ast.
13	Jill Shaver	vs. Oregon, 12-28-93	1.	Lori Morris	1981-82	162	1.	Angie Straub	1989-93	326
10		vs. Oregon State, 12-11-93	2.	Jane Gilpin	1987-88	130	2	Jane Gilpin	1986-88	245
10	Jane Gilpin	vs. New Mexico, 1-9-87	3.	Sue Hampton	1984-85	126		Paula Mascari	1986-90	245
10	Lori Morris	vs. Nevada, 1-3-84	4.	Lori Morris	1983-84	118	4.	Lori Morris	1980-84	237
9	Angie Straub	vs. Pepperdine, 2-23-91	5.	Jane Gilpin	1986-87	109	5.	Candida Echevenia	1986-90	224
9	Jane Gilpin	vs. Idaho, 1-3-87	6.	Lori Morris	1980-81	105	6.	Karen Skemp	1984-88	211
8	Maggie Dixon	vs. UCSB, 12-13-96	7.	Angie Straub	1990-91	99	7.	Laura King	1995-96	202
			8.	Angie Straub	1992-93	96	8.	Debbie Theroux	1983-86	199
			9.	Jill Shaver	1993-94	92	9.	Chayo Moreno	1981-83	178
			10.	Serena Eiermann	1994-95	90	10.	Jill Shaver	1990-94	153
	BLOCKS IN	A SINGLE GAME		BLOCKS IN	A SEASO	N		BLOCKS IN A	CAREER	1
	Name	Opponent, Date		Name	Season	Blk.		Name	Years	Blk.
12	Chris Enger	@ Gonzaga, 2-3-90	1.	Chris Enger	1992-93	137	1.	Chris Enger	1989-93	372
10	Martha Nelson	vs. Pac. Christ.(@Wyo.),1-16-82	2.	Chris Enger	1990-91	98	2.	Debbie Theroux	1988-92	132
9	Chris Enger	@ Gonzaga, 1-26-91					3.	Martha Nelson	1985-87	128
							4.	Michele Brovelli	1980-83	112
							5.	Lynda Jones	1986-91	73

Iona

INDIVIDUAL & TEAM RECORDS

SCORING AVG. IN A SEASON

	Name	Season	Avg.
1.	Jane Gilpin	1987-88	17.6
2	Michelle Grier	1979-80	16.1
3.	Debbie Weinreis	1981-82	15.9
4.	Mary Stanbra	1984-85	14.8
5.	Michelle Grier	1980-81	14.7
6.	Chayo Moreno	1982-83	14.0
7.	Jane Gilpin	1986-87	13.9
	Candida Echeverria	1988-89	13.9

FT MADE IN A SEASON

	Name	Season	FT.
I.	Candida Echeverria	1988-89	110
2.	Jane Gilpin	1987-88	98
3.	Debbie Weinreis	1981-82	96
4.	Jane Gilpin	1986-87	95
5.	Candida Echevenia	1989-90	93
6.	Christi English	1990-91	89
	Jill Shaver	1991-92	89
8.	Debbie Theroux	1985-86	84
9.	Debbie Theroux	1983-84	78
10.	Karen Skemp	1987-88	72
	Chris Enger	1990-91	72
12.	Nailah Thompson	1995-96	71

TEAM RECORDS

	Record	Season
Most Games Played	32	1981-82
Most Games Won	17	1989-90
Most Games Lost	24	1980-81
Fewest Games Lost	10	
Fewest Games Won	5	'80-81 & '96-97
Highest Winning Pct.	629	1989-90
Most Consecutive Games Won	9	1995-96
Most Consecutive Games Lost	15	1980-81
Most Points Scored-Game	104	2-2-91 vs. Portland
Most Points Allowed-Game	109	12-13-96 vs. UCSB
Most Points Scored-Season	1,974	1990-91
Fewest Points Allowed-Game	34	11-25-89 at UCI
Fewest Points Scored-Game	31	11-28-85 vs. CP Pomona
Fewest Points Allowed-Season	1,506	1983-84
Most Made Field Goals-Season	836	1980-81
Most Made Free Throws-Season	408	1990-91
Most Rebounds-Season	1,287	1980-81
Most Assists-Season	464	1990-91
Best Field Goal PctSeason	447	1985-86
Best Free Throw PctSeason	721	1985-86
Most Blocks-Game	13	2-3-90 vs. Gonzaga
Most Blocks-Season	171	1989-90

ALL-TIME RECORDS VS. OPPONENTS

Opponent	W	L	Pct.	Stk.	Opponent	W	L	Pct.	Stk.	Opponent	W	L	Pct.	Stk.
Alabama-Birmingham	0	1	.000	Li	Iowa State	0	1	.000	L1	San Jose State	1	2	.333	W1
Alaska Anchorage	0	1	.000	LI	Lehigh	0	0	.000	****	Santa Clara	10	17	.370	L2
Arizona	2	7	.222	L3	Long Beach State	1	1	.500	W1	Seattle Pacific	1	0	1.000	W1
Arizona State	1	4	.200	LI	Louisiana Tech	0	3	.000	L3	Southern Methodist	0	1	.000	LI
Biola	1	6	.082	WI	Loyola Marymount	20	8	.714	L2	Southern Nazarene	- 1	0	1.000	WI
Boise State	1	0	1.000	W1	Maine	1	0	1.000	W 1	Southwest Texas St.	0	1	.000	LI
Bucknell	1	0	1.000	Wı	Mankato State	0	- 1	.000	LI	St. Ambrose	1	0	1.000	WI
Cal Poly Pomona	2	9	.182	W 1	Monmouth	1	0	1.000	WI	St. Cloud State	0	1	.000	LI
Cal Poly SLO	5	4	.556	W 4	Murray State	0	1	.000	LI	St. Mary's (Ca)	6	16	.273	L5
Cal State Fullerton	4	5	.444	W3	Nebraska	0	1	.000	LI	Stanford	0	3	.000	L3
Cal State L.A.	4	3	.571	WI	Nevada	.4	2	.667	W 1	Tennessee-Chattanooga	0	1	.000	LI
Cal State Northridge	7	3	.700	W 6	New Mexico	2	0	1.000	W2	Texas El Paso	2	1	.667	W1
Chapman	3	3	.500	WI	New Mexico State	0	2	.000	L2	Texas Tech	0	2	.000	L2
Colorado	0	3	.000	L3	Northern Arizona	5	1	.833	W 2	Toledo	0	0	.000	
Colorado State	2	0	1.000	W 2	Northern Illinois	0	1	.000	LI	UC Irvine	8	9	.471	LI
Columbia	1	0	1.000	WI	Northwestern	0	1	.000	LI	UCLA	0	6	.000	L6
Concordia (MN)	1	0	1.000	WI	Oklahoma	0	2	.000	L2	UC San Diego	7	0	1.000	W7
Denver	0	0	.000		Oregon	0	1	.000	L1	UC Santa Barbara	7	10	.411	L2
DePaul	0	1	.000	Ll	Oregon State	2	3	.400	WI	UNC Greensboro	1	0	1.000	WI
Drake	0	1	.000	LI	Pacific	0	1	.000	L1	UNLV	0	7	.000	L7
Duke	0	1	.000	LI	Pacific Christian	1	0	1.000	W1	U.S.I.U.	8	10	.444	L2
Eastern Washington	2	0	1.000	W2	Pennsylvania	0	1	.000	LI	Utah	0	2	.000	L2
Fairfield	0	0	.000		Pepperdine	15	16	.484	L3	Utah State	1	1	.500	WI
Fordham	1	1	.500	LI	Pittsburgh	1	0	1.000	W1	Vermont	0	1	.000	LI
Fresno Pacific	2	0	1.000	W2	Point Loma Nazarene	3	0	1.000	W 3	Washington State	0	2	.000	L2
Fresno State	0	3	.000	L3	Portland	10	15	.400	L5	Weber State	2	1	.667	W2
Gonzaga	11	10	.524	WI	Portland State	2	1	.667	W2	Western Illinois	0	1	.000	LI
Hamline (MN)	1	0	1.000	W 1	Providence	0	1	.000	L1	Wisconsin	0	1	.000	LI
Hawaii	0	4	.000	L4	Puget Sound	0	1	.000	LI	Wisconsin-Green Bay	1	0	1.000	WI
Holy Cross	0	1	.000	LI	Rice	1	0	1.000	W1	Wyoming	4	1	.800	W4
Idaho	1	0	1.000	WI	Sacramento State	2	0	1.000	W 2					
Idaho State	1	0	1.000	WI	San Diego State	1	19	.050	L7	Bold = Scheduled to play	in I	997-9	98	
Illinois	0	1	.000	LI	San Francisco	10	14	.417	L7	Italics = Played in 1996				
4 (4.5)			0.00		Committee of the Commit	100								

San Francisco State

All-WCC, First Team

Jill Shaver '93-94 '92-93, '90-91, '89-90 Chris Enger Lynda Jones '91-92 Christi English '90-91 Candida Echeverria '89-90, '88-89 Jane Gilpin '87-88 Julia Evans '86-87, '85-86 Debbie Theroux '85-86

All-WCC, Honorable Mention

Nailah Thompson '96-97, '95-96 Michele Brovelli '95-96, '94-95 Laura King '94-95 Lorraine Watson '94-95 Jill Shaver '92-93, '91-92 Angie Straub '92-93 '91-92, '90-91 Lynda Jones Rochelle Lightner '88-89 Kelli Behrens '85-86

WCC Postseason All-Tournament Team

Jill Shaver, MVP '93 Vicki de Jesús '93 Chris Enger '93

WCC All-Freshman Team

Nailah Thompson '94-95 Lorraine Watson '93-94 Chris Enger* '89-90 Candida Echeverria '86-87 * WCC Freshman of the Year

'89-90

'88-89

'87-88

'86-87

'85-86

Candida Echeverria

Candida Echeverria

Jane Gilpin

Jane Gilpin Debbie Theroux

TORERO HONOR ROLL

WCC Coach of the Year

Kathy Marpe '92-93

U.S. Olympic Festival

Chris Enger, West Team '90 Kathy Marpe, Asst. Coach '90

WCC All-Academic Team

Heidi Ambrose '96-97, '95-96

Jill Shaver '93-94, '92-93

Chris Enger '92-93, '91-92, '90-91

Lynda Jones '91-92, '90-91

Debbie Gollnick '91-92, '90-91

Angie Straub '90-91

WCC Female Scholar-Athlete of the Year

Paula Mascari '89-90

GTE Academic All-America 2nd Team

Heidi Ambrose '96-97



'97 Grad Heidi Ambrose was Class Valedictorian and selected to GTE Academic All America Team.

WCC Scholar-Athlete

Amanda Bishop 97 97 Andrea Burns 97 Susie Erpelding Kari Ambrose 96 & 97 95 & 96 & 97 Nailah Thompson '94 & 95 & 96 & 97 Heidi Ambrose Malia Andagan '96 & 94 Michele Brovelli 94 & 95 & 96 Laura King 93 & 94 & 95 & 96 Nya Jensen 93 & 94 & 95 Jill Shaver 91 & 92 & 93 & 94 Melisa Sortino '92 & 93 & 94 Lorraine Watson 94 Charlene Bippes 93 90 & 91 & 92 & 93 Chris Enger

Julia Doria 92 Debbie Gollnick 90 & 91 & 92

Angle Straub 90 & 91 & 92
Paula Mascari 88 & 89 & 90
Cathy Perkins 90

Candida Echeverria '87 & 88 & 89
Kelli Behrens '87
Jane Gilpin '87
Karen Skemp '87

USD TEAM AWARDS

Year	MVP	Hustle Award	Coaches' Award	Best Defense	Most Improved
96-97	Malia Andagan	Susie Erpelding	Malia Andagan	Susie Erpelding	Pat Sencion
95-96	Michele Brovelli	Kari Ambrose	Malia Andagan	Laura King	N. Thompson, M. Andagan
'94-95	M. Brovelli, S. Eiermann	Laura King	Renee Richardson	Vicki de Jesus	Lorice Watson
'93-94	Jill Shaver	Laura King	Michele Brovelli	Vicki de Jesus	Nya Jensen
'92-93	Chris Enger	Angie Straub		Melisa Sortino	Vicki de Jesus
91-92	Lynda Jones				Vicki de Jesus
90-91	Christi English				

USD Alumni - Where Are They Now?

Melissa Sortino-Abram, 1990-94

Teaches elementary school in Tigard, OR... Head Coach at St. Mary's HS.

Heidi Ambrose, 1993-97

First Student Athlete Valedictorian at USD... Now attending medical school at the U. of Washington.

Malia Andagan, 1993-97

Finishing her degree at USD... Assisting with marketing and promotions department... Sings National Anthem at events.

June Andrews, Manager, 1988-92

Teaching and coaching at Madison High, her alma mater.

Lyn Anatasio, Assistant Coach, 1987-89 FBI agent in Phoenix, AZ.

Jill Bradley-Applegate

Flight Attendent for American Airlines.

Kelli Behrens, 1985-87

Played one year professionally in Europe and one year in New Zealand... Now a sales representative for M&M Mars... Married and has one daughter.

Melinda Blade, USD's First Head Coach

Serves as Athletic Director at Our Lady of Peace.

Paula Mascari-Bott, 1986-90

Sportswriter at the San Diego Union-Tribune... Expecting a child in October.

Michele Brovelli, 1992-96

Head Basketball Coach at Drake HS and substitute teaching in the Bay Area.

Bambi Brunning-Greene, 1982-85

Recently moved back to San Diego and is teaching in the Poway School District.

Jeanne Burns, 1983-84

Works in the home health care field.

Christine Burke, 1983-87

Accountant for a large pension plan group. Received her Master's degree this past Spring.

Meg Estey-Capps, 1986-88


Coaches junior varsity girls basketball at Pendleton High in Oregon... Community Relations Director.

Madeline Herill-Cobb, 1979-81

Director of school-age child care program in Carmel Valley, CA.

Erin Characklis, 1988-89

Is working with a World Cup horseback riding champion in Hambarg, Germany.



'93 grad Chris Enger

Alumni...Help Us Stay in Touch!

The USD Women's Basketball program is proud of its heritage and the accomplishments of all its former players. If you or a classmate have been excluded from this list, please write and tell us where you are and what you are currently doing.

Letters should be addressed to: USD Women's Basketball Office 5998 Alcalá Park San Diego, CA 92110-2492

Jean Corley, 1979-81

Attends to her three children at her home in Staten Island, NY

Kelly Schroeder-Dakin, 1983-87

Married with three small children, residing in Paso Robles, CA.

Julie Doria, 1988-92

Teaches bilingual classes at Ramona Olive Pierce School... Also coaches an eighth grade girls team.

Vicki de Jesus, 1991-95

Assistant Coach at Rancho Bernardo High School. Graduate student at USD.

Chris Enger, 1989-93

Playing professionally in England.

Candida Echeverria, 1986-90

Selling real estate in the Chino, CA area.

Christi English, 1986-90

Associate contract administrator for Morrison-Knudsen Engineering.

Cindy Fischer, Assistant Coach, 1981-87

Client Manager at TSS in Phoenix, AZ... Just purchased her first house.

Debbie Gollnick, 1988-92

Assistant Coach for women's basketball team at Southern Illinois University.

Mary Godfrey, 1983-84

Works for Federal Express.

Sue Hampton, 1982-85

Teaching and coaching at Hinkley High School in Minnesota.

Mollie Hunter, 1987-91

Marketing and Promotions Director for WNBA team, L.A. Sparks.

Nya Jensen, 1991-95

Returned to Denmark and is working on her graduate degree in business... Soon to be married.

Laura King, 1992-96

Working for Back Roads Group Travel in marketing and accounting.

Julie Lemery, 1988-90, 1991-92


Recruiting manager for Accounting Quest. Ran in the Boston marathon last year.

Chayo Moreno, 1982-83; Ast Coach, 1983-84

Marketing sales representative for a community health group.

Lori Morris, 1980-84

Athletic Director and Coach at Montgomery High School.



'96 grad Michele Brovelli

USDAlumni - Where Are They Now?

Jim Mottershaw, Asst. Coach, 1985-88 Basketball Coach at El Capitan High.

Julie Evans-Mottershaw, 1985-87

Mother and coaches with Jim at El Capitan.

Martha Nelson, 1979-83 Coordinator for the A.R.C. Society in Moline, IL.

Cathy O'Brien, 1983-87
Keeps busy attending to her three small children.
Teaches at preschool in San Marcos.

Cathy Perkins, 1986-90
Project Manager with Safeco Insurance.

Sheila Peyrebrune, 1995-97 Attending USD Law School.

Kim Reynolds, 1987-88

Customer Service Associate for Pacific Corporation... Has five children.

Karen Skemp, 1984-88 Coached in South Dakota but is currently receiving her PHD at the Univ. of Minnesota.

Mary Stanbra, 1981-85 Athletic trainer at Michigan State University Student Health Center.

Lynda Jones-Tealer, 1988-92 Senior Women's Administrator at conference school, Santa Clara University.

Debbie Theroux, 1983-86; Asst Coach, 1988-91 Environmental Planner for Department of Defense.

Laura Thomas
Works for San Diego County Probation Dept.

Brittany Volk, 1991-95 Works for Coldwell Banker in Bay Area.


Peggy Weaver, 1982-86
Works in management for R.P.S. Roadway Package
Systems.

Debbie Weinreis, 1981-82
Officiating collegiate and high school basketball.

A special thank you to Genevieve Marpe for her efforts in compiling the USD alumni listing.

ALL TIME USD BASKETBALL ROSTER

LaKia Alexander	'96-Pres.
Heidi Ambrose	'93-97
Kari Ambrose	'94-Pres.
Malia Andagan	'93-97
Mary Beth Basile	'96
Link Bauman	'81
Kelli Behrens	'85-87
Charlene Bippes	'92
Amanda Bishop	'96-Pres.
Jill Bradley	'82-84
Charisse Bremond	'82-84
Michele Brovelli	'92-96
Bambi Bruning	'82-85
Christine Burke	'83-87
Andrea Burns	'96-Pres.
Jeanne Burns	'83
Sharon Butler	'79
Erin Characklis	'88
Rachael Chism	'88-90
Angie Cooper	'92
Jean Corley	'79-81
Cathy Cunningham	'88
Jean Dangler	'79
Vicki De Jesus	'91-95
Maggie Dixon	'95-Pres.
Julie Doria	'88-92
Michelle Dykstra	'82-84
Candida Echeverria	'86-90
Serena Eiermann	91-95
Chris Enger	'89-93
Christi English	'86-91
Susie Erpelding	'95-Pres.
Meg Estey	'86-88
Julie Evans	'85-87
Annette Everett	'80-82
Jane Gilpin	'85-88
Emily Gleason	'89
Debbie Gollnick	'88-92
	'83-85
Mary Goofrey Jessica Gray	'96-Pres.
5	'79-82
Michele Greir	
Lynn Hajoukovich	'82-86
Sue Hampton	'82-85
Valerie Hardie	'79-81



'97 grad Malia Andagan

Kiela Harper	'81
Madeleine Herrill	'79-81
Amy Hillenbrand	'84
Therese Hollcraft	'83
Molly Hunter	'87-91
Sara Jane	'80-82
Nya Jensen	'92-95
Lynda Jones	'88-92
Geri Kale	'79
Michele Keel	'79
Laura King	'92-96
Karen Kristovich	'80
Julie Lemery	'88-92
Rochelle Lightner	'87-90
Jamie Lucia	'97
Paula Mascari	'86-90
Michelle McDonald	'80
Katie McGlennen	95-97
Lisa McNamee	'81
Barbara Minear	'79-82
Chayo Moreno	'82
Lori Morris	'80-84
Michol Murray	'94-97
Martha Nelson	'79-83
Cathy O'Brien	'83-87
Libby O'Connor	'79
Cathy Perkins	'86-90
Jennifer Perles	'79-82
Sheila Peyrebrune	'95-97
Chato Platero	'90-92
Jessica Porter	'93
Maribeth Reuss	'84
Kim Reynolds	'87
Renee Richardson	'93-95
Renee Richardson Kim Rubenstein	'93-95 '91
Renee Richardson Kim Rubenstein Kelly Schroeder	'93-95 '91 '83-87
Renee Richardson Kim Rubenstein Kelly Schroeder Tammy Schroeder	'93-95 '91 '83-87 '95-97
Renee Richardson Kim Rubenstein Kelly Schroeder Tammy Schroeder Pat Sencion	'93-95 '91 '83-87 '95-97 ' 93-Pres.
Renee Richardson Kim Rubenstein Kelly Schroeder Tammy Schroeder Pat Sencion Jill Shaver	'93-95 '91 '83-87 '95-97 ' 93-Pres. '90-94
Renee Richardson Kim Rubenstein Kelly Schroeder Tammy Schroeder Pat Sencion Jill Shaver Megan Shaw	'93-95 '91 '83-87 '95-97 ' 93-Pres. '90-94
Renee Richardson Kim Rubenstein Kelly Schroeder Tammy Schroeder Pat Sencion Jill Shaver Megan Shaw Debbie Sinopoli	'93-95 '91 '83-87 '95-97 ' 93-Pres. '90-94 '88 '85-88
Renee Richardson Kim Rubenstein Kelly Schroeder Tammy Schroeder Pat Sencion Jill Shaver Megan Shaw Debbie Sinopoli Karen Skemp	'93-95 '91 '83-87 '95-97 '93-Pres. '90-94 '88 '85-88 '84-88
Renee Richardson Kim Rubenstein Kelly Schroeder Tammy Schroeder Pat Sencion Jill Shaver Megan Shaw Debbie Sinopoli Karen Skemp Sherrie Smith	'93-95 '91 '83-87 '95-97 ' 93-Pres. '90-94 '88 '85-88 '84-88
Renee Richardson Kim Rubenstein Kelly Schroeder Tammy Schroeder Pat Sencion Jill Shaver Megan Shaw Debbie Sinopoli Karen Skemp Sherrie Smith Melisa Sortino	'93-95 '91 '83-87 '95-97 ' 93-Pres. '90-94 '88 '85-88 '84-88 '91 '90-94
Renee Richardson Kim Rubenstein Kelly Schroeder Tammy Schroeder Pat Sencion Jill Shaver Megan Shaw Debbie Sinopoli Karen Skemp Sherrie Smith Melisa Sortino Mary Stanbra	'93-95 '91 '83-87 '95-97 ' 93-Pres. '90-94 '88 '85-88 '84-88 '91 '90-94 '81-85
Renee Richardson Kim Rubenstein Kelly Schroeder Tammy Schroeder Pat Sencion Jill Shaver Megan Shaw Debbie Sinopoli Karen Skemp Sherrie Smith Melisa Sortino Mary Stanbra Angie Straub	'93-95 '91 '83-87 '95-97 ' 93-Pres. '90-94 '88 '85-88 '84-88 '91 '90-94 '81-85 '89-93
Renee Richardson Kim Rubenstein Kelly Schroeder Tammy Schroeder Pat Sencion Jill Shaver Megan Shaw Debbie Sinopoli Karen Skemp Sherrie Smith Melisa Sortino Mary Stanbra Angie Straub Debbie Theroux	'93-95 '91 '83-87 '95-97 '93-Pres. '90-94 '88 '85-88 '84-88 '91 '90-94 '81-85 '89-93 '83-86
Renee Richardson Kim Rubenstein Kelly Schroeder Tammy Schroeder Pat Sencion Jill Shaver Megan Shaw Debbie Sinopoli Karen Skemp Sherrie Smith Melisa Sortino Mary Stanbra Angie Straub Debbie Theroux Laura Thomas	'93-95 '91 '83-87 '95-97 '93-Pres. '90-94 '88 '85-88 '84-88 '91 '90-94 '81-85 '89-93 '83-86 '80-83
Renee Richardson Kim Rubenstein Kelly Schroeder Tammy Schroeder Pat Sencion Jill Shaver Megan Shaw Debbie Sinopoli Karen Skemp Sherrie Smith Melisa Sortino Mary Stanbra Angie Straub Debbie Theroux Laura Thomas Nailah Thompson	'93-95 '91 '83-87 '95-97 '93-Pres. '90-94 '88 '85-88 '84-88 '91 '90-94 '81-85 '89-93 '83-86 '80-83 '94-Pres.
Renee Richardson Kim Rubenstein Kelly Schroeder Tammy Schroeder Pat Sencion Jill Shaver Megan Shaw Debbie Sinopoli Karen Skemp Sherrie Smith Melisa Sortino Mary Stanbra Angie Straub Debbie Theroux Laura Thomas Nailah Thompson Delia Toothman	'93-95 '91 '83-87 '95-97 '93-Pres. '90-94 '88 '85-88 '84-88 '91 '90-94 '81-85 '89-93 '83-86 '80-83 '94-Pres.
Renee Richardson Kim Rubenstein Kelly Schroeder Tammy Schroeder Pat Sencion Jill Shaver Megan Shaw Debbie Sinopoli Karen Skemp Sherrie Smith Melisa Sortino Mary Stanbra Angie Straub Debbie Theroux Laura Thomas Nailah Thompson Delia Toothman Katie Trungale	'93-95 '91 '83-87 '95-97 '93-Pres. '90-94 '88 '85-88 '84-88 '91 '90-94 '81-85 '89-93 '83-86 '80-83 '94-Pres. '95
Renee Richardson Kim Rubenstein Kelly Schroeder Tammy Schroeder Pat Sencion Jill Shaver Megan Shaw Debbie Sinopoli Karen Skemp Sherrie Smith Melisa Sortino Mary Stanbra Angie Straub Debbie Theroux Laura Thomas Nailah Thompson Delia Toothman Katie Trungale Justine Tuhakaraina	'93-95 '91 '83-87 '95-97 '93-Pres. '90-94 '88 '85-88 '84-88 '91 '90-94 '81-85 '89-93 '83-86 '80-83 '94-Pres. '95 '96-Pres. '94-Pres.
Renee Richardson Kim Rubenstein Kelly Schroeder Tammy Schroeder Pat Sencion Jill Shaver Megan Shaw Debbie Sinopoli Karen Skemp Sherrie Smith Melisa Sortino Mary Stanbra Angie Straub Debbie Theroux Laura Thomas Nailah Thompson Delia Toothman Katie Trungale Justine Tuhakaraina Jennifer Tuiolosega	'93-95 '91 '83-87 '95-97 '93-Pres. '90-94 '88 '85-88 '84-88 '91 '90-94 '81-85 '89-93 '83-86 '80-83 '94-Pres. '95 '96-Pres. '94-Pres.
Renee Richardson Kim Rubenstein Kelly Schroeder Tammy Schroeder Pat Sencion Jill Shaver Megan Shaw Debbie Sinopoli Karen Skemp Sherrie Smith Melisa Sortino Mary Stanbra Angie Straub Debbie Theroux Laura Thomas Nailah Thompson Delia Toothman Katie Trungale Justine Tuhakaraina Jennifer Tuiolosega Tina Vierra	'93-95 '91 '83-87 '95-97 '93-Pres. '90-94 '88 '85-88 '84-88 '91 '90-94 '81-85 '89-93 '83-86 '80-83 '94-Pres. '95 '96-Pres. '94-Pres.
Renee Richardson Kim Rubenstein Kelly Schroeder Tammy Schroeder Pat Sencion Jill Shaver Megan Shaw Debbie Sinopoli Karen Skemp Sherrie Smith Melisa Sortino Mary Stanbra Angie Straub Debbie Theroux Laura Thomas Nailah Thompson Delia Toothman Katie Trungale Justine Tuhakaraina Jennifer Tuiolosega Tina Vierra Brittany Volk	'93-95 '91 '83-87 '95-97 '93-Pres. '90-94 '88 '85-88 '84-88 '91 '90-94 '81-85 '89-93 '83-86 '80-83 '94-Pres. '95 '96-Pres. '97 '85
Renee Richardson Kim Rubenstein Kelly Schroeder Tammy Schroeder Pat Sencion Jill Shaver Megan Shaw Debbie Sinopoli Karen Skemp Sherrie Smith Melisa Sortino Mary Stanbra Angie Straub Debbie Theroux Laura Thomas Nailah Thompson Delia Toothman Katie Trungale Justine Tuhakaraina Jennifer Tuiolosega Tina Vierra Brittany Volk Lorice Watson	'93-95 '91 '83-87 '95-97 '93-Pres. '90-94 '88 '85-88 '84-88 '91 '90-94 '81-85 '89-93 '83-86 '80-83 '94-Pres. '95 '96-Pres. '97 '85 '91-93 '93-95
Renee Richardson Kim Rubenstein Kelly Schroeder Tammy Schroeder Pat Sencion Jill Shaver Megan Shaw Debbie Sinopoli Karen Skemp Sherrie Smith Melisa Sortino Mary Stanbra Angie Straub Debbie Theroux Laura Thomas Nailah Thompson Delia Toothman Katie Trungale Justine Tuhakaraina Jennifer Tuiolosega Tina Vierra Brittany Volk Lorice Watson Lorraine Watson	'93-95 '91 '83-87 '95-97 '93-Pres. '90-94 '88 '85-88 '84-88 '91 '90-94 '81-85 '89-93 '83-86 '80-83 '94-Pres. '95 '96-Pres. '97 '85 '91-93 '93-95 '93-95
Renee Richardson Kim Rubenstein Kelly Schroeder Tammy Schroeder Pat Sencion Jill Shaver Megan Shaw Debbie Sinopoli Karen Skemp Sherrie Smith Melisa Sortino Mary Stanbra Angie Straub Debbie Theroux Laura Thomas Nailah Thompson Delia Toothman Katie Trungale Justine Tuhakaraina Jennifer Tuiolosega Tina Vierra Brittany Volk Lorice Watson Lorraine Watson Peggy Weaver	'93-95 '91 '83-87 '95-97 '93-Pres. '90-94 '88 '85-88 '84-88 '91 '90-94 '81-85 '89-93 '83-86 '80-83 '94-Pres. '95 '96-Pres. '97 '85 '91-93 '93-95 '93-95 '82-86
Renee Richardson Kim Rubenstein Kelly Schroeder Tammy Schroeder Pat Sencion Jill Shaver Megan Shaw Debbie Sinopoli Karen Skemp Sherrie Smith Melisa Sortino Mary Stanbra Angie Straub Debbie Theroux Laura Thomas Nailah Thompson Delia Toothman Katie Trungale Justine Tuhakaraina Jennifer Tuiolosega Tina Vierra Brittany Volk Lorice Watson Lorraine Watson Peggy Weaver Debbie Weinreis	'93-95 '91 '83-87 '95-97 '93-Pres. '90-94 '88 '85-88 '84-88 '91 '90-94 '81-85 '89-93 '83-86 '80-83 '94-Pres. '95 '96-Pres. '97 '85 '91-93 '93-95 '93-95 '82-86 '81
Renee Richardson Kim Rubenstein Kelly Schroeder Tammy Schroeder Pat Sencion Jill Shaver Megan Shaw Debbie Sinopoli Karen Skemp Sherrie Smith Melisa Sortino Mary Stanbra Angie Straub Debbie Theroux Laura Thomas Nailah Thompson Delia Toothman Katie Trungale Justine Tuhakaraina Jennifer Tuiolosega Tina Vierra Brittany Volk Lorice Watson Lorraine Watson Peggy Weaver	'93-95 '91 '83-87 '95-97 '93-Pres. '90-94 '88 '85-88 '84-88 '91 '90-94 '81-85 '89-93 '83-86 '80-83 '94-Pres. '95 '96-Pres. '97 '85 '91-93 '93-95 '93-95 '82-86

Note: First year indicated is year entered USD.

The University of San Diego



Setting

The University of San Diego is an independent Catholic institution of higher education. Founded in 1949, USD is located on 180 acres overlooking Mission Bay, San Diego Harbor and the Pacific Ocean. The campus is named Alcalá Park and is located just 10 minutes from downtown San Diego and the world famous San Diego Zoo. Historic Old Town is just minutes away as well.

The city of San Diego along with this campus traces their origins to fifteenth century Spain. The campus was named after a Spanish village near Madrid - Alcala de Henares. Founded by the Greeks as Complutum, the village was later renamed Al Kala (the Castle) by the Moslems. Christians recaptured the village centuries later and founded a university, the University of Alcala, whose buildings became the inspiration for USD's style. Both institutions are located on a hill overlooking a river valley.

The Campus

The USD campus is regarded as one of the most architecturally unique institutions in the country, featuring 18 major buildings designed in an ornamental 16th century Spanish Renaissance style. The physical beauty of the campus reaches beyond the

"eye of the beholder." Reverend Mother Rosalie Hill, one of the institutions founders, believed in the enhancement of learning through beauty and harmony. Hence for the University, beauty is a transcendental quality imparted to students as part of their education to truth and goodness: a simple but profound educational philosophy.

Since 1984, USD has completed nine major construction and expansion projects. A landscaped fountain plaza was finished in the fall of 1995, connecting the entrances of the Immaculata and Hughes Administration Center. In 1992, the university completed the 45,000 square foot Loma Hall, which includes an expanded bookstore, a larger mail center, classrooms and labratories. In 1990, the renovated Katherine M. and George M. Pardee Jr. Legal Research Center opened, a facility that offers the latest in information technology.

Academics

USD enrolls more than 6,600 students who have a choice of more than 50 undergraduate and graduate degree programs. The university's academic units include the College of Arts and Sciences, and the Schools of Business Administration, Education, Law and Nursing. Class size generally averages between 18-25 students with the student to teacher ratio being 18:1. Over 97 percent of USD's full-time faculty hold doctorates.

In the annual ratings of the country's colleges and universities, published by U.S. News & World Report, USD moved from the regional to national category in 1994. The university is ranked among the top 100 schools in the nation.

Student Life

Student activities include cultural events, dances, boat cruises, beach parties, BBQ's, concerts, comedy nights, symposia and much more. Students participate in a wide range of volunteer projects such as adult literacy tutoring, senior citizen outreach, and house building

DID YOU KNOW

• The University of San Diego was selected by the John Templeton Foundation for its 1997-98 Honor Roll of Character-Building Colleges. The honor roll recognizes 135 four year accredited undergraduate institutions that emphasize character building an integral part of the college experience. Foundation officials made special mention of USD's "Ethics Across the Curriculum," a campus-wide initiative funded with a twoyear, \$138,000 grant from the E.L. Wiegand Foundation. USD is one of eight California colleges and universities named to the honor roll.

in Tijuana. The intramural program is also an integral part of student life on campus with over two-thirds of the USD community partaking in intramu-

ral sports.

Athletics

The University of San Diego is a member of the West Coast Conference for nearly all sports and competes in 16 intercollegiate sports on the NCAA Division I level. The football team just completed its fifth season in the Pioneer Football League. Women's sports include: basketball, crew, cross country, soccer, softball, swimming, tennis and volleyball. Men's sports include: baseball, basketball, crew, cross country, golf, football, soccer and tennis. Since 1990 USD teams have won four conference championships; made 15 post-season appearances; had 12 Conference Coaches of the Year; 10 Conference Players of the Year, 10 Conference Freshman of the Year, three WCC Scholar Athletes of the Year and 17 NCAA All-Americans. This past year, Heidi Ambrose, a member of the women's basketball team, was selected the school's Valadictorian after achieving a perfect 4.0 g.p.a. in BioChemistry throughout her four years. She currently is attending medical school in Washington.



The University Leadership



Dr. Alice B. Hayes President

A Message From President Hayes...

"As the president of the University of San Diego, this is my third Torero season. I am proud of the USD basketball team and pleased that the university supports the program in every way possible, including emphasis on scholarship assistance, academic excellence, and promotion of intercollegiate athletics.

Our student-athletes are winners on and off the court. They demonstrate the values that characterize a USD education - commitment, integrity, teamwork, discipline and respect for the dignity of all human beings. These are qualities that will help them throughout their lives.

I am looking forward to the coming season and hope that you will join me in supporting our team. It's an exciting schedule and promises to be a great year."



Thomas Burke Vice President - Student Affairs



Francis M. Lazarus Vice President - Provost



John McNamara Vice President - University Relations

JENNY CRAIG PAVILION


Sid and Jenny Craig are giving \$10 million to the University of San Diego, with \$7 million directed toward construction of the Jenny Craig Pavilion, a multi-use sports and activities facility that will be the home of USD's Toreros sports teams.

gymnasium, administrative and coaching offices, classrooms, weight training and athletic training facilities, showers and locker rooms, concession stands, a VIP reception room and an entry plaza that will take advantage of the view across campus to the ocean. The USD Athletic Hall of Fame will also be housed in the facility.

"The Jenny Craig Pavilion is vital to the quality of life on campus," says Tom Iannacone, Director of Athletics. "It will have a positive and historical impact on many generations of students. It will also

allow us to pursue championship venues for men's and women's basketball and women's volleyball."

Other benefits the administration and coaches anticipate are the opportunity to attract television coverage of games, and to host West Coast Conference tournaments, USD tournaments, and special games such as the Torero Tip Off, held the last few years at the San Diego Sports Arena.



Artist's rendering of the Jenny Craig Pavilion

Tom Iannacone - Director of Athletics



Tom Iannacone is in his tenth year as Director of Athletics at the University of San Diego. He was named Director of Athletics on September 1, 1988 after holding the same position the previous four years at St. Francis College of Pennsylvania.

At USD, Iannacone directs an Athletic Department that includes 16 NCAA Division I intercollegiate varsity teams, eight men's and eight women's, plus intramurals and recreation.

In the last nine years behind his direction and leadership, Torero Athletics has enjoyed successes both on and off the playing field. His accomplishments at USD include an internal reorganization of the athletic department, plus improvements in the major areas of personnel, scholarship assistance, facilities, promotions and marketing, fund raising, drug education, academic support, and a university approved plan for scholarship support and sports sponsorship. In addition, he was instrumental in USD gaining membership to the Pioneer Football League, which began play in 1993. He is a member of the I-AA Athletic Directors Association Executive Committee; and is past Chairman of the West Coast Conference Athletics Directors Committee.

During Iannacone's tenure, facilities at the USD Sports Center, along with all athletic fields, have seen vast improvements. Improvements at the Sports Center include complete renovations of both the north and south wings that added offices for administrators and coaches; addi-

tional locker rooms for women's basketball, volleyball and women's soccer; an athletic department conference room; and an academic support room. Torero Stadium, where football and men's and women's soccer compete, was widened to accommodate soccer, and added a state-of-the-art lighting system and scoreboard. The Softball Complex has benefitted with a scoreboard, new dugouts and batting cages. Additionally, The Canyon Field received lighting for intercollegiate practices and intramural use. This fall the university will kickoff its Capital Campaign for the Jenny Craig Pavilion, a new 5,000 seat multi-purpose facility that will be home for USD basketball and volleyball, and benefit the entire university community.

On the playing fields, USD has sent nineteen teams to NCAA Tournaments since Iannacone's arrival in the Fall of 1988. Additionally, the school has captured five conference championships; nineteen NCAA All-Americans; fifteen CoSIDA/GTE Academic All-Americans; eleven conference Coaches of the Year; ten conference Players of the Year; and three West Coast Conference Scholar-Athletes of the Year. Since '88 the university has been the host site for NCAA Tournament events for women's volleyball, men's soccer and women's tennis.

Prior to USD, Iannacone built an impressive list of credentials at St. Francis College as Director of Athletics between 1984-87. His major contributions included the expansion of sports offerings and scholarships for both men and women, improved budgets, renovation of athletic facilities, the hiring of additional staff, and the establishment of a master plan for the future and continual development of athletics. He served on several committees, most notably the Eastern Collegiate Athletic Conference (ECAC) Infractions committee and the Northeast Conference committee on conference development.

He served as assistant Director of Athletics at Fordham University between 1977-84. Along with his administrative duties, he was assistant football coach for the Rams. Between 1975-78, he acted as offensive coordinator and backfield coach as Fordham captured 19 victories in their final 24 games during this span. The '77 squad was and remains the highest scoring team in Fordham history, averaging 34 points per game. In 1983 he was presented the prestigious Jack Coffey Award by the Alumni Association for his outstanding contributions to Fordham athletics. He also served on various Metro Atlantic Athletic Conference committees.

Prior to Fordham, Iannacone taught physical education and coached track and field, and football in Connecticut Public School Districts from 1964-76. He made his collegiate football coaching debut as an offensive backfield coach at Western Connecticut State University in 1974. A 1964 graduate of the University of Connecticut, Iannacone received his master of science degree in physical education from Southern Connecticut State University in 1973.

Tom and his wife, Cynthia, have three children: Tom Jr., Jennifer and Eric. All three are graduates of the University of San Diego.



Athletic Department Staff



Dan Yourg
Associate Director of Athletics

Associate Director of Athletics Dan Yourg has been a member of the USD Athletics Department since the fall of 1985.

Yourg oversees football, baseball, men's basketball, golf, men's soccer, and men's and women's tennis. Yourg serves as the NCAA

compliance coordinator for the entire USD athletic program. In addition, he is the department liaison to the University's Financial Aid Office.

Yourg received his Bachelor's (Sociology, 1980) and Master's (Social Work, 1986) degrees from the University of Wisconsin, where he was a nose guard on the Badgers' football team.

Dan and his wife Virginia, a USD alumnus, are the parents of two sons, John and Thomas.



Brian Fogarty
Associate Director of Athletics for
Athletic Development

Brian Fogarty is in his second year as USD's Associate Director of Athletics for Athletic Development. He took over this post after spending thirteen years as USD's head football coach. He directed USD's football program to eleven seasons of .500 or better records and

guided their move from the NCAA Division III ranks to the NCAA I-AA level in 1993.

His primary responsibilities are with fund raising, and marketing and promotions for the athletic department.

Brian and his wife Vicki, who reside in the Scripps Ranch area of San Diego, have four children: Bridget (a senior at USD), Joe, Colleen and Megan.



Wendy Guthrie
Assistant Athletics Director /
Senior Woman Administrator

Wendy Guthrie is in her second year with the university as the Assistant Athletics Director and first as Senior Woman Administrator.

Guthrie is a 1991 graduate of Whittier College (B.A. in Business Administration) where she was a member of the cross country team.

Upon graduation she worked as an admissions counselor and Assistant Director of Admissions at Whittier. She earned her Master's in Physical Education with a concentration in Athletic Administration at Springfield College in Massachusetts while working a fellowship for two years. After Springfield, she held the position of Assistant Director of Athletics at St. Francis College in Pennsylvania for one year. She also has worked with the Colorado Sports Council and assisted at the 1996 Olympic Games in Atlanta.



Renee Wiebe Assistant Director of Athletics for Marketing and Promotions

Renee Wiebe has been hired for the new position of Assistant Athletic Director for Marketing and Promotions. Her previous experience in athletics was at the University of Northern Iowa where she was Marketing and Promotions Director from 1993-95. Prior to

that she was Promotions Assistant at the University of Florida in Gainesville, Florida.

Wiebe earned her Bachelor of Journalism-Broadcast Sequence from the University of Missouri-Columbia in May, 1991. She went on to earn her Masters of Education with an emphasis in Sports Administration from Wichita State University in August, 1993.



Sara Hickmann Academic Support Coordinator

Sara is in her first year as USD's Academic Support Coordinator. She earned her B.A. degree in Psychology from UCLA in 1990. She held tutor and supervisor positions for the UCLA Athletic Department and also served as a Peer Health Counselor for two years. After

earning her M.A. degree in Sport Psychology at San Diego State in 1993, she accepted a position as the Academic Counselor for the EOP program.

Her research interests are in motivation, self-esteem, and exercise. She also has published several articles in her field.



Steve Brown
Strength & Conditioning Coach

Steve is in his third year as the University of San Diego Strength and Conditioning Coach. He came to San Diego from Temple University in Philadelphia, Pennsylvania, where he was the Assistant Strength and Conditioning Coach since 1991.


A 1983 graduate of Brown University, with a degree in Biology, Steve was a two-sport letterman in football (defensive back) and track (long jumper). He earned his Master's degree in Human Kinetics in 1991 from the University of Wisconsin-Milwaukee. From 1983-90 he was an assistant football coach at Wauwatosa East High School in Wauwatosa, Wisconsin, and assisted in track in 1988. He is currently working on his Ph.D in Physical Education (focus in Exercise Physiology).

Sports Information Staff



Ted Gosen Sports Information Director

16th Year M.S. Sports Administration St. Thomas University (1981) B.S. Business Administration San Jose State (1979)



Mike Daniels Assistant Sports Information Director

3rd Year M.B.A. San Diego State (1997) B.S. Political Science/Communication UC San Diego (1993)

Sports Information Office Phone:	(619) 260-4745
Sports Information Fax:	(619) 292-0388
Press Row (USD Sports Center):	
Torero Hotline:	(619) 260-2323
Director Home Phone:	(619) 486-3284
Ted Gosen e-mail:	
Assistant Home Phone:	(619) 678-8964
Mike Daniels e-mail:	mdaniels@acusd.edu

West Coast Conference Information

Gonzaga SID:	Oliver Pierce
Sports Info. Phone:	(509) 328-4220 ext. 6373
Courtside Phone:	(509) 328-4220 ext. 4224
Loyola Marymount SID:	Dan Smith
Asst. Sports Information:	Ross Vitale
Sports Info. Phone:	(310) 338-7643
Courtside Phone:	(310) 670-8792
Pepperdine SID:	
Asst. Sports Information:	
Sports Info. Phone:	
Courtside Phone:	
Portland SID:	
Asst. Sports Information:	
Sports Info. Phone:	(503) 283-7439
Courtside Phone:	(503) 283-7527
Saint Mary's SID:	Andy McDowell
Sports Info. Phone:	(510) 631-4402
Courtside Phone:	
San Francisco SID:	
Asst. Sports Information:	
Sports Info. Phone:	
Courtside Phone:	
Santa Clara SID:	
Asst. Sports Information:	John Callan
Sports Info. Phone:	(408) 554-2114
Courtside Phone:	

Media Outlets Covering USD

KFMB-TV, Channel 8

Ted Leitner, Sports Director Hank Bauer, John Howard 7677 Engineer Road San Diego, CA 92111 (619) 495-7589 Fax: 560-0627

KGTV-TV, Channel 10

Derek Castillo, Len Ping PO Box 85347 San Diego, CA 92186 (619) 237-6314 Fax: 527-0369

KNSD-TV, Channel 39

Jim Laslavic, Sports Director Jim Stone, Scott Walker PO Box 11039 San Diego, CA 92111 (619) 467-7226 Fax: 492-9143

KUSI-TV, Channel 51

Skip Baldwin, Sports Director Curt Sandoval 4575 Viewridge San Diego, CA 92123 (619) 505-5014 Fax: 576-9317

KSDO, 1130 AM / KOGO 600 AM

Cliff Albert, News Director Bruce Binkowski, Rick Hill 5050 Murphy Canyon Road San Diego, CA 92123 (619) 560-6671 Fax: 285-4364

XTRA, 690 AM

Lee Hamilton, Sports Director 4891 Pacific Highway San Diego, CA 92110-4802 (619) 291-2912 Fax: 291-5622

SAN DIEGO UNION-TRIBUNE

Jess Kearney, Stan McNeal, Doug Williams Sports Editors Bill Center PO Box 191 San Diego, CA 92112 (619) 293-1343 Fax: 293-2443

NORTH COUNTY TIMES

Steve Schofield, Sports Editor
Gary Hyvonen, Sean O'Neill
207 East Pennsylvania Ave.
Escondido, CA 92025
(800) 200-1601 Fax: (760) 740-5045

LOS ANGELES TIMES

Bill Dwyre, Sports Editor Times Mirror Square Los Angeles, CA 90053 (800) 528-4637 Fax: (213) 237-7876

DAILY CALIFORNIAN

Bill Dickens, Sports Editor 1000 Pioneer Way El Cajon, CA 92020 (619) 442-4408 Fax: 447-6165

KFMB, 760 AM

Chuck Fritsch, News Director 7677 Engineer Road San Diego, CA 92111 (619) 495-8670 Fax: 571-4817

Credential Requests

All requests for credentials should be made at least one day in advance. Passes will be left at Will Call. Cumulative statistics and game programs will be furnished before the game. After the game, coaches and players will be available after a ten-minute cooling down period. Approximately 10 minutes after the game, a final box with stats and play-by-play will be available. Seating for media will be at floor level along courtside, the same side as both team benches. To insure a seat, please notify the SID Office at least one day in advance. A fax machine/phone are available on a first-come, first-serve basis in the SID Office. Two phone lines are available for visiting team radio at a fee. The press row phone number is (619) 278-0648. There are no player interviews on game days until the completion of the contest. Media interested in interviewing either the coaches or players, or in attending practices, please contact Mike Daniels at (619) 260-4745.

USD Women's Basketball Information Available 24 Hours a Day ...

Media members can access Torero Women's Basketball information in minutes via Fax-On-Demand available through the Sports Information Office.


- 1.) Dial (770) 399-3066 from handset of fax machine
- 2.) Enter passcode: 9378; then follow voice prompts
- 3.) Select from basketball menu: 1740 (Weekly Notes); 1741 (Stats/Results); 1742 (Most Recent Box); 1743 (Schedule/Roster).

San Diego - A Perfect Place To Live

San Diego has been labeled as "America's Finest City" and backs up that statement with a perfect climate, famous arts and attractions, beautiful sites and competitive sports teams. San Diego's location makes it an ideal destination. It is bordered on the south by Mexico, on the west by the Pacific Ocean, and on the east by the mountains and the Anza-Borrego Desert State Park - one of the largest state parks in the United States. The city ranks seventh in the country, in terms of population, and rests just ninety miles south of the Los Angeles metro area. San Diego also surrounds one of California's greatest natural harbors which has been a dominant factor in determining the city's history, economy, and development.

It is hard to argue with the perfect climate San Diego offers. Temperatures range from 48 to 65 degrees in the winter to 64 to 76 degrees in the summer months. Because of the mild climate, the seventy miles of Pacific Ocean beach, the two sparkling bays, the several uplifting mountain ranges, and the breathtaking desert can be enjoyed year round.

There is also several things to do in San Diego. One can visit the world famous San Diego Zoo, Sea World, and the San Diego Wild Animal Park. One can also explore Old Town, where California began, or browse through museums in Balboa Park that feature exhibits ranging from fine art and natural history, to aircraft and sports






memorabilia. While in town, one can also venture to several venues that offer the arts such as the La Jolla Playhouse, the Civic Theatre and Humphrey's by the Bay.

Downtown San Diego is an exciting, constantly changing showplace of department stores, specialty shops, hotels, restaurants, galleries and theatres. One whole section has been restored to turn-of-the century elegance, while several more blocks are filled with a multi-level center featuring more than one hundred fifty stores. Along the harbor, the waterfront theme village, Seaport Village, keeps growing. San Diego also offers bay cruises, water taxis, and popular ferry rides to Coronado where one can visit the famous Hotel del Coronado.

According to Sports Illustrated, "For sheer number of participants, diversity of pursuits of involvement, San Diego must rank as the sports fitness capital of the U.S." Sports are a major feature of the San Diego lifestyle. One can sail, swim, surf, scuba dive, snorkel and wind surf on miles of public beach or golf at any of the over 80 golf courses throughout the county. There are also miles of scenic jogging, hiking and biking trails. Sports spectators can take in professional, collegiate and amateur sports events. NFL Football, Major League Baseball, minor league ice hockey, championship golf, including the Buick Inviational at Torrey Pines, and thoroughbred horse racing are among the many events to be enjoyed in San Diego. The ARCO Olympic Training Center in San Diego's South Bay area is the nation's first year-round multisport training facility for Olympic athletes. This year, on January 25th, 1998, the NFL Super Bowl will be played at San Diego's Qualcomm Stadium.







1997-98 USD Toreros Women's Basketball Schedule

Fri.	Nov. 14	at Long Beach State	7:30 pm
Fri.	Nov. 21	TOLEDO&	5:00 pm
Sun.	Nov. 23	at UC Irvine	2:00 pm
Fri.	Nov. 28	FAIRFIELD	7:00 pm
Fri.	Dec. 5	at UCLA	7:30 pm
Sun.	Dec. 7	SAN JOSE STATE	2:00 pm
Fri.	Dec. 12	CS FULLERTON	7:00 pm
Sat.	Dec. 13	CAL POLY SLO	7:00 pm
Sun.	Dec. 21	at Denver	3:00 pm
Wed.	Dec. 31	LEHIGH	6:00 pm
Fri.	Jan. 2	at Pacific	7:00 pm
Sun.	Jan. 4	at Cal State Sacramento	2:00 pm
Fri.	Jan. 9	at San Francisco*	7:00 pm
Sat.	Jan. 10	at Santa Clara*	7:00 pm
Thu.	Jan. 15	GONZAGA*	7:00 pm
Sat.	Jan. 17	PORTLAND*	7:00 pm
Thu.	Jan. 22	at Portland*	7:00 pm
Sat.	Jan. 24	at Gonzaga*	7:00 pm
Thu.	Jan. 29	PEPPERDINE*	7:00 pm
Sat.	Jan. 31	LMU*	7:00 pm
Fri.	Feb. 6	at Loyola Marymount*	7:00 pm
Sat.	Feb. 7	at Pepperdine*	7:00 pm
Wed.	Feb. 11	at St. Mary's*	7:30 pm
Sat.	Feb. 14	ST. MARY'S*	7:00 pm
Thu.	Feb. 19	SANTA CLARA*	7:00 pm
Sat.	Feb. 21	SAN FRANCISCO*	7:00 pm
Thu.	Feb. 26	WCC Tournament	TBA
Cum	Mor 1	at Santa Clara	

*Denotes West Coast Conference game & Doublheader with men's basketball CAPITALS are home games at USD Sports Center All times are Pacific



