



JUNIOR FORWARD DANIEL FLEMING

RAY MURDOCK



#### 2007-08 SAN DIEGO MEN'S BASKETBALL QUICK FACTS

GENERAL INFORMATION	A STATE OF THE PARTY OF THE PAR
Location	San Diego, CA
Founded	1949
Enrollment	7.600
President	Mary E. Lyons, Ph.D.
Executive Director of Athletics	Ky Snyder
Senior Associate Athletics Director	Mike Matoso
Assoc. AD/Business Affairs	Dan Yourg
Assoc. AD/Sports Medicine	Carolyn Greer, A.T., C
Assoc. AD/Athletic Development	Brian Fogarty
Assoc. AD for Facilities & Operations.	Andy Fee
Assoc. AD/ Senior Women's Adminis	tratorShaney Fink
Associate Athletic Trainer	Paul Signorelli
Associate Athletic Trainer	Wil Filamor
Strength & Conditioning Coach	
Affiliation	NCAA Division I
Conference	West Coast
Nickname	Toreros
School Colors	Torero Blue, Navy, White
Athletic Dept. Phone	(619) 260-4803
A CONTRACTOR OF THE PROPERTY O	

Atmetic Dept. Friorie	(019) 200 4003
BASKETBALL HISTORY	
First Year of Men's Basketball (Div. I)	1955-56 (1979-80)
NCAA (Div. I) Tournament Appearance	
NCAA (Div. I) Tournament Record	
NCAA Appearances (Div. 1)	
Best All-Time Record	26-4 (1986-87)
	THE RESERVE OF THE PARTY OF THE

TEAM INFORMATION	
2006-07 Overall Record	18-14
	ace)6-8 (7th)
	9-5
	6-8
2006-07 Neutral Court R	ecord3-1
	N/A
Letterwinners returning	/Lost8/4
Starters returning/Lost	3/2
Starters returning/20st	3/2
COACHING INFORMATI	ON /4-
Head Coach	ON Bill Grier
Alma Mater	Oregon, 1990
Record at USD	First Season
Overall Record	First Season
Associate Head Coach	
AssistantsWalter R	oese (1st Yr.) & Kyle Bankhead (1st Yr.)
Dir. of Basketball Operati	onsBooker T. Harris (1st Yr.)
Administrative Assistant	Drew Moser (1st Yr.)
Head Team Manager	Dan Strickland (4th Yr.)
Office Assistant	Katie Solie
	(619) 260-4829
Basketball Fax	(619) 260-5915
MEDIA RELATIONS	
Associate AD/Media Rela	ations (MBB Contact)Ted Gosen
Assistant Dir. of Media Re	elations Chris Loucks
	atorRyan McCann
	(619) 260-4745
Office Fax	(619) 260-2990
E-mail	tgosen@sandiego.edu
Athletics website	www.usdtoreros.com

#### TABLE OF CONTENTS

General Information1
Season Outlook2-3
Head Coach Bill Grier4-5
Associate Head Coach Bill Carr6
Assistant Coach Walter Roese7
Assistant Coach Kyle Bankhead8
Director of Basketball Operations Booker T. Harris8
Men's Basketball Support Staff8
2007-08 Team Roster and Photo9
Player Biographies10-19
2006-07 Final Statistics
Returning Player 2006-07 Game-by-Game Statistics 21
Anaheim Classic Bracket22
Opponent Sections23-25
All-Time Records vs. Opponents
This is USD27-31
Jenny Craig Pavilion32-33
Toreros Athletic Success34-35

USD Game Day Experience	36-37
USD Athletic Facilities	38
USD Postseason Teams	40-42
USD All-Time Points, Rebounds, Assists Leaders	43
USD Year-by-Year Results	44-47
USD Yearly Award Winners	
USD Career Records	49-52
USD Hall of Fame	53
NBA Connection	54
Sports Medicine	55
West Coast Conference	
NCAA Compliance	58
USD President Dr. Mary E. Lyons	
USD Executive Director of Athletics Ky Snyder	
USD Administration	
USD Radio and TV Schedule	66
USD Media Relations	67
TV/Radio Roster	68



# BILL GRIER ERA BEGINS

First year head coach Bill Grier was named USD's 11th head coach back on March 26th, 2007, and he immediately went to work on putting his personal stamp on Torero basketball. After assembling an outstanding staff, and getting acquainted with USD's returning players, he went to work on recruiting and putting together arguably USD's toughest schedule ever. He enters his first head coaching job without a senior on the roster, but will have the services of four starters and eight players back from last year's ball club that finished 18-14 and advanced to the semi-finals of the WCC Tournament.

#### POMARE & JOHNSON AMONG WCC'S BEST

Despite not having any seniors on the roster, Grier will look to junior center Gyno Pomare (Oceanside, CA) and junior point guard Brandon Johnson (Houston, TX) to supply most of the team leadership. In a vote by WCC head coaches, both of these players were picked among the top-six returning players in the conference.

Pomare, a fourth-year junior who had off-season foot surgery, is hoping to work his way back to his All-Conference ways. Last year he was named First Team All-WCC after leading the Toreros in scoring (14.9 ppg) and rebounding (8.3 rpg). He scored in double figures 29 times, and posted a team-best eight double-doubles in scoring and rebounding. Among WCC players, he ranked first in rebounding, 2nd in field goal percentage (.538), and 6th in both scoring and blocked shots (1.31). CollegeHoops.net has tabbed him a preseason honorable mention All-American.

Johnson, one of the top playmakers and quickest guards in the WCC, returns for his junior campaign. Last year he earned WCC honorable mention recognition after leading the league in assists (4.75) and ranking 12th in scoring (12.8 ppg). In addition to making plays on the offense, Johnson tormented the Toreros' opponents on the defensive end, ranking fourth in the WCC in steals with 1.94 per game. He scored 23 points in USD's road upset over Cal in early December where he was named All-Tournament at the Golden Bear Classic. He went on to be named the WCC Player of the Month for December with the Toreros going 7-1 as a team.

#### **ROUNDING OUT THE JUNIOR CLASS**

Joining Pomare and Johnson in the junior class are three players with extensive playing experience. Wing Ray Murdock (Phoenix, AZ) and guard Danny Brown (Olathe, KS) are both third year players, while center Daniel Fleming (Murrieta, CA) is back for his second go around. Murdock is one of the team's top defensive players, and last season started 12 of 27 games he appeared in. He averaged 5.9 points per game and showed a knack for hitting the three-point shot, finishing the year at a 42.6% clip (26x61).

Brown appeared in 26 games and averaged just less than 12 minutes of action per game. He ranked fourth on the team in three-pointers made (21) and played a key role in the team's WCCTournament win over San Francisco, coming off the bench late to hit two key three-pointers. Fleming earned 22 starts in 30 contests in his first year with the Toreros. He averaged 3.4 points while converting 45.5 percent of his shots from



the floor. He showed some range for a big guy by canning 11-of-32 threes, including a 4-for-4 performance in the team's home win over Cal State Bakersfield (Dec. 5, 2006).

#### THE RETURNERS

Completing USD's list of returnees is three sophomores and a red shirt freshman center. Chris Lewis (Bedford, TX) and De'Jon Jackson (Fresno, CA) both made an impact during their freshman campaign as both players were named to the WCC All-Freshman team. The 6-7 Lewis earned 18 starts while appearing in 31 games. He averaged 5.8 points and 2.9 rebounds while converting 44.1% of his shots and 70.8% from the free throw line. He scored in double figures five times with a personal-best 16 points at San Diego State.





Jackson turned in a solid first year appearing in 31 games with 3 starts. He averaged 4.2 points and 2.5 rebounds while dishing out 44 assists and canning 78.6% of his charity attempts. He turned in an outstanding game in a home win over Pepperdine with 10 points, 8 rebounds and 7 assists.

Lewis and Jackson are joined by second-year power forward Josh Miller (Chino Hills, CA), who sat out last year as a redshirt, and sophomore walk-on forward Patrick Lacey (Sacramento, CA) who appeared in six games in a reserve role.

#### THE NEWCOMERS

Coach Grier welcomes five freshmen to this year's squad, including three players that he and his staff recruited. The two newcomers that committed prior to his arrival include forwards Rob Jones (San Francisco, CA) and Clinton Houston (Dallas, TX). Jones, a 6-6 power-forward, was the San Francisco player of the year after averaging 17 points and 14 rebounds for Archbishop Riordan. The 6-7 Houston averaged 14 points and 9 rebounds at Marcus High School with the team finishing 30-7.

Grier's recruits include 6-2 point guard Trumaine Johnson (Houston, TX), 6-10 centers Nathan Lozeau (Marysville, WA) and 6-2 guard Devin Ginty (Alta, CA). Johnson averaged 9 points and 7 assists for Kingwood HS; Lozeau averaged 18 points at Marysville-Pilchuck where he was named AP Class 4A all-state honorable mention; and Ginty was league MVP and an All-State performer for Colfax HS which won their CIF section title.

#### SCHEDULE TO TEST TOREROS

Grier has put together a schedule that

is arguably the toughest in program-history. USD's non-conference slate features two teams in UNLV and USC that reached the NCAA Sweet Sixteen a year ago; two second round NCAA teams in Nevada and Kentucky; and Miami-Ohio, a first round NCAA entrant, is also a possible second day opponent at the Anaheim Classic over Thanksgiving Weekend. USD will also host cross-town rival San Diego State on Nov. 19th, and face perennial WCC power Gonzaga a minimum of two games.

West Coast Conference play will begin with a home game against San Francisco on Jan. 12th. Other WCC home dates include Santa Clara (Jan. 26th), Saint Mary's (Jan. 28th), Portland (Feb. 16th), Gonzaga (Feb. 18th), Pepperdine (Mar. 1st) and Loyola Marymount (Mar. 3rd). USD's first WCC road contest will be at Gonzaga on Jan. 19th, followed by games at Portland (Jan.21st), LMU (Feb.2nd), Pepperdine (Feb. 4th), San Francisco (Feb. 11th), Santa Clara (Feb. 23rd), and Saint Mary's (Feb. 25th).

USD and the Jenny Craig Pavilion will be the site for the 2008 West Coast Conference Basketball Championships, March 7-10 for the men's contests. San Diego previously hosted the WCC Championships for three straight years between 2001-03.

ints

#### WCC COACHES POLL

1. Gonzaga (5)	61 po
2. Saint Mary's (3)	59
3. SAN DIEGO	43
4. Santa Clara	38
5. San Francisco	34
6. Pepperdine	22
7. Portland	16
8. Loyola Marymount	15
(first place votes)	

#### WCC TOP SIX RETURNERS Brandon Johnson, San Diego Gyno Pomare, San Diego

Jeremy Pargo, Gonzaga Josh Heytvelt, Gonzaga Diamon Simpson, Saint Mary's Manny Quezada, San Francisco





# GRIER

Head Coach First-Season Oregon, 1990

ill Grier enters his first year as head coach of the USD men's basketball program. He is USD's 11th head coach in program history and just the 4th coach since USD moved to the NCAA Division I ranks in 1979-80. Prior to USD, the 43-year-old Grier was at Gonzaga University the past sixteen

years.

Hired on March 26, 2007, Grier immediately went to work on putting his personal stamp on Torero basketball. After assembling an outstanding staff, and getting acquainted with USD's returning players, he went to work on recruiting and putting together arguably USD's toughest schedule ever. He enters his first head coaching job without a senior on the roster, but will have the services of four starters and eight players back from last year's ball club that finished 18-14 and advanced to the semi-finals of the WCC Tournament.

"We were searching for a person with an overwhelming drive to succeed," said Ky Snyder, USD Executive Director of Athletics. "We found that and much more in Bill Grier. The people I talked with across the country, people who I greatly respect, had nothing but praise for Bill - a great person and family man, a teacher who is great at individual workouts, a tireless worker, demanding on the court but also with success in the classroom, a great recruiter, thorough in his approach, ready to become a head coach. It is with great pleasure that I am able to introduce the man that fits all of these descriptions as our new head men's basketball coach."

A highly motivated, detailed and results oriented basketball coach with excellent communication and teaching skills, Grier played an integral role in Gonzaga's arrival on the national scene. He began his career at Gonzaga in 1992 under head coach Dan Fitzgerald where he served as the restricted-earnings assistant for six years. He was elevated to a full-time assistant for the 1997-98 season when Dan Monson took over the head coaching reigns. During his two seasons

under Monson, the Bulldogs went 52-17, won back-to-back WCC titles, went to the 1998 NIT Sweet Sixteen and made it to the 1999 NCAA Elite Eight.

In July, 1999, when Monson accepted the

Minnesota job, Mark Few was made the head coach and Grier stayed where he was promoted to top assistant. Over the past eight years Gonzaga saw nothing but continued success with the teams compiling a 211-52 record over that span. During this time the Zags won the WCC regular-season title seven times; the WCC Tournament title seven times; advanced to the NCAA Tournament eight times, including three trips to the Sweet Sixteen; and finished ranked in the top-10 of the final AP poll three times (2004-2006). Overall with Grier as an assistant coach, the Bulldogs have combined for an overall record of 381-126; won 11 regular-season WCC championships; won nine WCC Tournament titles (33-7 WCC tournament record); advanced to nine consecutive NCAA Tournaments, and ten overall, including four Sweet 16 appearances and the 1999 Elite Eight.

The past ten years Grier was the "defensive coordinator" for the Bulldogs, as well as being responsible for ten recruiting classes. He has developed the program into one known for its defense as much as it is for its offense. Since assuming the defensive role under former head coach Dan Monson, Gonzaga has led the WCC in field goal percentage defense six times, including the 3rd best mark in the nation in 2004. Responsible for the past ten recruiting classes, his 2007 class is the program's best yet,







#### THE GRIER FILE

#### **PERSONAL**

Birthdate:
October 19, 1963
Birthplace:
Silverton, Oregon
Family:
Wife: Nicole (Styles) Grier
Daughter: Giselle Marie
(3-4-06)

#### **EDUCATION**

High School: Cottage Grove HS (Ore.) College: Central Oregon JC Southwestern Oregon CC University of Oregon, 1990 (B.S. - Leisure Studies & Services)

#### COACHING

1986-87, Boy's Frosh Coach Cottage Grove High 1988-89, Boy's Assistant Varsity Coach Cottage Grove High 1990-91, Boy's Head Coach Creswell (Ore.) High 1992-2007, Asst. Men's Coach Gonzaga University

ranked 11th-best in the nation by the Rivals.com recruiting service. Four recruits in the 2007 class rank in the top-100 in their class.

He also successfully developed both post players (1997-2003) and perimeter players (2003-2007). Post players Bakari Hendrix (1998) and Casey Calvary (2001) were both WCC Players of the Year. Perimeter players he worked with included Derek Raivio (2007), the WCC Player of the Year; Adam Morrison (2006), a 1st team All-American and WCC Player of the Year; and Blake Stepp (2004), a 2nd team All-American and two-time WCC Player of the Year.

Grier started his coaching career at his alma mater, Cottage Grove High School in 1986. After serving two years as a freshman coach, Grier was elevated to junior varsity coach and varsity assistant. Grier left Cottage Grove to be the head coach at Creswell High School during the 1990-91 season. He played two years in junior college (Central Oregon and Southwestern Oregon), then transferred to Oregon where he received a B.S. degree in Leisure Studies and Services in 1990.

Bill and his wife, Nicole (Styles) were married in August of 1996. The couple became parents with the arrival of Giselle Marie on March 4, 2006, just two days prior to Gonzaga's home semifinal game in the WCC Tournament.



The Grier Family: Bill and Nicole with daughter Giselle





## CARR

Associate Head Coach First-Season San Francisco, 1987

ill Carr is in his first year as Associate Head Coach on Bill Grier's staff.

Carr comes to USD from nearby UC San Diego where he was the head coach the past three seasons. Carr compiled a 38-45 record for the Tritons, and his 15-14 mark of 2005-06 was the first winning season since the Tritons moved to NCAA Division II in 2000-01. This past season UCSD went 12-15 overall and 10-12 in the California Collegiate Athletic Association. Carr returns to the West Coast Conference where he was a player and assistant coach at the University of San Francisco. Carr played two years (1985-87) at USF for former USD coach Jim Brovelli. The first year was the "Back to Basketball" group that marked the restart of the program after a three-year hiatus. Carr earned a degree in accounting and went on to spend nine years as an assistant at USF for Brovelli (5 years) and Phil Mathews (4 years). He helped land 10 first team All-WCC performers, including the 1998 and 2000 WCC Freshmen of the Year. USF advanced to the NCAA Tour-



The Carr Family: Bill, Pam and their children (I-r)
Paul, Madison and Allie

nament in 1998 after winning the WCC Tournament title.

Before getting the head position

Before getting the head position at UCSD, Carr served two seasons as the associate head coach at Long Beach State, and three as the head coach at Spring Hill College in Mobile, Alabama. A native of Glendale, Calif., Carr accumulated a career mark of 84-23 (.785) at Spring Hill, leading the Badgers to three appearances in the NAIA National Tournament. In 2000 and 2001, Spring Hill advanced to the NAIA "Elite Eight". In his first season (1999-00) Carr led Spring Hill to a 29-8 mark, a Gulf Coast Athletic Conference (GCAC) championship and a trip to the NAIA Tournament, where it advanced to the final eight. Carr was named GCAC Coach of the Year that season and was a finalist for the NAIA National Coach of the Year.

Bill and his wife, Pam, have three children - Allie, Madison and Paul.





## walter ROESE

Assistant Coach First-Season BYU-Hawaii, 1994

alter Roese begins his first year as assistant coach on Bill Grier's staff.

Roese comes to USD from BYU where he had been an assistant coach the past two seasons. When he first joined BYU in 2005 he became the first Brazilian full-time assistant coach in NCAA Division I Men's Basketball. The 2006-07 season proved one of the best seasons a Cougar team has ever achieved in the program's 105-year history as they posted a program-best 25-9 overall record. With his outstanding knowledge of the game and large international recruiting network, Roese is a valuable addition to the USD coaching staff. A 1994 graduate in International Busi-

ness Administration from BYU-Hawaii, Roese earned an MBA at BYU in 2003 before serving as BYU's director of basketball operations under former Cougar coach Steve Cleveland for two years. Roese coached the Brazilian Junior National Team helping his native country qualify for the 2007 World Cup. This past summer, he was the head coach for the World University games in Thailand for Brazil. He also previously served as a volunteer assistant at BYU-Hawaii under Ken Wagner after finishing his professional playing career.

A native of Novo Hamburgo in southern Brazil, Roese played seven years professionally in Brazil and Italy after graduating from BYU-Hawaii. He has represented the Brazilian National Team and professional clubs at four World Cup tournaments and several international championships in Europe, Asia and South and North America, winning state, national and South America championships. Roese has experience at nearly every level of the college game. He attended the University of Houston, West Texas A&M and BYU-Hawaii while playing at the Division I, Division II and NAIA levels. He was the MVP of the Lone Star Conference in 1992 while playing at West Texas A&M, and was a Scholar-Athlete All-American at BYU-Hawaii.

Roese comes from an athletic family that has seen six members participate at the Olympic level in basketball, volleyball and tennis. Fluent in English, Spanish and Portuguese, Roese and his wife Monique are the parents of two children, Leonardo and Agatha.







kyle BANKHEAD

Assistant Coach First Season Gonzaga, 2004

yle Bankhead, who played under Grier at Gonzaga, is beginning his first full-time position as an assistant coach. His responsibilities include overseeing academics, working with the development of the guards, scouting opponents and recruiting.

The past two years he assisted Gonzaga as an administrative assistant. Bankhead walked on at Gonzaga for the 1999-00 season and red shirted. He played four years (2000-04) for the Bulldogs with the team winning four straight WCC titles and advancing to the NCAA Tournament each year, including a Sweet Sixteen appearance in 2001. A three-time WCC All-Academic selection, Bankhead appeared in 121 career games. For his career he shot 45.7% from the field (219-479), 45.3% from three-point range (169-373), and 73.1% from the free throw line (76-104). He ranks 7th all-time in three-pointers made with 169.

After earning his degree in Sports Management, Bankhead played in Germany for one year (2004-05), before returning to Gonzaga for the 2005-06 season.

Bankhead is single and lives in San Diego.



dan STRICKLAND

Head Team Manager Fourth Season University of San Diego

an Strickland begins his fourth year as the program's team manager. A senior Sociology major from San Diego, Dan's responsibilities includes distributing equipment, preparing and assisting with practice set-up, video recording and break-down, and overseeing the student managers. Additionally, Dan has assisted with USD summer camps the past six summers. Strickland, who travels with the team to away contests, attended Saint Augustine High School where he assisted with the freshman basketball team.



booker t.
HARRIS

Dir. of Basketball Operations First Season San Francisco, 1999

ooker T. Harris begins his first year as the program's Director of Basketball Operations. His primary responsibilities will include organization of summer camps, team travel, film exchange and assisting with academics and study hall.

Harris comes to USD from Cal State San Bernardino where he was an assistant coach for the Coyotes since the 2003-04 season. Working under head coach Jeff Oliver, this past season the Coyotes finished 26-6 overall, won the NCAA West Regional Championship and advanced to the NCAA Division II semifinals. During his four-year tenure the basketball program was a combined 86-28. While at CSUSB, he coached one All-American and 10 All-CCAA honorees.

Prior to joining the CSUSB staff, Harris was the strength and conditioning coach at Long Beach State for one season (2002-03). He started his coaching career at Sonoma State University in 2001-02, and later would earn his master's degree in 2003 from Sonona State.

A 1999 graduate of the University of San Francisco where he earned his undergraduate degree in Business Administration, Harris played three seasons (1996-99) for the Dons basketball program under head coach Philip Mathews. He was a member of the 1997-98 WCC Tournament champions that played NCAA finalist Utah in the first round of the NCAA's. He was also a two-time selection to the West Coast Conference All-Academic Team (1998 & 1999).

The San Francisco native, is single and resides in San Diego.



drew MOSER

Administrative Assistant
First Season
University of Redlands, 2005

rew Moser is in his first year with the USD men's basketball program as an administrative assistant. During the 2006-2007 season, Moser was the head coach at Davenport High School, located about 30 miles west of Spokane, Washington.

A native of Spokane, Washington, Moser prepped at Saint George's where he holds the team scoring record with 1,723 career points. He went on to play four years (2001-05) at the University of Redlands. During his senior year the high-octane Bulldogs squad set an all-time, all-division national scoring record with an average of 132.4 points per game. He graduated from the University of Redlands in 1995 with an undergraduate





Sitting (I-r): Adm. Asst. Drew Moser, Asst. Walter Roese, Associate Head Coach Bill Carr, Head Coach Bill Grier, Asst. Kyle Bankhead, Director of Operations Booker T. Harris. Standing (I-r): Trumaine Johnson, Danny Brown, Rob Jones, Patrick Lacey, Chris Lewis, Josh Miller, Nathan Lozeau, Gyno Pomare, Daniel Fleming, Clinton Houston, Ray Murdock, De'Jon Jackson, Devin Ginty, Brandon Johnson.

#### 2007-08 UNIVERSITY OF SAN DIEGO MEN'S BASKETBALL NUMERICAL ROSTER

No.	Name	POS	HT	WT	YR	EXP.	Hometown/Last School
1	Brandon Johnson	G	6-0	195	JR	2V	Houston, TX/Willow Ridge HS
2	Daniel Fleming	F	6-7	215	JR	1V	Murrieta, CA/Citrus College
3	Devin Ginty	G	6-2	180	FR	HS	Alta, CA/Colfax HS
11	Trumaine Johnson	G	6-2	180	FR	HS	Houston, TX/Kingwood HS
12	Chris Lewis	G/F	6-7	215	SO*	1V	Bedford, TX/Lawrence D. Bell HS
13	Danny Brown	G	6-4	190	JR	2V	Olathe, KS/DeSoto HS
15	Ray Murdock	G	6-3	205	JR	2V	Phoenix, AZ/Pinnacle
20	Patrick Lacey	F	6-6	225	SO	1V	Sacramento, CA/Bella Vista HS
21	Gyno Pomare	F	6-8	240	JR*	2V	Oceanside, CA/El Camino HS
22	Rob Jones	F	6-6	230	FR	HS	San Francisco, CA/Archbishop Riordan HS
23	De'Jon Jackson	G	6-1	202	SO	1V	Fresno, CA/Clovis West HS
32	Josh Miller	F/C	6-7	230	FR*	RS	Chino Hills, CA/Ayala HS
33	Clinton Houston	F	6-7	230	FR	HS	Dallas, TX/Marcus HS
42	Nathan Lozeau	C	6-10	280	FR	HS	Marysville, WA/Marysville-Pilchuck HS
					* denot	es redshirt	vegrused

Head Coach: Associate Head Coach: Assistant Coaches:

Director of Basketball Operations: Administrative Assistant: Head Team Manager: Bill Grier (1st Year)
Bill Carr (1st Year)
Walter Roese (1st Year)
Kyle Bankhead (1st Year)
Booker T. Harris (1st Year)
Drew Moser (1st Year)
Dan Strickland (4th Year)

Torero Coaching Staff (I-r)
Drew Moser, Walter Roese, Bill Carr,
Bill Grier, Kyle Bankhead, Booker T. Harris







POMARE

6-8 • 240 Junior Forward Oceanside, CA El Camino HS

**NOTEWORTHY:** Lone Torero named 1st Team All-WCC last season... Rehabilitating from offseason foot surgery. ..Named preseason honorable mention All-American (*CollegeHoops.net*)...Tabbed one of the top six returners in the WCC by the conference head coaches.

**2006-07 AT USD:** Appeared in all 32 games with 19 starts... Averaged 14.9 points per game and a team-best 8.3 rebounds while converting 53.8% of his shots from the floor (182x338) and 73.4% of his free throws (113x154)... Scored in double digits in 29 contests including a string of 17 straight games (Dec. 9, 2006 to Feb. 12, 2007)... Totaled a team-best 8 double-doubles in scoring & rebounding... Personalbest 22 points in back-to-back double-double contests against UC Riverside (Jan. 10, 2007; 13 boards) and Pepperdine (Jan. 13, 2007; 15 boards)... Was tabbed the WCC Player of the Week for his efforts.

**2005-06 AT USD:** Appeared in all 30 games with 14 starts... Led the WCC in field goal percentage (.633)... Named to WCC All-Freshman Team... Averaged 10.4 points and 5.0 rebounds while shooting a league-best 63.3% from the field... Also chipped in with a team-best 32 blocked shots... Totaled a double-double with 15 points and 10 boards in his collegiate debut, a road win at Campbell... Posted a double-double (11 points, 14 rebounds) in home win over New Mexico... Scored in double figures 18 times with a season-high 21 points against UC Riverside... Added 20 points and 9 rebounds in road win at Eastern Washington.

2004-05 AT USD: Sat out the season as a redshirt.

HIGH SCHOOL: Played at El Camino HS in nearby Oceanside ... Senior season averaged 19.1 ppg and 14.0 rpg ... Averaged 24.0 ppg and 15 rpg in two Southern California Regional playoff games in 2004... Was named 2nd Team All-State, First Team All-San Diego U-T and All-CIF ... Was a Division I CIF Champion San Diego County Scholarship Award recipient ... First Team Breitbard - San Diego Hall of Champions ... Went for 29 points and 16 rebounds in 78-61 win over Marina in 1st Round of CIF State Basketball Championships SoCal Regional ... Junior year was First Team All-State for 31-3 ball club ... Won CIF Div. I Championship and lost in State 2nd round ... He averaged 14.0 ppg and scored in double digits in 23 of 33 games he played in.


**PERSONAL:** Born on April 5, 1986 in Oceanside, CA ... parents are Gail and Leo Pomare of Oceanside ... also recruited by Boise State, Portland and Cal State Fullerton.

MAJOR: Communication Studies.

MINOR: Business Administration.

GYNO POMARE CAREER STATISTICS -- 2005-2007

YEAR	G-GS	MIN	TOTAL FG-FGA	PCT	3PT FG-FGA	PCT	FT-FTA	PCT	А	PF	STL	то	BLK	PTS	AVG	REB-AVG
2005-06	30-14	606	133-210	.633	0-0	.000	45-73	.616	17	67	16	44	32	311	10.4	150-5.0
			182-338			.000	113-154	.734	21	73	20	55	42	477	14.9	265-8.3
2000			315-548			.000	158-227	.696	38	140	36	99	74	788	12.7	415-6.7



## brandon JOHNSON

6-0 • 195 Junior Guard Houston, TX Willow Ridge HS

**NOTEWORTHY**: Enters junior year as starting point guard... Named one of top six returners in the WCC by the conference coaches...Last year was named 2nd Team All-WCC... WCC Player of the Month (Dec., 2006) and All-Tournament at Cal Classic... Named a Freshman All-American by CollegeInsider.com...WCC All-Freshman Team selection.

**2006-07 at USD:** Started 30 of 32 games for the Toreros at point guard where he averaged 12.8 points per game and a team-best 4.8 assists per game... Scored in double digits in 21 games with a personal-best 26 points with 10-13 shooting versus Saint Mary's (Jan. 22, 2007)... Scored 20 or more points in six games, including an impressive 23 point outing in road win over the Cal Bears... Season-best 11 assists in win over Pepperdine in WCC Tournament opener, and 10 assists twice (E. Michigan & Campbell)... Scored 24 points while canning 4-of-7 three-pointers in road win over Portland (Jan. 27, 2007)... Has a knack for getting to the free-throw line; totaled nine games with 7 or more made free throws.

**2005-06 at USD:** Turned in an outstanding freshman campaign... Appeared in all 30 games with 5 starts and averaged 9.3 points per game while leading the team in assists (122)... Shot 45.7% from the field (90-197)... Scored 14 points in his collegiate debut, a road win over Campbell... Scored in double figures in 12 contests with season-high 24 points in first round win over Pepperdine at the WCC Tournament... Added 8 rebounds and 5 steals in same contest against Waves... Chipped in 19 points in overtime loss to Gonzaga in WCC semifinals... Dished out 9 assists in two games (at UC Riverside; vs. Saint Mary's).

HIGH SCHOOL: Attended Willow Ridge High School where he lettered in both basketball and football ... High School team won two state championships ... Also named MVP of Texas All-Star game... Senior year was a McDonald's All-America nominee; First Team All-State and the MVP of the Roundball Classic ... Averaged 21.0 points per game, 7 assists and 4 steals ... Team reached semifinals of state championships ... Junior year averaged 15.0 ppg and 9.0 assists while being named First Team All-State ... Team won the state championship during his junior and sophomore campaigns ... High school coach was James Barley.

**PERSONAL**: Born on October 9, 1986 in Ridgemont, Texas ... Chose USD for basketball program and staff ... Also recruited by Georgetown, Texas, Texas A&M, Missouri and University of Illinois at Chicago .

MAJOR: Sociology.

#### **BRANDON JOHNSON CAREER STATISTICS -- 2005-2007**

			TOTAL		3PT											
YEAR	G-GS	MIN	FG-FGA	PCT	FG-FGA	PCT	FT-FTA	PCT	Α	PF	STL	то	BLK	PTS	AVG	REB-AVG
2005-06	30-5	759	90-197	.457	16-43	.372	83-128	.648	122	81	34	80	0	279	9.3	86-2.9
2006-07	32-30	988	131-318	.412	24-75	.320	122-181	.674	152	80	9	108	1	408	12.8	118-3.7
Total	62-35	1,747	221-515	.429	40-118	.339	205-309	.663	274	161	43	188	1	687	11.1	204-3.3







## danny BROWN

6-4 • 190 Junior Guard Olathe, KS DeSoto HS

**2007-08 at USD:** Enters his junior campaign where he will compete for playing time at shooting guard and wing.

**2006-07 at USD:** Appeared in 26 games and averaged 11.8 minutes of action and 2.9 points per game... Ranked 4th on team in three-pointers made with 21 (58 attempts; 36.2%)... Season-best 7 points in win over Point Loma Nazarene... Scored 6 points in six other contests... Came off the bench to hit two key threes in WCC Tournament win over San Francisco (March 3, 2007).

**2005-06 at USD:** Appeared in 29 games as a "true" freshman... Averaged 2.4 points per game and 9.1 minutes... Ranked fourth on team with 19 made three-pointers... Made 3-of-5 three-pointers in his collegiate debut while scoring 9 points in 90-81 win at Campbell... Matched his seasonhigh of 9 points in two other wins - against Loyola Chicago he canned all three trey attempts, and in road win at Santa Clara he made 3-of-4 three-pointers.

**HIGH SCHOOL:** Attended DeSoto High School in Olathe, Kansas ... Senior year was a McDonald's All-America nominee ... Averaged 23 points per game and 8 rebounds ... 2nd Team All-Metro, First Team All-County and First Team All-League ... Junior year averaged 20 ppg and 6 rpg while garnering First Team All-County and First Team All-Frontier League honors ... Sophomore year averaged 16 ppg and 6 rpg.


**PERSONAL:** Born on July 10, 1987 in Olathe, Kansas ... Parents are Mark and Aileen Brown of Olathe, KS ... Chose USD for basketball program, facilities and school ... Also recruited by Kansas State, Indiana State and Oklahoma.

MAJOR: Communication Studies.

MINORS: Sociology and Visual Arts.

#### DANNY BROWN CAREER STATISTICS -- 2005-2007

			TOTAL		3PT											
YEAR	G-GS	MIN	FG-FGA	PCT	FG-FGA	PCT	FT-FTA	PCT	Α	PF	STL	TO	BLK	PTS	AVG	REB-AVG
2005-06	29-0	265	23-69	.333	19-58	.328	4-4	1.000	14	18	7	15	1	69	2.4	16-0.6
2006-07	26-1	307	23-76	.303	21-58	.362	9-12	.750	15	38	11	18	8	76	2.9	16-0.4
Total	55-1	572	46-145	.317	40-116	.345	13-16	.813	29	56	18	33	9	145	2.6	32-0.6



## MURDOCK

6-3 • 200 Junior Guard Phoenix, AZ Pinnacle HS

**2007-08 at USD:** Versatile junior will compete for playing time at the wing position.

**2006-07 at USD:** Appeared in 27 games with 12 starts... Averaged 5.9 points per game and 2.1 rebounds while converting 42.9% of his shots from the floor (60-140) and 42.6% from beyond the arc (26-61)... Scored in double figures in seven contests with a personal-best 15 points in road win at Saint Mary's (Feb. 5, 2007)... Grabbed 6 boards in two contests (@ Gonzaga & Saint Mary's)... Scored 13 points and made all three of his three-point attempts in WCC Tournament opener against Pepperdine... Three other contests canned 3-of-3 behind the arc.

**2005-06 AT USD:** Appeared in all 30 games with 25 starts as a "true" freshman... Averaged 5.1 points and 2.0 rebounds while averaging just under 20 minutes of action per contest... Shot 45.5% from the field (60-132), 32.4% from beyond the three-point arc (12-37) and a solid 75.0% from the free throw line (21-28)... Scored a season-high 11 points in 81-66 road win at Santa Clara... Grabbed a season-high 7 boards twice (at Furman; vs. USF)... Recipient of team's Zable Athletic Excellence Award.

**HIGH SCHOOL:** Attended Pinnacle High School in Phoenix, Arizona ... Senior year was named 2nd Team All-State after averaging 22.0 ppg, 6.0 rpg, 3.0 apg and 2.5 steals ... Junior campaign averaged 17.0 points per game, 10.0 rebounds, 4.0 assists and 2.6 steals while helping the team go 22-6 and reach the quarterfinals of the state tournament ... Pinnacle HS is in the 2nd largest schools division for the state of Arizona ... High school coach was Charlie Wilde.

**PERSONAL:** Born on April 7, 1987 in Phoenix, Arizona ... Parents are Raymond and Jennifer Murdock of Phoenix, Arizona ... Chose USD for basketball program and campus .

MAJOR: Sociology.



#### RAY MURDOCK CAREER STATISTICS -- 2005-2007

			TOTAL		3PT											
YEAR	G-GS	MIN	FG-FGA	PCT	FG-FGA	PCT	FT-FTA	PCT	Α	PF	STL	TO	BLK	PTS	AVG	REB-AVG
2005-06	30-25	583	60-132	.455	12-37	.324	21-28	.750	44	56	24	48	11	153	5.1	59-2.0
2006-07	27-12	518	60-140	.429	26-61	.426	12-19	.632	37	47	23	47	12	158	5.9	56-2.1
Total	57-37	1.101	120-272	.441	38-98	.388	33-47	.702	81	103	47	95	23	311	5.5	115-2.0





## daniel FLEMING

6-8 • 215 Junior Forward Murrieta, CA Citrus College

**2007-08 at USD:** Second year performer returns where he will compete at both forward and center.

**2006-07 at USD:** Appeared in 30 games with 22 starts... Averaged 3.4 points per game, 1.8 rebounds and 15.8 minutes per contest... Converted 45.5 percent of his shots from the field, and showed some range by canning 11-of-32 three-pointers (34.4%)... Scored in double digits four times with a season-best 16 points (4-for-4 in treys) in home win over Cal State Bakersfield (Dec. 5, 2006).

**COLLEGE:** Played at Citrus College where he earned 1st Team All-Western States Conference honors... Led the conference in field goal percentage (62%) while averaging 11.2 points and 7.9 rebounds.

**HIGH SCHOOL:** Played three years on varsity at Murrietta Valley High for Coach Steve Tarabilda... Two-time team MVP... Also earned 1st Team All-Southwestern League honors during both years... Averaged 17 points and 8 rebounds per game as a senior... Scored 31 points with 15 rebounds against Highland in playoff game during junior year.

**PERSONAL:** Born on July 26, 1986 in Tacoma, Washington ... Parents are Cliff and Sandy Fleming of Sun City, California... Chose USD for hard-working basketball program and location... Also recruited by UC Irvine and Pacific.

MAJOR: Communication Studies.

#### DANIEL FLEMING CAREER STATISTICS -- 2006-2007

YEAR	G-GS	MIN	TOTAL FG-FGA	РСТ	3PT FG-FGA	РСТ	FT-FTA	PCT	А	PF	STL	то	RIK	PTS	AVG	RER-AVG
2006-07	30-22	474	40-88	.455	11-32	.344	12-26	.462	20	76	12	23	5	103	3.4	54-1.8
Total			40-88	.455	11-32	.344	12-26	.462	20	76	12	23	5	103	3.4	54-1.8



## chris **LEWIS**

6-7 • 215 Sophomore Forward Bedford, TX Lawrence D. Bell HS

NOTEWORTHY: Last season named to the West Coast Conference All-Freshman squad.

2007-08 at USD: Enters third year with the Toreros and sophomore campaign on the floor where he will compete for playing time at both guard and forward.

2006-07 at USD: Appeared in 31 contests with 18 starts... Averaged 5.8 points per game and 2.9 rebounds while converting 44.1% of his field goal attempts and 79.8% from the charity stripe... Scored in double figures in five games with a personal-best 16 points in road game at SDSU (made 6-of10 shots and 3-6 treys) while playing a personalbest 31 minutes... Totaled 14 points and 7 rebounds (5 offensive) in home win over UC Santa Barbara (Dec. 22, 2006).

2005-06 at USD: Sat out as a redshirt.

HIGH SCHOOL: Attended Lawrence D. Bell High School where he played for coach Randall Durant ... Senior year averaged 15.6 points per game and 8.0 rebounds for 24-9 Blue Raiders ... A McDonald's All-America nominee, also earned All-Region, All-Area and All-District honors ... During his junior campaign he averaged 15.3 points per game while garnering All-Area and All-District honors for his 21-13 club.

PERSONAL: Born on September 4, 1986 in Virginia Beach, Virginia ... Parents are Russell and Anne Lewis of Bedford, Texas ... Chose USD for basketball program and location of school ... Also recruited by Air Force, Rice, SMU, Marshall and North Texas ... Played on Dallas Mustangs club team that was crowned National Champions in 2001.

MAJOR: Business Administration.

G-GS MIN

535

31-18

31-18

YEAR

Total

TOTAL

FG-FGA

64-145


64-145

3PT

FG-FGA

17-56

.304







## de'jon JACKSON

6-1 • 205 Sophomore Guard Fresno, CA Clovis West HS

**NOTEWORTHY:** Last season named to West Coast Conference All-Freshman team.

**2007-08 at USD**: Enters his sophomore year where he will compete at both guard and on the wing.

**2006-07 at USD:** Last season as a "true" freshman he appeared in 31 contests with 3 starts... Averaged 20.1 minutes of action per game and chipped in with 4.2 points per game and 2.5 rebounds... Excellent free throw shooter (78.6%)... Scored in double figures in four contests with a best of 12 points (Central Michigan)... Turned in a solid performance in home win over Pepperdine with 10 points, 8 rebounds and 7 assists... Totaled 8 points and 6 rebounds in just 14 minutes of action in road loss at Gonzaga (Jan. 29, 2007).

HIGH SCHOOL: During his senior year at Clovis West HS, Jackson helped the Golden Eagles become the first non-Southern area school to win the Boys Division I Southern Section title... They advanced to the state championship game where he scored 18 points in a close loss to eventual champion De La Salle at the Arco Center in Sacramento, California... Under the direction of coach Tom Orlich, Clovis West finished the year 30-3 overall; ranked No. 2 in the state of California; No. 4 in the west; and No. 18 in the final USA Today Super 25... For the season Jackson averaged 18.9 points per game and 7.2 rebounds... During the playoff run he led his team with a 25.0 points per game average... He was a finalist for California's Mr. Basketball award, given by Cal-Hi Sports - La Costa Canyon's Chase Budinger, who headed to the University of Arizona, received the honor... Additionally, Jackson was tabbed a Division I All-State First Team selection; the Fresno Bee Player of the Year for the Central Section; and the Tri-River Athletic Conference Most Valuable Player. In the Southern Regional semi-final against La Costa Canyon, Jackson scored 33 points and defended McDonald's All-American Chase Budinger in the 2nd half as Clovis West won by 12 points... Jackson scored 19 points in the 1st half, including 5 points in the final :35 seconds of the 2nd quarter for a 32-25 intermission lead... In the Southern California Regional Playoffs, Jackson added 20 points and 13 rebounds in the team's 55-42 win over Los Alamitos at the Sports Arena.

**PERSONAL**: Born on March 22, 1988 in Fresno, California ... Chose USD for basketball program and great team chemistry ... Also recruited by Washington State, Fresno State, Pacific, UC Santa Barbara, Santa Clara, Pepperdine, Saint Mary's and UNLV ... His dad played basketball at UC Santa Barbara, and his brother played hoops at Arizona State.

MAJOR: Undeclared.

#### DE'JON JACKSON CAREER STATISTICS -- 2006-2007

			TOTAL		3PT											
YEAR	G-GS	MIN	FG-FGA	PCT	FG-FGA	PCT	FT-FTA	PCT	Α	PF	STL	TO	BLK	PTS	AVG	REB-AVG
2006-07	31-3	623	46-128	.359	5-29	.172	33-42	.786	44	64	15	34	7	130	4.2	79-2.5
Total	31-3	623	46-128	.359	5-29	.172	33-42	.786	44	64	15	34	7	130	4.2	79-2.5





MILLER

6-7 • 230 Freshman F/C Chino Hills, CA Ayala HS **2007-08 at USD:** First year performer is projected to compete for playing time at both forward and center.

2006-07 at USD: Sat out year as a redshirt.

HIGH SCHOOL: Prepped at Ayala High School where he played for Tom Gregory... Senior year averaged 18 points and 10 rebounds with team winning the Sierra League Championship and advancing to the CIF Quarterfinals... Sierra League MVP, 1st Team All-CIF, 1st Team All-Inland Valley, MVP of Daily Bulletin... Junior year averaged 11.3 points and 7.8 rebounds with team advancing to CIF semifinals... Named 1st Team All-League and 2nd Team All-CIF.

**PERSONAL:** Born on March 1, 1988 in Upland, California ... His mother, Amy Miller, resides in Chino Hills, CA... Chose USD for education, basketball, location and weather... Also recruited by Air Force, and Ivy League schools.

MAJOR: Undeclared.



patrick LACEY

6-6 ● 215 Sophomore Forward Sacramento, CA Bella Vista HS **2007-08 at USD:** Enters his sophomore season with USD as a walk-on... Will compete for playing time at the forward position.

**2006-07 at USD:** Appeared in just 6 games in a reserve role... Scored a late basket in home win over Pepperdine (Jan. 12, 2007).


**HIGH SCHOOL:** Played at Bella Vista HS for coach David Gonzales... Senior year averaged 11 points and 6 rebounds for team that finished 19-9... Named First Team All-Capital Athletic League... Selected to Optimist Area All-Star game... Also lettered in lacrosse.

**PERSONAL:** Born on June 1, 1988 in Mountain View, California ... Parents are Tom and Janet Lacey of Orangevale, California... Chose USD for strong academics, good environment, nice location and basketball program... Received academic merit scholarship to USD.

MAJOR: Undeclared.







devin GINTY 6-2 • 180

6-2 ● 180 Freshman Guard Alta, CA Colfax HS

**2007-08 at USD:** First year walk-on will compete for playing time at the guard position.

HIGH SCHOOL: Prepped at Colfax HS where he played for coach Ron Pucci... Senior year was named league MVP and All-State as team went 30-2 and were CIF Section Champions... Junior year team went 29-2... All-League junior and sophomore campaigns as well... Also lettered in baseball and soccer.

**PERSONAL:** Born on August 15, 1989 in Auburn, CA... Parents are Maureen & John Ginty of Alta, CA... Chose USD for great school, awesome location and chance to play Division I basketball... Also recruited by Chico State, San Francisco State and Santa Clara.

MAJOR: Undeclared.



trumaine
JOHNSON

6-2 • 180 Freshman Guard Houston, TX Kingwood HS

**2007-08 at USD:** First year player will compete for playing time at point guard and shooting guard.

**HIGH SCHOOL:** Prepped at Kingwood HS where he played for coach Royce Huseman... Senior year at Kingwood averaged 9.0 points per game, 7.0 assists and 3.5 steals... Named Defensive Player of the Year and All-Region... Junior year at Diboll HS averaged 28 points, 8 assists and 3 steals on way to earning League MVP honors... Also named All-Region and All-State... In addition to basketball, lettered in track.

**PERSONAL:** Born on February 2, 1989 in Midland, TX... His mother, Shirley Johnson, resides in Houston, TX... Chose USD for coaching staff and direction the program is heading... Also recruited by Vanderbilt, Texas Tech, Nevada, Missouri State, Texas A&M, BYU, and Colorado State.

MAJOR: Undeclared.



JONES


6-6 ● 230 Freshman Forward San Francisco, CA Archbishop Riordan HS


**2007-08 at USD:** First year player will compete for playing time at forward.

HIGH SCHOOL: Prepped at Archbishop Riordan HS where he played for coach Rich Furslund... Senior year averaged 17 points per game and 14 rebounds... Named WCAL Player of the Year and San Francisco Player of the Year... First Team CCS... Team was cochampions of WCAL... Junior year named First Team All-WCAL, First Team CCS and the San Francisco Player of the Year... Averaged 15 points and 13 rebounds... Also lettered in varsity football where he was named First Team All-League and First Team CCS...Was rated the fourth best power forward in the western United States by ScoutHoops.com.

**PERSONAL:** Born on January 22, 1989 in San Francisco, CA... Parents are James & Erin Jones of Pacifica, CA...Was recruited to play basketball by numerous colleges...The former tight end was also recruited by football powers Cal, Oregon and Notre Dame.

MAJOR: Undeclared.





clinton HOUSTON

6-7 ● 220 Freshman Forward Dallas, TX Marcus HS

**2007-08 at USD:** First year player will compete for playing time at forward.

**HIGH SCHOOL**: Prepped at Marcus HS where he played for coach Jody Bass... Senior year averaged 14 points per game and 9 rebounds as team went 30-7 and reached Regional Finals... Named District 8-5A MVP and All-State... Junior year averaged 12.0 points per game and 8 boards with team going 28-10... Named District 8-5A First Team... Sophomore year tabbed Newcomer of the Year.

**PERSONAL:** Born on March 19, 1989 in Dallas, TX... Parents are Angela and Arnold Houston of Dallas, TX... Chose USD for great opportunity to attend strong academic institution and play for a good program.... Speaks four languages.

MAJOR: Undeclared.



nathan **LOZEAU** 


6-10 ● 280 Freshman Center Marysville, WA Marysville-Pilchuck HS

2007-08 at USD: First year player gives Toreros size inside.

**HIGH SCHOOL:** Prepped at Marysville Pilchuck HS where he played for coach Barry Gould... Senior year averaged 18 points per game while earning All-Wesco North Division First Team honors... Named Associated Press Class 4A all-state honorable mention... Named to The Everett Herald's 3A/4A All-Area Boys Basketball Team... Junior year averaged 16 points per game.

**PERSONAL:** Born on Nov. 30, 1988 in Everett, WA... Chose USD for location and coaching staff... Also recruited by Colorado State, Eastern Washington, Boise State, LMU and Portland State.

MAJOR: Undeclared.





### FINAL 2006-2007

### SAN DIEGO BASKETBALL STATISTICS

Overall Record: 18-14

WCC Record: 6-8; 5th place

Home: 9-5; Away: 6-8; Neutral: 3-1

/-3 POINT-/

		/-IOIAL-/		1-21 01141	-/					OFF	DEF								
PLAYER	G/GS	FG/FGA	PCT	FG/FGA	PCT	FT/FTA	PCT	PTS	AVG	REB	REB	TOT	AVG	PF	AST	то	BLK	STL	MIN
DeRogatis	32/32	158-359	.440	38/250	.392	88/111	.793	502	15.7	14	70	84	2.6	76	94	88	2	33	
WCC	14/14	64/154	.416	42/108	.389	56/66	.848	226	16.1	8	36	44	3.1	30	48	36	0	10	
Pomare	32/19	182-338	.538	0/0	.000	113/154	.734	477	14.9	101	164	265	8.3	73	21	55	42	20	
wcc	14/9	84/153	.549	0/0	.000	41/53	.774	209	14.9	43	66	109	7.8	38	13	26	14	10	
Johnson	32/30	131/318	.412	24/75	.320	122/181	.674	408	12.8	25	93	118	3.7	80	152	108	1	62	
WCC	14/13	64/152	.421	15/40	.375	44/75	.587	187	13.4	12	33	45	3.2	33	60	35	1	23	
Cohen	22/10	84/158	.532	19/45	.422	75/106	.708	262	11.9	51	65	116	5.3	56	26	37	4	9	530
WCC	14/8	52/101	.515	12/29	.414	51/76	.671	167	11.9	39	43	82	5.9	37	12	24	2	6	348
Murdock	27/12	60/140	.429	26/61	.426	12/19	.632	158	5.9	20	36	56	2.1	47	37	47	12	23	
WCC	14/9	38/88	.432	15/36	.417	7/12	.583	98	7.0	12	25	37	2.6	28	22	24	11	18	
Lewis	31/18	64/145	.441	17/56	.304	34/48	.708	179	5.8	30	69	90	2.9	53	34	36	4	15	623
WCC	14/5	24/56	.429	4/17	.235	11/16	.688	63	4.5	11	21	32	2.3	25	14	19	2	6	210
Jackson	31/3	46/128	.359	5/29	.172	33/42	.786	130	4.2	42	37	79	2.5	64	44	34	7	15	623
WCC	13/0	19/52	.365	0/12	.000	15/19	.789	53	4.1	11	21	32	2.3	25	14	19	2	6	237
Fleming	30/22	40/88	.455	11/32	.344	12/26	.462	103	3.4	16	38	54	1.8	7	20	23	5	12	
WCC	13/8	13/28	.464	3/9	.333	2/8	.250	31	2.4	5	9	14	1.1	28	2	8	1	5	157
White	21/12	30/74	.405	0/0	.000	12/23	.522	72	3.4	41	75	116	5.5	54	18	30	10	24	362
WCC	6/3	3/13	.231	0/0	.000	2/4	.500	8	1.3	6	12	18	3.0	10	6	8	2	7	88
Brown	26/1	23/76	.303	21/58	.362	9/12	.750	76	2.9	6	10	16	0.6	38	15	18	8	11	307
wcc	12/1	7/29	.241	6/21	.286	3/4	.750	23	1.9	2	4	6	0.5	18	4	4	2	3	124
Nelson	11/0	8/19	.421	4/12	.333	1/2	.500	21	1.9	1	3	4	0.4	5	4	6	0	2	48
WCC	2/0	3/5	.600	1/2	.500	0/0	.000	7	3.5	0	1	1	0.5	2	2	2	0	0	10
Price	7/1	1/3	.333	1/1	1.000	2/2	1.000	5	0.7	1	1	2	0.3	1	3	3	3	3	27
WCC	2/0	0/1	.000	0/0	.000	0/0	.000	0	0.0	0	1	1	0.5	0	0	0	1	1	2
Dowdy	13/0	2/11	.182	0/8	.000	2/4	.500	6	0.5	4	3	7	0.5	12	3	5	0	1	70
WCC	5/0	0/2	.000	0/1	.000	0/0	.000	0	0.0	1	1	2	0.4	6	2	0	0	0	26
Lacey	6/0	1/2	.500	0/0	.000	0/3	.000	2	0.3	0	2	2	0.3	2	0	0	0	0	12
wcc	2/0	1/1	1.000	0/0	.000	0/0	.000	2	1.0	0	0	ō	0.0	0	0	0	0	0	2
Tolbert	6/0	1/2	.500	0/1	.000	0/0	.000	2	0.3	0	0	0	0.0	2	0	2	0	1	12
WCC	2/0	1/1	1.000	0/0	.000	0/0	.000	2	1.0	0	0	0	0.0	0	0	0	0	0	2
																		U	2
USD TOT	32	831/1861	.447	226/628	.360	515/733	.703	2403	75.1	413	699	1112	34.8	639	471	498	98	231	6466
WCC	14	373/836	.446	98/275	.356	232/333	.697	1076	76.9	189	282	471	33.6	278	206	200	39	95	2854
OPP TOT	32	843/1801	468	185/538	211	407/700	710	2260	740	271	726	1007	242						

 Score By Periods:
 1st
 2nd
 OT
 Total

 San Diego Toreros
 1139
 1245
 19
 2403

 Opponents
 1105
 1241
 22
 2368

.356 232/333 .697 110

Returning players highlighted in bold

Team Rebounds:

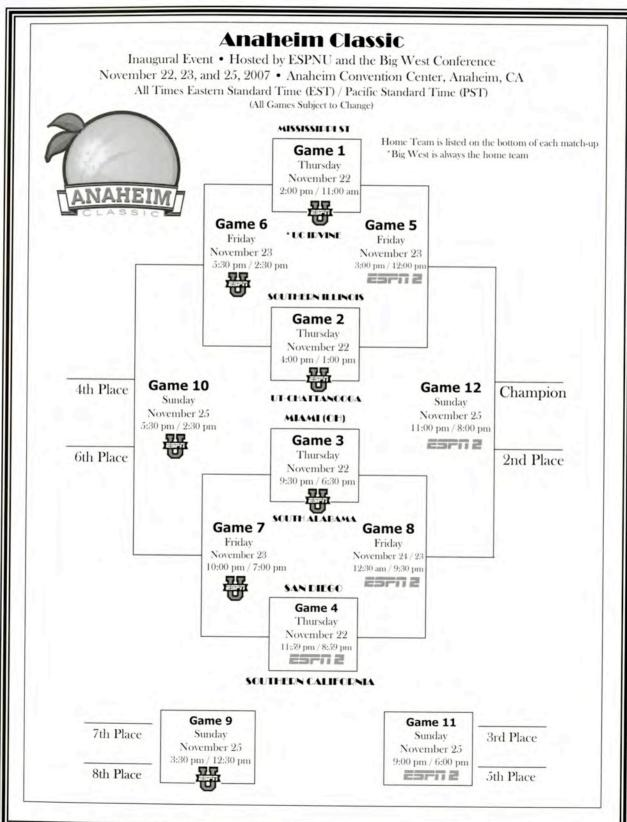
USD 103

#### RETURNING PLAYERS 2006-2007 GAME BY GAME RESULTS POINTS/REBOUNDS/ASSISTS

Opponent	Re	sult	Fleming	Johnson	Lewis	Brown	Murdock	Pomare	Jackson
@ Stephen F Austin		62-71	1-1-0	18-4-3	DNP	0-1-1	DNP	11-9-1	4-3-0
Nov. 11, 2006									
UC San Diego Nov. 13, 2006	W	74-69	1-2-0	13-3-3	2-1-0	0-0-0	DNP	15-3-2	1-1-1
Point Loma Nov. 16, 2006	W	74-51	2-2-1	9-7-0	9-8-2	7-1-2	2-4-0	19-10-1	2-3-2
@ Loyola-Chicago Nov. 20, 2006	L	55-69	4-5-2	16-2-4	2-1-0	DNP	3-1-2	11-9-1	3-2-2
@ UT-San Antonio Nov. 26, 2006	L	49-64	0-3-0	11-4-1	11-5-0	DNP	6-1-0	3-5-0	2-4-0
@ San Diego State Nov. 29, 2006	L	76-79	4-4-3	2-1-6	16-8-3	DNP	6-0-2	17-7-0	4-2-0
@ Central Michigan	W	67-66	10-4-2	13-1-6	4-1-1	6-1-2	3-1-1	15-9-0	12-4-0
Dec. 8, 2006 CS Bakersfield Dec. 5, 2006	W	92-72	16-3-2	12-2-7	8-5-3	6-2-0	DNP	17-13-1	11-0-0
vs. Eastern Michigan# Dec. 8, 2006	W	78-64	5-5-0	12-5-10	11-2-2	3-0-0	DNP	6-5-1	4-2-2
@ California# Dec. 10, 2006	W	72-67	5-0-1	23-4-1	3-3-1	6-2-2	DNP	21-6-0	5-4-3
Campbell Dec. 14, 2006	W	81-69	10-1-3	3-4-10	2-2-2	3-0-1	4-1-0	18-9-0	6-7-4
Furman Dec. 16, 2006	W	81-70	7-2-1	24-5-3	11-5-0	0-0-0	0-0-0	17-8-0	4-2-0
UC Santa Barbara Dec. 22, 2006	W	81-63	0-1-1	13-5-8	14-7-1	3-0-2	0-0-0	19-8-0	0-2-0
@ Fresno State Dec. 30, 2006	L	65-68	DNP	9-5-6	5-2-0	3-1-0	0-1-0	11-12-0	2-0-0
@ San Francisco* Jan. 6, 2007	L	100-103 (ot)	0-0-0	23-6-3	4-1-2	4-0-0	0-0-0	21-8-1	8-2-3
UC Riverside Jan. 10, 2007	W	78-62	3-5-2	10-4-3	9-3-3	5-0-0	2-2-2	22-13-0	5-2-2
@ Pepperdine* Jan. 13, 2007	W	71-67	10-0-0	7-7-9	7-8-2	0-0-0	7-3-0	22-15-0	2-2-0
@ Loyola Marymount* Jan. 15, 2007	W	79-74	3-4-0	19-4-5	4-2-2	2-0-0	6-2-2	1-8-0	0-0-0
Santa Clara* Jan. 20, 2007	L	47-61	0-1-0	13-2-2	0-2-0	0-1-0	0-1-0	17-12-1	0-0-1
Saint Mary's* Jan. 22, 2007	L	78-85	0-0-0	26-3-4	4-1-0	5-2-2	3-0-2	18-6-0	DNP
@ Portland* Jan. 27, 2007	W	74-70	5-3-1	24-4-7	0-0-0	6-1-1	5-2-1	11-2-	0-0-0
@ Gonzaga* Jan. 29, 2007	L	82-91	5-1-1	8-2-8	5-3-0	0-0-1	5-6-0	10-4-1	8-6-2
San Francisco* Feb. 3, 2007	L	88-98	0-1-0	0-1-5	9-3-3	6-0-0	13-2-2	18-5-1	11-1-1
@ Saint Mary's* Feb. 5, 2007	W	76-72	0-1-0	18-4-2	6-3-1	0-1-0	15-6-3	16-6-1	2-1-0
Loyola Marymount* Feb. 10, 2007	L	66-71	0-1-0	7-5-2	5-2-2	0-0-0	10-4-1	10-4-1	5-4-1
Pepperdine* Feb. 12, 2007	W	97-85	DNP	2-1-1	6-3-2	DNP	10-3-4	16-14-1	10-8-7
@ Santa Clara* Feb. 17, 2007	L	72-80	6-1-0	20-1-5	6-3-0	DNP	9-2-1	2-9-4	3-4-1
Portland*	W	82-76	2-1-0	14-5-3	2-0-0	0-0-0	4-2-3	17-8-1	2-1-4
Feb. 24, 2007 Gonzaga*	L	64-74	0-0-0	6-0-4	5-1-0	0-1-0	11-4-3	12-8-0	2-2-1
Feb. 26, 2007 vs. Pepperdine++	W	95-82	0-0-0	7-4-11	6-4-2	DNP	13-3-4	20-7-0	5-3-6
Mar. 2, 2007 vs. San Francisco++	W	77-75	2-0-0	11-7-7	3-1-0	6-0-1	9-0-0	16-15-0	7-3-1
Mar. 3, 2007 vs. Gonzaga++	L	70-88	2-0-0	15-6-3	0-0-0	5-2-0	12-5-4	10-8-1	0-4-0

# Golden Bear Classic \* WCC contest; ++ WCC Basketball Championships (@ Portland, OR)





#### 2007-08 NON-CONFERENCE OPPONENTS



#### HAWAI'I RAINBOW WARRIORS

#### November 9, 2007 @UH December, 2, 2007 @ USD

Location:Honolulu, Hawa	ii
Nickname: Rainbow Warrior	
Colors: Green Black Silver White	
Enrollment:20,30	
Conference: Western Athletic WAG	
President:David McClair	
Athletics Director: Herman Frazie	
Coach: Bob Nasi	
Alma Mater & Year: Hawaii 198	
Record at UH:0-0 first yea	
Assistants: Jackson Wheele	
Larry Farmer, Eran Gano	
Athletic Website: Hawaii Athletics.com	
Basketball Contact:Neal Iwamote	
Email: niwamoto@hawaii.ed	u
Office:808/956-974	8
Press Row:808/956-940	8
Last Season's Record: 18-1.	3
Series Record:4-1, USI	O
Last Meeting:65-63, USD (11/24/00	))
Lettermen Ret./Lost:7/	
Starters Ret./Lost:3/	



#### USC TROJANS

#### November 22, 2007 @ Anaheim Conv. Center

Location: Los Angeles, CA
Nickname:Trojans
Nickname:Trojans Colors:Cardinal and Gold
Enrollment:33,000
Conference:Pac-10
President:Dr. Steven Sample
Athletics Director:Mike Garrett
Coach:Tim Floyd
Alma Mater & Year:La. Tech, '77
Record at USC:42-25 (2)
Assistants:Gib Arnold
Athletic Website:usctrojans.com
Basketball Contact:David Tuttle
Email: davidtut@usc.edu
Office:213/740-8480
Fax/Press Row: 740-7584/741-1341
Last Season's Record:25-12 Series Record:3-0, USC
Series Record:3-0, USC
Last Meeting: 87-75, USC (12/11/04)
Lettermen Ret./Lost:7/5
Starters Ret./Lost:2/3



## CS MONTEREY BAY OTTERS

#### November 12, 2007 @ Jenny Craig Pavilion

Location:	Monterey Bay, CA
Nickname:	Otters
Colors:	Green Yellow Teal
	4000
	CCAA
President:	Dianne F. Harrison
	Howard Gauthier
	Pat Kosta
	12-14 (1)
	Phranklin McKinney
	Alex Hudson
	Otterathletics.com
	t:Pat Kosta
	t_kosta@csumb.edu
Office:	831/582-4504
Last Season's Reco	ord: 12-14
Series Record:	First Meeting
	First Meeting
	st:
Starters Ret /Lost	



#### MIAMI, OH REDHAWKS

## November 23, 2007 @ Anaheim Conv. Center

Nickname:RedHawks
Colors: Red and White
Enrollment:16,300
Conference:Mid-American
President:Dr. David C. Hodge
Athletics Director:Brad Bates
Coach:Charlie Coles
Alma Mater & Year:Miami, '65
Record at Miami:175-126 (11)
Assistants:Jermaine Henderson
Ryan Pedon, Jason Grunkemeyer
Athletic Website:muredhawks.com
Basketball Contact: Angie Renninger
Email:renninal@muohio.edu
Office:513/529-6239
Fax/Press Row: 529-6729/529-7276
Last Season's Record: 18/15
Series Record: 1-0, Miami
Last Meeting:58-52, MU (12/22/98)
Lettermen Ret./Lost:9/5
Starters Ret./Lost:3/2



#### UNLV RUNNIN' REBELS

#### November 17, 2007 @ Jenny Craig Pavilion

Location: Nickname:	Rebels
Colors:	Scarlet and Gray
Enrollment:	28,000
Conference:	Mountain West
President:	Dr. David B. Ashley
Athletics Director: .	
Coach:	
Alma Mater & Year:	
Record at UNLV:	
Assistants:	
Ste	
Athletic Website:	
Basketball Contact:	
Email:andy.g	
Office:	(702) 895-3995
Press Row:	
Last Season's Reco	
Series Record:	
Last Meeting:	
Lettermen Ret./Los	
Starters Ret./Lost:	
Starters Ret./Lost:	



#### SOUTH ALABAMA JAGUARS

#### November 23, 2007 @ Anaheim Conv. Center

Location:Mobile, Al
Nickname: Jaguar
Colors:Blue, Red and White
Enrollment:14,003
Conference:Sun Bel
President:Gordon Moulton
Athletics Director: Joe Gottfried
Coach:Ronnie Arrov
Alma Mater & Year: Texas State, '69
Record at SAB:114-93 (7
Assistants: Andy Helton
Chuck Taylor, Mike Floyd
Athletic Website: usajaguars.con
Basketball Contact:Jim Stephan
Email:jstephan@usouthal.edu
Office:251/414-803
Fax:460-729
Last Season's Record:20-1.
Series Record:1-0, USA
Last Meeting:77-72, SAU (12/3/89
Lettermen Ret./Lost:6/
Starters Ret./Lost:2/



## SAN DIEGO STATE AZTECS

#### November 19, 2007 @ Jenny Craig Pavilion

Location:San Diego, CA
Nickname: Aztecs
Colors:Red and Black
Enrollment:35,887
Conference: Mountain West
President: Dr. Stephen L. Webster
Athletics Director: Jeff Schemmel
Coach:Steve Fisher
Alma Mater & Year: Illinois State, '67
Record at SDSU:127-117 (8)
Assistants:Brian Dutcher
Justin Hutson, Mark Fisher
Athletic Website:goaztecs.com
Basketball Contact: Mike May
Email:mmay@mail.sdsu.edu
Office:619/594-5547
Press Row:265-5853
Last Season's Record:22-11
Series Record: 21-17 (SDSU)
Last Meeting: 79-76 SDSU (11/29/06)
Lettermen Ret./Lost:7/4
Starters Ret./Lost:2/3



## BOISE STATE BRONCOS

#### November 28, 2007 @ Taco Bell Arena

ocation:Boise, IC
Nickname: Bronco
Colors: Blue and Orange
nrollment: 18,400
Conference: Western Athletic
President:Dr. Robert Kustra
Athletics Director: Gene Bleymaie
Coach:Greg Grahan
Alma Mater & Year:Oregon, '78
Record at BSU:83-73 (5
Assistants: Tim Clear
Julious Coleman, Andy McClouskey
Athletic Website:broncosports.com
Basketball Contact:Todd Mile
mail: tmiles@boisestate.edu
Office:208/426-3868
ax/Press Row:208/426-150
ast Season's Record:17-14
Series Record:3-2, USI
ast Meeting: 85-59, USD (12/8/01
ettermen Ret./Lost:6/
Starters Ret./Lost:3/

#### 2007-08 NON-CONFERENCE OPPONENTS



## SAN JOSE STATE SPARTANS

#### December 5, 2007 @ Jenny Craig Pavilion

Location:	San Jose, CA
Nickname:	Spartans
Colors:	Gold, White & Blue
	29,604
	Western Athletic
President:	Don W. Kassing
	Tom Bowen
	George Nessman
Alma Mater & Year:	California, '81
Record at SJSU:	11-50 (2)
	Brent Davis
	illiams, Tim Marrion
	sjsuspartans.com
	:Lawrence Fan
	fan@email.sjsu.edu
	408/924-1217
	408/924-6466
	rd:5-25
	6-5, USD
	70, SJSU (11/27/04)
	t:6/6
	2/3
Juli reis Her./ Lost	2/3



#### NEW MEXICO LOBOS

#### December 8, 2007 @ The Pit

	Albuquerque, N.M.
Colors	Cherry and Silver
Enrollment:	25,767
	Mountain West
President:	Dr. David J. Schmidly
Athletics Directo	or:Paul Krebs
	Steve Alford
Alma Mater & Ye	ear: Indiana, '87
Record at UNM:	308-183 (16)
Assistants:	Craig Neal
	an Miller, Chris Walker
Athletic Website	golobos.com
Basketball Conta	act:Jay Blackman
Email:	blackman@unm.edu
Office:	505/925-5528
Fax:	505/ 925-5529
	cord: 15-17
	2-1, USD
	88-75, UNM (1/6/04)
	Lost:8/6
Starters Ret./Los	st:4/1



#### NEVADA WOLF PACK

#### December 12, 2007 @ Lawlor Events Center

Location:Reno, NV
Nickname: Wolfpack
Colors:Navy Blue & Silver
Enrollment:17,000
Conference: Western Athletic
President: Dr. Milton Glick
Athletics Director:, Cary Groth
Coach: Mark Fox
Alma Mater & Year: .E. New Mexico, '91
Record at UNR:81-18 (3)
Assistants:David Carter
Kwanza Johnson, Doug Novsek
Athletic Website:nevadawolfpack.com
Basketball Contact: Rhonda Lundin
Email:rlundin@unr.edu
Office:775/682-6981
Fax/Press Row:775/784-4404
Last Season's Record:29-5
Series Record: 10-3, UNR
Last Meeting:81-70, UNR (11/22/02)
Lettermen Ret./Lost:9/4
Starters Ret./Lost: 1/4



## STEPHEN F. AUSTIN LUMBERJACKS

#### December 15, 2007 @ Jenny Craig Pavilion

Location: Nacodoches, I X
Nickname:Lumberjacks
Colors:Purple, White and Red
Enrollment:11,485
Conference:Southland
President:
Athletics Director:
Coach:Danny Kaspar
Alma Mater & Year:Noth Texas, '78
Record at SFA:108-90 (7)
Assistants:Brette Tanner
Ulric Maligi, Doug Karleskint
Athletic Website:sfajacks.com
Basketball Contact: Brian Ross
Email:rossbrian@sfasu.edu
Office:936/468-5800
Fax:468-4593
Last Season's Record: 15-14
Series Record:2-1 SFA
Last Meeting:71-62 SFA (11/11/06)
Lettermen Ret./Lost:5/8
Starters Ret./Lost:4/1



#### UTSA ROADRUNNERS

#### December 22, 2007 @ Jenny Craig Pavilion

Location:	San Antonio, TX
Nickname:	Roadrunners
Colors:Na	vy, Orange and White
Enrollment:	28,520
Conference:	Southland
President:	Dr. Ricardo Romo
Athletics Directo	r: Lynn Hickey
Coach:	Brooks Thompson
Alma Mator P. Vos	ar: Oklahoma State, '94
Pocord at LITCA.	ar: Oklanoma State, 94
Assistants	7-22 (1)
Assistants:	Dan O'Dowd,
Robert G	iuster, Jay Spoonhour
Athletic Website:	goutsa.com
Basketball Conta	ct: Kyle Stephens
Email:kyl	e.stephens@utsa.edu
Office:	210/458-4907
Fax:	458/4569
Last Season's Rec	ord:7-22
Series Record:	1-0 UTSA
Last Meeting: 64	4-49 UTSA (11/26/06)
Lettermen Ret./L	ost:5/6
Starters Ret./Lost	:4/1



## **KENTUCKY WILDCATS**

#### December 29, 2007 @ Rupp Arena

Location: Lexington, K	Y
Nickname:Wildcat	S
Colors: Blue and Whit	P
Enrollment:27,00	
Conference:Southeaster	n
President: Dr. Lee T. Todd, J	
Athletics Director:Dr. Alan DeSanti	c
Coach: Billy Gillispi	
Alma Mater & Year: Texas State, '8.	3
Record at KU:First Season	n
Assistants:Jeremy Co	
Glynn Cyprien, Tracy Webste	^
Athletic Website:ukathletics.con	1
Basketball Contact: Scott Stricklin	
Email:stricklin@uky.ed	
Office:859/257-383	o
Fax/Press Row: 323-4310/ 252-360	2
Last Season's Record:22-13	2
Series Record: First Meeting	2
Last Meeting: First Meeting	9
Lettermen Ret./Lost:9/4	9
Starters Ret./Lost:	



#### MARSHALL THUNDERING HERD

#### December 31, 2007 @ Cam Henderson Center

Location: Huntington, W.V.
Nickname:Thundering Her
Colors:Green and Whit
Enrollment: 16,53
Conference:Conference USA
President: Dr. Stephen J. Kop
Athletics Director:Bob Marcun
Coach: Donnie Jone
Alma Mater & Year:Pikeville-Ky., '8
Record at MU:First Season
Assistants:Shawn Finne
Darren Tillis, Brett Nelson
Athletic Website:HerdZone.con
Basketball Contact: Brandon Parre
Email:parro1@marshall.ed
Office:304/696-652
Fax/Press Row:304/696-330-
Last Season's Record: 13-19
Series Record: First Meeting
Last Meeting: Frst Meeting
Lettermen Ret./Lost:8/
Starters Ret./Lost: 3/



## CS BAKERSFIELD ROADRUNNERS

#### January 8, 2008 @ Jenny Craig Pavilion

ocation:	Bakersfield, CA
lickname:	Roadrunners
olors:	Blue and Gold
nrollment:	8.000
onference:	Independent
resident:D	r Horace Mitchell
thletics Director:	Rudy Carvaial
loach:	Koith Brown
Ima Mater & Year:	
lecord at CSUB:	36-22 (2)
ssistants:	Brian Dignan
Geoff Pro	obst, John Mosley
thletic Website:go	roadrunners.com
asketball Contact:	Kevin Gilmore
mail:kg	ilmore@csub.edu
Office:	
ax:	
ast Season's Record	
eries Record:	
ast Meeting: 92-	
ettermen Ret./Lost:	
tarters Ret./Lost:	6/5

#### 2007-08 WEST COAST CONFERENCE OPPONENTS



#### SAN FRANCISCO DONS

## January 12, 2008 @USD February 11, 2008 @ USF

Location:San Francisco, CA
Nickname:Dons
Colors:Green and Gold
Enrollment: 8,000
Conference: West Coast
President: Rev. Stephen Privett
Athletics Director: Debra Gore-Mann
Coach:Jessie Evans
Alma Mater & Year: E. Michigan, '72
Record at USF:41-49 (4)
Assistants: Chris Farr
David Grace, Mike Quick
Athletic Website: USFDons.com
Basketball Contact:Ryan McCrary
Email:mccrary@usfca.edu
O/H:415/422-6162
Fax/Press Row:422-2510; 422-2919
Last Season's Record:13-18
Series Record:30-29 (USD)
Last Meeting: 77-75 USD (3-3-07)
Lettermen Ret./Lost:8/5
Starters Ret./Lost:2/3
Starters net./Lost2/3



#### SAINT MARY'S GAELS

## January 28, 2008 @USD February 25, 2008 @ SMC

Location:	Moraga, CA
Nickname:	Gaels
Colors:	Red and Blue
Enrollment:	4,768
Conference:	
President:B	r. Ronald Gallagher
Athletics Director:	
Coach:	
Alma Mater & Year:	UC San Diego, '86
Record at SMC:	102-83 (7)
Assistants:	
Dan S	
Athletic Website:	
Basketball Contact:	
Email:rdav	
Office:Fax/Press Row: 63	
Last Season's Record	
Series Record:	
Last Meeting:7	
Lettermen Ret./Lost:	
Starters Ret./Lost:	
Juli Col Her Lost	



#### GONZAGA BULLDOGS

#### January 19, 2008 @GU February 18, 2008 @ USD

Location:Sp	
Nickname:Bul	ldogs, Zags
Colors:Blue, Whi	te and Red
Enrollment:	
Conference:	West Coast
President:Fr. Robert .	
Athletics Director:	
Coach:	
Alma Mater & Year:	Oregon, '87
Record at GU:	211-52 (8)
Assistants:	Leon Rice
Tommy Lloyd, Ray	
Athletic Website:g	
Basketball Contact:O	
Email:pierce@athletics.go	
off	Vana 6272
Office:509	
Fax/Press Row: 323-5730	
Last Season's Record:	23/11
Series Record:50-20	(Gonzaga)
Last Meeting:88-70 (	SU (3/4/07)
Lettermen Ret./Lost:	
Starters Ret./Lost:	
Starters net./LOSt	



## LOYOLA MARYMOUNT LIONS

#### February 2, 2008 @LMU March 3, 2008 @ USD

Location: Los Angeles, CA
Nickname:Lions
Colors: Crimson and Blue
Enrollment:5,300
Conference:West Coast
President:Rev. Robert B. Laweton, S.J.
Athletics Director: Dr. William Husak
Coach:Rodney Tention
Alma Mater & Year:USF, '88
Record at LMU:25-36 (2)
Assistants: Brian Priebe
Calvin Byrd, Steve Wachs
Athletic Website:Imulions.com
Basketball Contact:John Shaffer
Email:jshaffer@lmu.edu
Office:310/338-7643
Fax/Press Row: 338-2703/258-8733
Last Season's Record: 13-18
Series Record: 38-35 (LMU)
Last Meeting: 71-66 LMU (2/10/07)
Lettermen Ret./Lost:7/6
Starters Ret./Lost: 1/4



## PORTLAND PILOTS

#### January 21, 2008 @POR February 16, 2008 @ USD

Location:	Pilots nd White 4,765 est Coast auchamp Williams Revemo nford, '89 1 Sobotka hael Wolf ilots.com n Brough
Coach: Eric	Revemo
Alma Mater & Year: Sta	nford, '89
Record at POR:	9-23
Assistants: Ioo	Cobotka
Basketball Contact: Jaso	n Brough
Email:brough	
Office:503/	
Fax/Press Row: 943-7242/	
Last Season's Record:	
Series Record:9	0-75 (UP)
Last Meeting: 82-76 USD	(2/24/07)
Lettermen Ret./Lost:	
Starters Ret./Lost:	2/3



## PEPPERDINE WAVES

#### February 3, 2008 @ PEP March 1, 2008 @ USD

Location: Nickname:	
Colors:	
Enrollment:	
Conference:	
President:	
Athletics Director:	
Coach:	vance walberg
Alma Mater & Year:	
Record at PEP:	
Assistants:	
Julius Hick	
Athletic Website:. per	
Basketball Contact:	
Email: roger.horne@	
Office:	
Fax/Press Row: 50	
Last Season's Record:	
Series Record:	
Last Meeting:95	5-82 USD (3/2/07)
Lettermen Ret./Lost:	3/8
Starters Ret./Lost:	1/4



#### SANTA CLARA BRONCOS

#### January 26, 2008 @USD February 23, 2008 @ SCU

Location:	Santa Clara, CA
Nickname:	Broncos
Colors:	Red and White
Enrollment:	
Conference:	West Coast
President:Rev.	Paul Locatelli, S.J.
Athletics Director:	Dan Coonan
Coach:	Kerry Keating
Alma Mater & Year:	Seton Hall '93
Record at SCU:	
Assistants:	Lamont Smith
Sam S	Scholl, Sam Scuilli
Athletic Websitesanta	clarabroncos.com
Basketball Contact:	Jed Mettee
Email:	jmettee@scu.edu
Office:	408/554-2114
Fax:55	4-6942/554-4655
Last Season's Record:	
Series Record:	81-68 (USD)
Last Meeting: 80-	72 SCU (2/17/07)
Lettermen Ret./Lost:	8/7
Starters Ret./Lost:	3/2




#### WCC CHAMPIONSHIPS

#### March 6-10 @ Jenny Craig Pavilion

The West Coast Conference Basketball Tournament moves to the state of California as the University of San Diego will host the conference's biggest event at the Jenny Craig Pavilion in 2008. For the sixth consecutive season, the men's championship will use an 8-Team/Play-In format, while the women's championship will use the traditional 1 vs. 8 format with no byes for the fourth straight year. The women will play March 6-9, 2008 and the men will square-off March 7-10, 2008. USD hosted the WCC Basketball Championships for three straight seasons between 2001-03.

#### **ALL-TIME OPPONENTS RECORDS**

Abliene		ALL-TIME OFF ONENTS RECORDS					
Air Force Academy	Abilene	0-1	Israeli Olympics	1-0	San Francisco, U. of	30-29	
Alma (MI)		1-3		1-0		0-1	
Arizona State Arbletes in Action 1-4 Auburn 1-6 Auburn 1-7 Arbietes in Action 1-7 Auburn			Junior Colleges		San Jose State	6-5	
Athletes in Action  1-4 Lamar Tech 1-0 LaSalle (Mexico) 1-0 Seattle 1-10 LaSalle (Mexico) 1-10 Seath Hall 1-10 Seath Hall 1-11 Seath Hall 1-12 Seath Hall 1-13 Sonoma State 3-0 Lehigh 3-0 South Hall 3-0 Southern Calcades 1-1 Southern Illinois 1-1 Southern Calcades 1-1 Southern						25-31	
Aubrum						1-1	
Autora College   1-0						0-2	
Australian Teāms Azusa Pacific 5-2 Bethel College Bethel College 1-0 Loyola Chicago 1-1 Loyola Chicago 1-1 Souther Methodist Southerstern Louisiana S						0-1	
Azusa Pacific   5-2   Los Ángeles Pacific   1-0   Southern Cal College   1-0   Loyola College (MD)   1-1   Southern Methodist   Southeastern Louisiana   Southern Torons   Southeastern Louisiana   Southeas						1-1 <b>0-1</b>	
Bethe College   1-0						5-1	
Biola University   5-4   Loyola Collegie (MD)   1-0   Southeastern Lousiana   Southeastern Lousiana   Southern Illinois   Southeastern Lousiana   Southern Uragon   Southern			Lovola-Chicago			2-2	
Bois State         3-2         Loyola Marymount         35-38         Southern Illinois           Briar Cliff College         0-1         Suther College         1-0         Southern Dregon           Brigham Young         0-2         Manchester         1-0         Southern Utah           Brown         1-0         Manchattan College         1-0         Stothern Utah           Cal Bate Baptist         7-0         Manhattan College         1-0         Stanford           Cal Py Pomona         4-0         Marst         1-0         Stanford           Cal Py Pomona         1-3         Mercer         0-0         Stapher F. Austin           Cal State Bakerfield         2-2         Military Teams         21-3         SW. Hissouri State           Cal State Bakerfield         1-2         Military Teams         21-3         SW. Treas State           Cal State Bayward         6-2         Montana State         2-5         Tennessee-Martin           Cal State Bayward         6-2         Montana State         2-5         Tennessee-Martin           Cal State Morthridge         16-12         Newada Kwelseyan         1-0         Texas-Arlington           Cal State Northridge         16-12         Newada Swelseyan         1-0         Texas-San A						1-1	
Briag and Young         0-1 Uther College         1-0 Southern Oregon           Brigham Young         0-2 Manchestore         1-0 Suthern Urage           Brown         1-0 Marist         1-0 Spring Arbor College (M)           Call Baptist         7-0 Marist         1-0 Staphen F. Austin           Call Lutheran         4-0 Marist         1-0 Staphen F. Austin           Call Call State Dalex Field         2-2 Millitary Teams         21-34 Tabor College           Cal State Bakersfield         2-2 Millitary Teams         21-34 Tabor College           Cal State Fullerton         12-14 Monmouth U. (N)         1-0 Taylor University           Cal State Long Beach         6-9 Montana State         2-5 Tensese-Martin           Cal State Long Beach         6-9 Montana Marty College         1-0 Texas-Arinigton           Cal State Montered Bay         0-0 Nebraska Wesleyan         1-0 Texas-El Paso           Cal State Northridge         16-12 New Alex Vestal, U. of New Alex College         1-0 Texas-El Paso           Campbell College         2-2 New Mexico U. of New Alex College         1-0 Texas-El Paso           Campbell College         2-2 New Mexico U. of New Alex College         1-0 Texas-El Paso           Campbell College         1-0 New Mexico, U. of New Alex College         1-0 Texas-El Paso           Campbell College         1-0 North						0-1	
Brown	Briar Cliff College	0-1		1-0		1-0	
Cal Baptist 7-0 Marish 1-0 Stanford Cal Lutheran 4-0 Marshall 0-0 Stephen F. Austin Cal Poly Pomona 13-19 Mercer 0-0 S.W. Missouri State Cal Poly Pomona Cal Poly Pomona Cal Reveal Poly Pomona Cal Reveal Poly Pomona Cal State Bakersfield 2-2 Missouri-kansas City 1-0 Take College Cal State Bulletion 12-14 Monmouth U.(NJ) 1-0 Taylor University Cal State Fulletion 12-14 Monmouth U.(NJ) 1-0 Taylor University Cal State Fulletion 12-14 Monmouth U.(NJ) 1-0 Taylor University Cal State Long Beach 6-9 Montana, U. of 3-2 Texas Cal State Long Beach 6-9 Montana, U. of 3-2 Texas Cal State Long Beach 6-9 Montana, U. of 3-2 Texas Cal State Long Beach 6-9 Montana, U. of 3-2 Texas Cal State Montrery Bay 6-0 Nebraska Wesleyan 1-0 Texas-Fill Paso Cal State Montrery Bay 6-0 Nebraska Wesleyan 1-0 Texas-Fill Paso Cal State Stanislaus 2-1 Nevada (Reno), U. of 3-10 Texas-San Antonio Texas Stanislaus 2-1 Nevada (Reno), U. of 3-10 Texas Stanislaus 2-1 Nevada Routhern 3-4 Tolledo, U. of Trinity (Texas) New Mexico Highlands 1-1 Trinity (Texas) New Mexico Highlands 1-1 New Orleans 1-1 U. C. Davis Chaminade College 1-0 Norther Park 1-1 North Park 1-1 U. C. Davis Chaminade College 1-1 Norther Maizona 8-8 U.C.LA Norther Colorado 1-1 U. C. Riverside Claremont College 1-1 Norther Maizona 8-8 U.C.LA Northern Colorado 1-1 U. C. Riverside Claremont College 1-1 Norther Maizona 8-8 U.C.LA Northern Colorado 1-1 U. C. Riverside Claremont College 1-1 Norther Maizona 8-8 U.C.LA Northern Colorado 1-1 U. C. Riverside Claremont College 1-1 Northern Colorado 1-1 U. C. Riverside Colorado 1-3 Occidental College 6-1 United Brethern United Brethern United Brethern 1-1 Urah State 1-1 Urah St						9-0	
Cal Lutheran         4-0         Marshall         0-0         SWephen F. Austin           Cal Poly San Luis Obispo         7-9         Miami- Ohio         0-1         S.W. Texas State           Cal Poly San Luis Obispo         7-9         Milmir Ohio         0-1         S.W. Texas State           Cal State Bakesfield         2-2         Military Teams         21-34         Tabor College           Cal State Dominguez Hills         12-2         Missouri-Kansas City         1-0         Taylor University           Cal State Hayward         6-2         Montana, U.of         3-2         Texas           Cal State Los Angeles         6-9         Montana, U.of         3-2         Texas           Cal State Morthridge         16-12         Nevada (Las Vegas), U.of         0-1         Texas-El Paso           Cal State Morthridge         16-12         Nevada Southern         3-4         Toledo, U.of           Carnoll College         2-2         New Mexico, U.of         2-1         Transitis           Carnoll College         2-2         New Mexico, Highlands         1-0         Troy State           Central Michigan         1-0         North Park         0-1         U.C. Barroll           Chaminade College         16-10         North Park						2-0	
Cal Poly Pomona   13-19						1-3	
Cal Poly San Luis Obispo Cal State Bakersfield 2.2 Military Teams 21-34 Tabor College Cal State Dominguez Hills Cal State Euglierton 12-14 Missouri-Kansas City 1-0 Talyoc College Cal State Hayward 6-2 Missouri-Kansas City 1-10 Talyoc University Cal State Hayward 6-2 Montana State 2-5 Teanses-Martin 1-2-14 Montana State 2-5 Teanses-Martin 1-2-2 Cal State Long Beach Cal State Long Beach Cal State Long Beach Cal State Monterey Bay 0-0 Nebraska Wesleyan Cal State Indenterey Bay Cal State State Morthridge Cal State Montrery Bay Cal State State Morthridge Cal State Morthridge Cal State State Morthridge Cal State State Morthridge Cal State State Morthridge Cal State Morthridge Cal State State Morthridge Cal State Morthridge Cal State State Morthridge Cal State Mort						1-2	
Cal State Dominquez Hills         2-2         Military Teams         21-34         Tabor College           Cal State Fullerton         12-14         Monmouth U,(NJ)         1-0         Table College           Cal State Hayward         6-2         Montana State         2-5         Tenessee-Martin           Cal State Long Beach         6-9         Mont Marty College         1-0         Texas           Cal State Long Beach         6-9         Mont Marty College         1-0         Texas - Texas           Cal State Monterey Bay         0-0         Nebraska Wesleyan         1-0         Texas - Fell Paso           Cal State Monterey Bay         16-12         Nevada (las Vegas), U. of         3-10         Texas - San Antonio           Cal State Monterey Bay         16-12         Nevada (las Vegas), U. of         3-10         Texas - San Antonio           Cal State Stanislaus         2-1         New Ada (Suchern         3-4         Tollodo, U. of           Cal State Stanislaus         1-0         New Mexico, U. of         2-1         Trinity (Texas)           Carroll College         2-2         New Mexico, U. of         2-1         Trinity (Texas)           Carroll College         1-0         North Park         0-1         U.C. Berkeley           Centenary						1-2	
Cal State Dominguez Hills 12-14 Montana State 12-15 Montana State 12-16 Montana State 12-16 Montana State 12-17 Montana State 12-18 Montana State 12-19 Montana State						0-1	
Cal State Fullerton Cal State Hayward 6-2 Montana State 6-2 Montana State 2-5 Tennessee-Martin Cal State Long Beach Cal State Shapeles 8-9 Mount Marty College 1-0 Texas-Flaso Cal State Monterey Bay Cal State Monterey Bay Cal State Monterey Bay Cal State Monterey Bay Cal State Stanislaus 2-1 Nevada (Ravegas), U. of Cal State Stanislaus 2-1 Nevada (Reno), U. of Campbell 2-0 Nevada Southern 3-10 Texas San Antonio Campbell Canislus 1-0 New Mexico, U. of Carroll College 2-2 New Mexico Highlands 1-0 North Park Central Michigan 1-0 North Park 0-1 U.C. Davis Chaminade College 1-0 North Park 0-1 U.C. Davis Chaminade College 1-0 Northern Arizona 1-1 U.C. Carves Chaman College 1-0 Northern Arizona 1-1 U.C. San Diego Cleveland State 0-1 Oklahad 0-1 U.C. San Diego Cleveland State 0-1 Oklaham 0-1 U.S. Naval Academy Creighton 1-3 Okicehnal College 1-0 Northern 1-0 Oklaham 0-1 U.S. Naval Academy Creighton 1-3 Oklahama 0-1 U.S. Naval Academy Creighton 1-3 Phoenix AAU Davis Naval Academy Creighton 1-3 Phoenix AAU Davis Naval Academy Creighton 1-4 Parific Lutheran 1-0 Parific Lutheran 1-0 Parific Lutheran 1-0 Protland State 1-0 Protland State 1-0 Protland Navarene 1-1 Washington State 1-1 Parific Lutheran 1-2 Western Michigan Eastern Michigan 2-7 Puget Sound 4-1 Western Michigan Finical ARM 1-0 Protland, U. of Perper Ovacific (A)  Garnad Callege 1-1 Protland, U. of Perper Ovacific (A)  Garnad Callege 1-1 Protland, U. of Perper Ovacific (A)  Grand Canyon College 1-1 St. Mary's (IM) 1-1 Valver 1-1 Valve						1-0	
Cal State Long Beach 6-9 Montana State 2-5 Tennessee-Martin Cal State Los Angeles 6-9 Montana, U. of 3-2 Texas Cal State Monterey Bay 0-0 Nebraska Wesleyan 1-0 Texas-Arlington Texas-Cal State Monterey Bay 0-0 Nebraska Wesleyan 1-0 Texas-San Antonio Texas-San Antonio Cal State Stanislaus 2-1 Newada (Reno), U. of 3-10 Texas-San Antonio Cal State Stanislaus 2-1 Newada (Reno), U. of 3-10 Texas-San Antonio Calloge 1-0 Newada Southern 3-4 Toledo, U. of Texas-San Antonio Canislus 1-0 New Mexico, U. of 3-10 Texas-San Antonio Canislus 1-0 New Mexico, U. of 3-10 Texas-San Antonio Canislus 1-0 New Mexico, U. of 3-10 Texas Sech 1-0 North Park 1-0 North Park 1-1 New Orleans 1-0 U. C. Berkeley U. C. Centenary 1-1 New Orleans 1-0 U. C. Davis U.C. Berkeley U.C. Antonio College 1-0 North Park 1-1 U.C. Davis U.C. Invine Chicago State 1-0 Northern Colorado 1-1 U.C. Davis U.C. Antonio Callege 1-0 Northern Colorado 1-1 U.C. San Diego Cleveland State 1-0 Northern Colorado 1-1 U.C. San Diego U.C. San Diego Colorado 1-3 Occidental College 6-1 United Brethren U.C. Colorado 1-3 Olivet Nazarene 1-0 U.S. Instranational U.C. Concordal University 3-0 Olivet Nazarene 1-0 U.S. Instranational U.C. Concordal University 3-0 Olivet Nazarene 1-0 U.S. Naval Academy U.C. Santa Barbara United Brethren U.C. Davis U.C. Santa Barbara United Bre						0-1 1-0	
Cal State Lońg Beach Cal State Loń Angeles 8-9 Mount Marty College Cal State Monterey Bay Cal State Stanislaus 2-1 Nevada (Ravegas), U. of Campbell Canisus 1-0 Nevada (Reno), U. of Campbell Canisus 1-0 New Mexico, U. of Carroll College Carroll College Carroll College Centerary 1-1 New Orleans Central Michigan Chaminade College 1-0 North Park Claremont College 1-1 Notre Dame 1-2 U.C. San Diego Cleveland State 0-1 Oalkland 0-1 U.C. San Diego Cleveland State 0-1 Oalkland 0-1 U.C. San Diego Cleveland State 0-1 Oalkland 0-1 U.S. San Diego Colorado 0-1-3 Occidental College 6-1 United Brethren Colorado 0-1-3 Occidental College 0-1 Ohio University 0-0 U.S. International Concordal University 0-0 U.S. Naval Academy Creighton 1-3 Olivet Nazarene 1-0 UNC-Wilmington Dayton, U. of 0-1 Ora Roberts 1-1 Urah, U. of Dayton, U. of Day						1-0	
Cal State Monterey Bay         0-0         Nebraska Welseyan         1-0         Texas-Plaso           Cal State Northridge         16-12         Nevada (Reno), U. of         0-1         Texas-Plaso           Cal State Stanislaus         2-1         Nevada (Reno), U. of         3-1         Texas-Flaso           Campbell         2-0         Newada Southern         3-4         Toledo, U. of         Tinity (Texas)           Carroll College         2-2         New Mexico, U. of         2-1         Trinity (Texas)           Carroll College         2-2         New Mexico, U. of         2-1         Trinity (Texas)           Central Michigan         1-0         North Park         0-1         U.C. Davis           Chaminade College         1-0         North Park         0-1         U.C. Davis           Chapman College         1-0         Northern Arizona         8-8         U.C. A           Chicago State         1-0         Northern Colorado         1-1         U.C. San Diego           Cleveland State         0-1         Oakland         0-1         U.C. San Diego           Cleveland State         0-1         Oakland         0-1         U.C. San Diego           Clumbia         2-0         Ohio-Northern         1-0         U.S					N C 2 3 1 1 2 2 5 7 7 7 1 2 1 2 1 2 1 2 1 2 1 2 1 2 1 2 1	1-1	
Cal State Monterey Bay         0-0         Nebraska Wesleyan         1-0         Texas-5 Paso           Cal State Stanislaus         2-1         Nevada (Reno), U. of         3-10         Texas Tech           Campbell         2-0         Nevada Gouthern         3-4         Toledo, U. of           Campbell         2-0         New Mexico, U. of         2-1         Trinity (Texas)           Carroll College         2-2         New Mexico, Highlands         1-0         Troy State           Central Michigan         1-0         North Park         0-1         U.C. Berkeley           Central Michigan         1-0         North Park         0-1         U.C. Davis           Chamma College         1-0         Northern Arizona         8-1         U.C. Davis           Chamma College         1-0         Northern Arizona         8-1         U.C. Riverside           Claremont College         1-1         Northern Arizona         8-1         U.C. San Diego           Cleveland State         0-1         Oakland         0-1         U.C. San Diego           Cleveland State         0-1         Ordical College         6-1         United Brethren           Colorado         1-3         Occidental College         6-1         United Brethren <td></td> <td></td> <td></td> <td></td> <td></td> <td>1-2</td>						1-2	
Cal State Northridge         16-12         Nevada (Rano), U. of         3-1         Texas San Antonio           Cal State Stanislaus         2-1         Nevada (Reno), U. of         3-1         Toledo, U. of           Campbell         2-0         New Mexico, U. of         2-1         Trinity (Texas)           Carroll College         2-2         New Mexico, Highlands         1-0         Troy State           Centenary         1-1         New Orleans         1-0         U.C. Berkeley           Central Michigan         1-0         North Park         0-1         U.C. Davis           Chaminade College         1-0         North Park         0-1         U.C. Davis           Chapman College         16-10         Northern Arizona         8-8         U.C.A           Chicago State         1-0         Northern Colorado         1-1         U.C. San Diego           Cleveland State         0-1         Oakland         0-1         U.C. San Diego           Cleveland State         0-1         Oakland         0-1         U.C. San Diego           Cleveland State         0-1         Ohio-Northern         1-0         U.S. International           Columbia         2-0         Ohio-Northern         1-0         U.S. International <t< td=""><td>Cal State Monterey Bay</td><td>0-0</td><td>Nebraska Wesleyan</td><td></td><td></td><td>0-1</td></t<>	Cal State Monterey Bay	0-0	Nebraska Wesleyan			0-1	
Cal State Stanislaus         2-1         Nevada (Reno), U. of         3-10         Texas Tech           Campbell         2-0         New Mexico, U. of         2-1         Trinity (Texas)           Carroll College         2-2         New Mexico, U. of         2-1         Trinity (Texas)           Carroll College         2-2         New Mexico, U. of         2-1         Trinity (Texas)           Central Michigan         1-0         North Park         0-1         U.C. Berkeley           Central Michigan         1-0         North Park         0-1         U.C. Davis           Chapman College         16-10         Northern Colorado         1-1         U.C. San Chego           Chicago State         1-0         Northern Colorado         1-1         U.C. San Diego           Claremont College         1-1         Notre Dame         1-2         U.C. Santa Barbara           Colorado         1-3         Occidental College         6-1         United Brethren           Colorado         1-3         Occidental College         6-1         United Brethren           Coppin State         0-1         Ohio Northern         1-0         US. Canta Barbara           Corpidat University         3-0         Oklahoma         0-1         U.S. Naval Academ	Cal State Northridge	16-12				0-2	
Carroll College	Cal State Stanislaus	2-1		3-10		1-1	
Carroll College			Nevada Southern	3-4	Toledo, U. of	0-1	
Centelarary         1-1         New Orleans         0-1         U.C. Davis           Central Michigan         1-0         North Texas         1-2         U.C. Davis           Chaminade College         16-10         Northern Arizona         8-8         U.C. Irvine           Chapman College         16-10         Northern Colorado         1-1         U.C. Riverside           Claremont College         1-1         Notre Dame         1-2         U.C. San Diego           Cleveland State         0-1         Oakland         0-1         U.C. San Diego           Colorado         1-3         Occidental College         6-1         United Brethren           Colorado         1-3         Occidental College         6-1         United Brethren           Coppin State         0-1         Ohio-Northern         1-0         USC           Coppin State         0-1         Ohio University         0-0         U.S. International           Concordia University         3-0         Oklahoma         0-1         U.S. Naval Academy           Creighton         1-3         Olivet Nazarene         1-0         UNC-Wilmington           Dayton, U. of         0-1         Oral Roberts         1-1         Utah, U.G           Denver, U. of </td <td></td> <td></td> <td></td> <td>2-1</td> <td></td> <td>1-2</td>				2-1		1-2	
Central Michigan					Troy State	1-0	
Chaminade College         1-0         North Texas         1-2         U.C. Irvine           Chapman College         16-10         Northern Arizona         8-8         U.C.A           Chicago State         1-0         Northern Colorado         1-1         U.C. San Diego           Claremont College         1-1         Notre Dame         1-2         U.C. San Diego           Cleveland State         0-1         Oakland         0-1         U.C. San Barbara           Colorado         1-3         Occidental College         6-1         United Brethren           Colorado         1-3         Occidental College         6-1         United Brethren           Coloradi University         0-0         0-1         U.S. International           Concordia University         3-0         Oklahoma         0-1         U.S. International           <						1-2	
Chapman College         16-10         Northern Arizona         8-8         UCLA           Chicago State         1-0         Northern Colorado         1-1         U.C. San Diego           Cleveland State         0-1         Oakland         0-1         U.C. San Diego           Colorado         1-3         Occidental College         6-1         United Brethren           Columbia         2-0         Ohio-Northern         1-0         USC           Coppin State         0-1         Ohio University         0-0         U.S. International           Concordia University         3-0         Oklahoma         0-1         U.S. Naval Academy           Creighton         1-3         Olivet Nazarene         1-0         UNC-Wilmington           Dayton, U. of         0-1         Oral Roberts         1-1         Utah, U. of           Denver, U. of         0-1         Oregon State         1-1         Utah State           Daane College         1-0         Pacific, U. of         2-3         Washington, U. of           Drake         1-1         Pacific Lutheran         1-0         Washington State           Eastern Michigan         1-0         Pepperdine         27-52         Weber State           Eastern Montana				7		3-1	
Chicago State						13-10	
Claremont College						1-2	
Cleveland State						15-6	
Colorado         1-3         Occidental College         6-1         United Brethren           Columbia         2-0         Ohio-Northern         1-0         USC           Coppin State         0-1         Ohio University         0-0         U.S. International           Concordia University         3-0         Oklahoma         0-1         U.S. Naval Academy           Creighton         1-3         Olivet Nazarene         1-0         UNC-Wilmington           Dayton, U. of         0-1         Oral Roberts         1-1         Utah, U. of           Denver, U. of         0-1         Oregon State         1-1         Utah State           Doane College         1-0         Pacific, U. of         2-3         Washington, U. of           Drake         1-1         Pacific, U. of         2-3         Washington, U. of           Eastern Michigan         1-0         Pepperdine         27-52         Weber State           Eastern Mashington         6-0         Point Loma Nazarene         8-7         Western Illinois           Eastern Washington         6-0         Point Loma Nazarene         8-7         Western Kentucky           Florida Tech         0-1         Portland, U. of         4-1         Western New Mexico					U.C. San Diego	19-1 7-13	
Columbia         2-0         Ohio-Northern         1-0         USC           Coppin State         0-1         Ohio University         0-0         U.S. International           Concordia University         3-0         Oklahoma         0-1         U.S. Inval Academy           Creighton         1-3         Olivet Nazarene         1-0         UNC-Wilmington           Dayton, U. of         0-1         Oral Roberts         1-1         Utah, U. of           Denver, U. of         0-1         Oregon State         1-1         Utah, U. of           Dane College         1-0         Pacific, U. of         2-3         Washington, U. of           Drake         1-1         Pacific Lutheran         1-0         Washington Ostate           Eastern Michigan         1-0         Pepperdine         27-52         Weber State           Eastern Montana         1-3         Phoenix AAU         1-0         Western Illinois           Eastern Washington         6-0         Point Loma Nazarene         8-7         Western Kentucky           Elon College         1-0         Pomona-Pitzer         4-1         Western Michigan           Florida Agèm         1-0         Portland State         4-1         Western New Mexico           Flo						2-0	
Coppin State         0-1         Ohio University         0-0         U.S. International           Concordia University         3-0         Oklahoma         0-1         U.S. Naval Academy           Creighton         1-3         Olivet Nazarene         1-0         UNC-Wilmington           Dayton, U. of         0-1         Oral Roberts         1-1         Utah, U. of           Denver, U. of         0-1         Oregon State         1-1         Utah State           Doane College         1-0         Pacific, U. of         2-3         Washington, U. of           Drake         1-1         Pacific, U. of         2-3         Washington, U. of           Eastern Michigan         1-0         Pepperdine         27-52         Weber State           Eastern Montana         1-3         Phoenix AAU         1-0         Western Illinois           Eastern Washington         6-0         Point Loma Nazarene         8-7         Western Kentucky           Elon College         1-0         Pomona-Pitzer         4-1         Western Mexico           Florida A&M         1-0         Portland State         4-1         Western Nichigan           Florida Tech         0-1         Portland, U. of         40-22         Western Washington				1,500		0-3	
Concordia University Creighton Dayton, U. of Denver, U. of Denver, U. of Doane College	Coppin State					26-13	
Creighton   1-3   Olivet Nazarene   1-0   UNC-Wilmington   Dayton, U. of   O-1   Oral Roberts   1-1   Utah, U. of   Utah, U. of   Denver, U. of   O-1   Oregon State   1-1   Utah State   Doane College   1-0   Pacific, U. of   2-3   Washington, U. of   Drake   1-1   Pacific Lutheran   1-0   Washington State   Eastern Michigan   1-0   Pepperdine   27-52   Weber State   Eastern Montana   1-3   Phoenix AAU   1-0   Western Illinois   Eastern Washington   6-0   Point Loma Nazarene   8-7   Western Kentucky   Elon College   1-0   Pomona-Pitzer   4-1   Western Michigan   Florida A&M   1-0   Portland State   4-1   Western New Mexico   Florida Tech   0-1   Portland, U. of   40-22   Western Washington   Fresno-Pacific   1-0   Princeton   0-1   Westmar   Fresno State   2-7   Puget Sound   4-1   Westmart   Florida Tech   1-0   Purdue   0-1   Westmart   Fresno State   2-7   Puget Sound   4-1   Westminster (UT)   Fresno State   2-0   Purdue   0-1   Westmont College   George Washington   0-1   Rep. of China (Taiwan)   1-0   Whittier College   George Washington   0-1   Rep. of China (Taiwan)   1-0   Winthrop   Gonzaga   20-50   Rice   1-1   Winthrop   Richmond   1-0   Wisconsin-Milwaukee   Hawaii, U. of   4-1   St. Francis (N.Y.)   1-0   Wyoming   Hawaii, U. of   4-1   St. Joseph's (NM)   2-0   Yale   Youngstown State   Idaho, U. of   1-3   St. Mary's (CA)   32-30   Youngstown State   Idaho, U. of   Idaho State   3-0   St. Mary's (CA)   32-30   Idaho State   1-0   St. Joseph's (NM)   1-0   Idaho State   1-0   St. Thomas College   1-0   St. Thomas Coll	Concordia University	3-0		0-1		1-0	
Denver, U. of Doane College         0-1 1-0 1-0 Pacific, U. of Pacific, U. of Doane College         1-1 1-0 Pacific Lutheran         1-1 1-0 1-0 Pacific Lutheran         1-1 1-0 1-0 Pacific Lutheran         1-0 1-0 1-0 Pacific Lutheran         Washington, U. of Washington, U. of Western Mindions           Eastern Michigan         1-0 1-0 Pepperdine         27-52 27-52 Weber State         Weber State           Eastern Woshington         6-0 Point Loma Nazarene         8-7 4-1         Western Kentucky           Elon College         1-0 Pomona-Pitzer         4-1 4-1         Western Kentucky           Florida A&M         1-0 Portland State         4-1 4-1         Western New Mexico           Florida Tech Fresno-Pacific         1-0 Portland, U. of         40-22 4-1 4-2 4-1         Western Washington           Fresno-Pacific         1-0 Princeton         0-1 4-1 4-1 4-1 4-1 4-1 4-1 4-1 4-1 4-1 4	Creighton	1-3	Olivet Nazarene	1-0		1-0	
Doane College 1-0 Pacific, U. of 2-3 Washington, U. of Drake 1-1 Pacific Lutheran 1-0 Washington State Eastern Michigan 1-0 Pepperdine 27-52 Weber State Eastern Montana 1-3 Phoenix AAU 1-0 Western Illinois Eastern Washington 6-0 Point Loma Nazarene 8-7 Western Kentucky Elon College 1-0 Pomona-Pitzer 4-1 Western Michigan Florida A&M 1-0 Portland State 4-1 Western New Mexico Florida Tech 0-1 Portland, U. of 40-22 Western New Mexico Firesno-Pacific 1-0 Princeton 0-1 Westmar Fresno-Pacific 1-0 Princeton 0-1 Westmar Fresno-State 2-7 Puget Sound 4-1 Westmont College Gannon College 1-0 Redlands, U. of 3-1 Whittier College George Washington 0-1 Rep. of China (Taiwan) 1-0 Wistmont College George Washington 0-1 Rep. of China (Taiwan) 1-0 Wistmont Mithrop Gonzaga 20-50 Rice 1-1 Winthrop Gonzaga 1-1 Winthrop Gonzaga 1-1 St. Francis (N.Y.) 1-0 Wyoming Hawaii, U. of (Hilo) 1-0 St. John's 0-1 Xavier Holy Names College 1-0 St. Mary's (CA) 32-30 Youngstown State Illinois-Chicago 0-0 St. Thomas College 1-0 Et Xavier College Illinois (Chicago Circle) 1-0 St. Xavier College 1-0 Illinois-Chicago II-0 St. Xavier College 1-0 St. Mary's (NM) 1-0 Illinois-Chicago II-0 St. Xavier College 1-0 St. Xavier College II-0 St. Xavier College II			Oral Roberts	1-1		1-3	
Drake Eastern Michigan Eastern Montana Eastern Montana Eastern Washington Eoro College 1-0 Pomona-Pitzer Florida A&M 1-0 Portland State Florida Tech Portland, U. of Portlan						0-2	
Eastern Michigan Eastern Montana Eastern Montana Eastern Washington Eastern Washington Eor College Eastern Washington Eastern Washington Eor College E						1-1	
Eastern Montana Eastern Washington Eor College Florida A&M Florida Tech Fresno-Pacific Furman Gannon College George Washington Gonzaga Grand Canyon College Hawaii, U. of Hofstra Holl Names College Holl A&A Holl Alban Holl Names College Holl A&A Holl Aban Holl Names College Hall Aban Holl Names College Hall Aban Holl Names College Hall						1-1	
Eastern Washington Elon College Elon College Florida A&M Florida A&M Florida Tech Florida Tech Fresno-Pacific Fresno-Pacific Fresno State Florida Sate Florida Sate Florida Sate Florida Sate Florida Sate Florida Tech Fresno-Pacific Fresno-Pacific Fresno State Fresno State Florida Sate Florida Sate Fresno State Fresno						1-3	
Elon College Florida A&M Florida A&M Florida Tech Fresno-Pacific Fresno-State Florida Tech Furman Florida College Gannon College Gannon College Grand Canyon College Hawaii, U. of Hofstra Holy Names College Holy Names Colle						2-0	
Florida A&M Florida Tech Florida Tech Fresno-Pacific Fresno State Florida Tech Florida Tech Fresno State Florida Tech Fresno State Fresno State Furman Furman Furman Florida Tech Furman	Flon College				Western Kentucky	1-1	
Florida Tech	Florida A&M					0-0 1-0	
Fresno-Pacific         1-0         Princeton         0-1         Westmar           Fresno State         2-7         Puget Sound         4-1         Westminster (UT)           Furman         2-0         Purdue         0-1         Westmont College           Gannon College         1-0         Redlands, U. of         3-1         Whittier College           George Washington         0-1         Rep. of China (Taiwan)         1-0         Whitworth           Gonzaga         20-50         Rice         1-1         Winthrop           Grand Canyon College         8-10         Richmond         1-0         Wisconsin-Milwaukee           Hawaii, U. of         4-1         St. Francis (N.Y.)         1-0         Wyoming           Hawaii, U. of (Hilo)         1-0         St. John's         0-1         Xavier           Holy Names College         1-0         St. Mary's (NM)         2-0         Yale           Holy Names College         1-0         St. Mary's (NM)         1-0           Idaho, U. of         1-3         St. Mary's (NM)         1-0           Idaho State         3-0         St. Peter's (NJ)         1-0           Illinois (Chicago Circle)         1-0         St. Xavier College         2-0 <t< td=""><td>Florida Tech</td><td></td><td></td><td></td><td></td><td>1-2</td></t<>	Florida Tech					1-2	
Fresno State         2-7         Puget Sound         4-1         Westminster (UT)           Furman         2-0         Purdue         0-1         Westmont College           Gannon College         1-0         Redlands, U. of         3-1         Whittier College           George Washington         0-1         Rep. of China (Taiwan)         1-0         Whitworth           Gonzaga         20-50         Rice         1-1         Winthrop           Grand Canyon College         8-10         Richmond         1-0         Wisconsin-Milwaukee           Hawaii, U. of         4-1         St. Francis (N.Y.)         1-0         Wyoming           Hawaii, U. of (Hilo)         1-0         St. Joseph's (NM)         2-0         Yale           Holy Names College         1-0         St. Mary's (CA)         32-30         Youngstown State           Idaho, U. of         1-3         St. Mary's (NM)         1-0           Idaho State         3-0         St. Peter's (NJ)         1-0           Illinois (Chicago Circle)         1-0         St. Xavier College         2-0           Illinois (Chicago Circle)         1-0         St. Xavier College         2-0						1-0	
Furman         2-0         Purdue         0-1         Westmont College           Gannon College         1-0         Redlands, U. of         3-1         Whittier College           George Washington         0-1         Rep. of China (Taiwan)         1-0         Whitworth           Gonzaga         20-50         Rice         1-1         Winthrop           Grand Canyon College         8-10         Richmond         1-0         Wisconsin-Milwaukee           Hawaii, U. of         4-1         St. Francis (N.Y.)         1-0         Wyoming           Hawaii, U. of (Hilo)         1-0         St. Joseph's (NM)         2-0         Yale           Holy Names College         1-0         St. Mary's (CA)         32-30         Youngstown State           Idaho, U. of         1-3         St. Mary's (NM)         1-0           Idaho State         3-0         St. Peter's (NJ)         1-0           Illinois-Chicago         0-0         St. Thomas College         2-0           Illinois (Chicago Circle)         1-0         St. Xavier College         1-0	Fresno State					1-0	
Gannon College         1-0         Redlands, U. of         3-1         Whittier College           George Washington         0-1         Rep. of China (Taiwan)         1-0         Whitworth           Gonzaga         20-50         Rice         1-1         Winthrop           Grand Canyon College         8-10         Richmond         1-0         Wisconsin-Milwaukee           Hawaii, U. of         4-1         St. Francis (N.Y.)         1-0         Wyoming           Hawaii, U. of (Hilo)         1-0         St. Joseph's (NM)         2-0         Yale           Holy Names College         1-0         St. Mary's (CA)         32-30         Youngstown State           Idaho, U. of         1-3         St. Mary's (NM)         1-0           Idaho State         3-0         St. Peter's (NJ)         1-0           Illinois-Chicago         0-0         St. Thomas College         2-0           Illinois (Chicago Circle)         1-0         St. Xavier College         1-0	Furman					1-7	
Gonzaga         20-50         Rice         1-1         Winthrop           Grand Canyon College         8-10         Richmond         1-0         Wisconsin-Milwaukee           Hawaii, U. of         4-1         St. Francis (N.Y.)         1-0         Wyoming           Hawaii, U. of (Hilo)         1-0         St. John's         0-1         Xavier           Hofstra         1-0         St. Joseph's (NM)         2-0         Yale           Holy Names College         1-0         St. Mary's (CA)         32-30         Youngstown State           Idaho, U. of         1-3         St. Mary's (NM)         1-0           Idaho State         3-0         St. Peter's (NJ)         1-0           Illinois-Chicago         0-0         St. Thomas College         2-0           Illinois (Chicago Circle)         1-0         St. Xavier College         1-0		1-0	Redlands, U. of	3-1		5-19	
Grand Canyon College         8-10         Richmond         1-0         Wisconsin-Milwaukee           Hawaii, U. of         4-1         St. Francis (N.Y.)         1-0         Wyoming           Hawaii, U. of (Hilo)         1-0         St. John's         0-1         Xavier           Hofstra         1-0         St. Joseph's (NM)         2-0         Yale           Holy Names College         1-0         St. Mary's (CA)         32-30         Youngstown State           Idaho, U. of         1-3         St. Mary's (NM)         1-0           Idaho State         3-0         St. Peter's (NJ)         1-0           Illinois-Chicago         0-0         St. Thomas College         2-0           Illinois (Chicago Circle)         1-0         St. Xavier College         1-0			Rep. of China (Taiwan)			1-0	
Hawaii, U. of Hawaii, U. of (Hilo)       4-1       St. Francis (N.Y.)       1-0       Wyoming         Hofstra       1-0       St. Jone's       0-1       Xavier         Holy Names College       1-0       St. Joseph's (NM)       2-0       Yale         Holy Names College       1-0       St. Mary's (CA)       32-30       Youngstown State         Idaho, U. of Idaho State       3-0       St. Peter's (NM)       1-0         Illinois-Chicago       0-0       St. Thomas College       2-0         Illinois (Chicago Circle)       1-0       St. Xavier College       1-0						0-1	
Hawaii, U. of (Hilo)       1-0       St. John's       0-1       Xavier         Hofstra       1-0       St. Joseph's (NM)       2-0       Yale         Holy Names College       1-0       St. Mary's (CA)       32-30       Youngstown State         Idaho, U. of       1-3       St. Mary's (NM)       1-0         Idaho State       3-0       St. Peter's (NJ)       1-0         Illinois-Chicago       0-0       St. Thomas College       2-0         Illinois (Chicago Circle)       1-0       St. Xavier College       1-0						0-2	
Hofstra       1-0       St. Joseph's (NM)       2-0       Yale         Holy Names College       1-0       St. Mary's (CA)       32-30       Youngstown State         Idaho, U. of       1-3       St. Mary's (NM)       1-0         Idaho State       3-0       St. Peter's (NJ)       1-0         Illinois-Chicago       0-0       St. Thomas College       2-0         Illinois (Chicago Circle)       1-0       St. Xavier College       1-0						1-0	
Holy Names College 1-0 St. Mary's (CA) 32-30 Youngstown State Idaho, U. of 1-3 St. Mary's (NM) 1-0 Idaho State 3-0 St. Peter's (NJ) 1-0 Illinois-Chicago 0-0 St. Thomas College 2-0 Illinois (Chicago Circle) 1-0 St. Xavier College 1-0						0-0	
Idaho, U. of1-3St. Mary's (NM)1-0Idaho State3-0St. Peter's (NJ)1-0Illinois-Chicago0-0St. Thomas College2-0Illinois (Chicago Circle)1-0St. Xavier College1-0						1-0	
Idaho State 3-0 St. Peter's (NJ) 1-0 Illinois-Chicago 0-0 St. Thomas College 2-0 Illinois (Chicago Circle) 1-0 St. Xavier College 1-0					roungstown State	0-1	
Illinois-Chicago 0-0 St. Thomas College 2-0 Illinois (Chicago Circle) 1-0 St. Xavier College 1-0							
Illinois (Chicago Circle) 1-0 St Xavier College 1-0			St Thomas College				
TO SUMMED CONC.	Illinois (Chicago Circle)						
Illinois Wesleyan 1-0 Sacramento State 4-0	Illinois Wesleyan						
Indiana 0-1 Samford 1-0	Indiana						
lowa State 0-1 San Diego State 17-21	Iowa State						



## THE CAMPUS...











The University of San Diego is an independent Catholic institution of higher education. Founded in 1949, USD is located on 180 acres overlooking Mission Bay, San Diego Harbor and the Pacific Ocean. The campus is named Alcalá Park and is located just 10 minutes from downtown San Diego. The campus was named after a Spanish village near Madrid - Alcala de Henares. Founded by the Greeks as Complutum, the village was later renamed Al Kala (the Castle) by the Moslems. Christians recaptured the village centuries later and founded a university whose buildings became the inspiration for USD's architectural style.

Under the leadership of Mother Rosalie Hill of the Society of the Sacred Heart and Bishop Charles Francis Buddy of the Diocese of San Diego, the University of San Diego began as separate colleges for men and women. The first classes met in 1952; the School of Law opened its doors in 1954. By the late 1960's it became clear that both colleges would benefit from combining academic resources, and in 1972 the University of San Diego became a single coeducational Catholic university.

Now governed by a board of trustees independent from the founding organizations, USD is a Roman Catholic institution that welcomes students, faculty and staff of diverse religions, traditions and remains dedicated to the values originally articulated by Mother Hill and Bishop Buddy. Students choose from more than 60 undergraduate and graduate degree programs in academic divisions including the College of Arts and Sciences and the schools of Business Administration, Leadership and Education Sciences, Law and Nursing and Health Science.

Men aspiring to the Roman Catholic priesthood prepare for their vocation at the St. Francis Center for Priestly Formation.

The USD campus is regarded as one of the most architecturally unique institutions in the country, featuring major buildings designed in an ornamental 16th century Spanish Renaissance style. Since 1984, USD has completed numerous major construction and expansion projects. In 2000 the Jenny Craig Pavilion, a 5,100-seat athletic center, opened its doors as home to USD basketball and volleyball. In 2006, the School of Leadership and Education Sciences opened its new 80,000 square foot building overlooking Mission Bay. The Joan B. Kroc Institute for Peace and Justice opened on the west end of campus, and in 2003 the Donald P. Shiley Center for Science and Technology opened. The Degheri Alumni Center was built in 2002, which is a a three-story, 28,000 square-foot building that was constructed as a home for the alumni family of USD. A five-story Spanish Renaissance parking garage (1,100 spaces) was completed in 1998. A landscaped fountain plaza was finished in the fall of 1995, connecting the entrances of the Immaculata and Hughes Administration Center. In 1992, the university completed the 45,000 square foot Loma Hall, which includes an expanded bookstore, a larger mail center, classrooms and laboratories.

## THE ACADEMICS...

USD enrolls more than 7,600 students who have a choice of more than 60 undergraduate and graduate degree programs. Admission to USD, which consistently ranks among the top schools in the nation, is highly selective. USD received more than 10,000

applications for approximately 1,100 undergraduate openings in Fall of 2007. The class of 2009 entered with a GPA of 3.74 and an average SAT score of 1176.

USD has earned recognition in such publications as the 2006 edition of The Princeton Review annual college guide as being one of the best colleges in the United States. The Princeton Review recently included USD as one of the nation's most socially conscious institutions in its book, Colleges with a Conscience: 81 Great Schools with Outstanding Community Involvement.

USD in 2003, joined the elite company of Phi Beta Kappa, the nations oldest honor society. Nationwide, only about 10 percent of all colleges and



universities have Phi Beta Kappa chapters. USD was granted membership to the Mortar Board National Honor Society in 2000.

In 2003, USD welcomed the addition of the 150,000-square-foot Donald P. Shiley Center for Science and Technology building, which provides an interdisciplinary science facility serving every USD student as he or she completes science course requirements.

The Joan B. Kroc Institute for Peace and Justice, opened in 2001, is one of 10 comprehensive

peace centers nationwide with facilities for major international peace efforts.



#### **Notable USD Graduates**

#### Steve Altman (1986)

President Qualcomm, Inc. 2004 Author E. Hughes Career Achievement Award Recipient

#### Bill Bavasi (1980)

General Manager of the Seattle Mariners

#### Bernie Bickerstaff (1968)

Former NBA head coach. Coached with the Denver Nuggets, Seattle Sonics and Charlotte Bobcats

#### Mike Brown (1992)

Cleveland Cavaliers, Head Coach

#### Brady Clark (1996)

Outfielder, San Diego Padres

#### Alison Cox (2001)

Medalist in the Olympics-Women's Rowing

#### Theo Epstein (2000)

General Manager of the Boston Red Sox

#### Andrew Firestone (1998)

Reality TV Star - The Bachelor

#### John Redmond (1980)

President and CEO of the MGM Grand Resorts

#### John Shaw (1973)

President of the Saint Louis Rams

#### Juan Vargas (1983)

California State Assembly

## SAN DIEGO, CALIFORNIA...











San Diego is truly "America's Finest City." A modern metropolis (second largest in California) and a popular year-round resort, San Diego spreads from the coast to the desert, including cliffs, mesas, hills, canyons and valleys. San Diego also surrounds one of California's greatest natural harbors which has been a dominant factor in determining the city's history, economy and development.

Meteorologists claim San Diego as the country's only area with perfect climate. This ideal year-round environment posts an average daytime temperature of 70 degrees, with an annual rainfall average of less than 10 inches. Most days are sunny, with humidity generally low, even in the summer. The climate, attractive setting and recreational facilities make San Diego "America's Finest City."

The city has mostly avoided the evils of urban sprawl, which has allowed its downtown to remain vi-

brant, especially the Gaslamp Quarter. San Diego is also home to the world-famous San Diego Zoo as well as Sea World. The city is great for families, but for those without kids, there is a lot to do as well.

San Diego is home to a number of military bases, primarily due to its location. In 1941, after the Pearl Harbor attacks, the U.S. established the head-quarters of the Pacific Fleet in San Diego, and the city is now home to the largest air naval station on the west coast.

Unlike many cities, San Diego's airport is right next to downtown, increasing its convenience even more. It is hard to believe that San Diego is the nation's sixth-largest city, it just retains a small town feel.

According to Sports Illustrated, "For sheer numbers of participants, diversity of pursuits of involvement, San Diego must rank as the sports fitness capital of the U.S." Sports are a major feature of the San Diego lifestyle. One can sail, swim, surf, scuba dive, snorkel, wind-surf

on 70 miles of public beach or golf at any of the over 80 golf courses throughout the county. Balboa Park, a 1,158-acre recreation and cultural center, offers 25 tennis courts, two gymnasiums, two municipal golf courses, and one of the nation's finest zoos. Mission Bay Park is a 4,600-acre playground for jogging, fishing, bicycling, tennis, golf, jet skiing and kite flying.

As well as participating in recreational activities, San Diego supports their professional teams -- the NFL Chargers play at Qualcomm Stadium, and the San Diego Padres play at Petco Park. During college football bowl week, San Diego annually hosts the Pacific Life Holiday Bowl in late December. During 1998, Qualcomm Stadium hosted the Super Bowl game between Denver and Green Bay; followed by the World Series between the San Diego Padres and the New York Yankees. The Super Bowl returned to San Diego in 2003. Whatever sporting activity there is, it's here in San Diego -- the sports capital of the U.S.!

## "AMERICA'S FINEST CITY"













Petco Park, Home of the San Diego Padres



Qualcomm Stadium, Home of the San Diego Chargers




### THE JENNY CRAIG PAVILION

With the donation of 10 million dollars by Sid and Jenny Craig, the University of San Diego received the lead gift necessary to proceed with the planning of the 17.5 million dollar Jenny Craig Pavilion. The Jenny Craig Pavilion serves as home to the Torero men's and women's basketball teams as well as the Torero women's volleyball team. The Jenny Craig Pavilion officially opened its doors on Thursday, October 5, 2000 and was instantly recognized as one of the finest collegiate athletic facilities of its size.

The Jenny Craig Pavilion, located at the eastern end of campus between Torero Stadium and Cunningham Baseball Stadium, has a seating capacity of 5,100, a 3,800 square foot fitness center, coaches offices, athletic training facilities, locker rooms, a concession stand and reception room. The arena was constructed, with the university's architectural theme of 16th century Spanish Renaissance, and contains state-of-the-art sound and lighting as well as two Daktronics video boards for spectator comfort.

This is the second home to USD basketball and volleyball teams, and seats twice the number of fans as the university's old Sports Center. Unlike basketball venues that have the scoreboard suspended over the center of the court, forcing some spectators to crane their necks to check the score, the Jenny Craig Pavilion was designed with large scoreboards and video screens on the north and south walls, and smaller scoreboards on the east and west sides.

Other benefits the coaches and administration appreciate are the opportunities to attract television coverage games, host concerts, USD tournaments and special games. The Jenny Craig Pavilion quickly garnered major attention from around the region, as the West Coast Conference selected USD as the site of the 2001, 2002, 2003 and 2008 WCC Basketball Championships, the 2002 California Junior College Basketball Championships, the annual Kiwanis Basketball Tournament, the Darrell Russell Celebrity Charity Basketball game, the 2003 NFL Celebrity Basketball Game, the Official Super Bowl XXXVII Luncheon, and the 2004 Judo National Championships.




## HOME OF THE TOREROS > CAPACITY: 5,100



## JCP UPGRADES

Over the summer in 2007, the men's basketball locker room received several upgrades, including a new big screen plasma television donated to USD by Sony. The Toreros floor also received a new look with updated logos and new floor finish.



#### TORERO ATHLETICS... A TRADITION OF SUCCESS

The University of San Diego has a long history of athletic success since making the jump from Division II to Division I back in 1979. The Toreros joined the West Coast Conference in 1979 and have remained loyal members of the conference ever since. The Toreros field 16 Division I teams with womens' sports including: basketball, cross country, rowing, soccer, softball, swimming, tennis and volleyball. Men's sports include: baseball, basketball, cross country, golf, football, rowing, soccer and tennis.

The Toreros football team competes in the Pioneer Football League; the swimming and diving team compete in the Western Athletic Conference and the softball team competes in the Pacific Coast Softball Conference as the WCC does not sponsor these particular sports.

In the mid to late 1980's, the Torero athletics teams splashed on the national scene placing the small private school from Southern California on the map. In 1984, the Torero men's basketball team made its debut in the national spotlight winning the WCC Championship and making its inaugural appearance in the NCAA tournament. Three years later, the men's basketball team would again make an appearance in the NCAA Tournament after once again claiming the WCC championship. The Torero men's basketball team made one more appearance in the field of 64 after pulling off an upset win in the WCC Tournament championship game over heavily favored Gonzaga University in 2003 to receive the conference's automatic bid into the NCAA Tournament.

The success of Torero athletics was not limited to the men's basketball team. Several other teams began to splash on the national scene with the men's tennis program becoming the next athletic program to enter the NCAA postseason. In 1989 and 1990 the men's tennis team dominated the WCC and not only made it into the NCAA postseason, but advanced on to the second round in both seasons. Since then, the men's tennis program has maintained that success making five more appearances into the postseason with trips in 1995, 2003, 2004, 2005 and 2006. In 1990, four-time All-American Jose Luis Noriega enjoyed a lot of success advancing all the way to the quarterfinals in singles play, and in 2005 Pierrick Ysern was the national runner-up in singles play.

The tennis success was not limited to the men, as the Torero women have also seen success in the NCAA postseason, making eight trips to the postseason since the move to Division I in 1979. The women's tennis teams have made appearances from 1989-92, and 1995-99 with the 1989, 1990, 1997 and 1999 squads advancing into the second round. Like the men's program, the women have sent numerous individuals to the postseason with four-time NCAA All-American Zuzana Lesenarova claiming the national championship in 1999, giving USD it's first national championship at the Division I level.

In the early 1990's, Torero athletics began to succeed in other sports as well with arguably the highlight coming in the 1992 season when the men's soccer team became the national runner-up to the University of Virginia. The men's soccer team however was no stranger to the postseason having made it's inaugural appearance in the College Cup Tournament in 1990. Since then the Toreros have made nine more appearances in the postseason, advancing to the second round three times.

In 1993, the women's volleyball team began to make a lot of noise making their inaugural appearance in the postseason. The Toreros have since enjoyed 11 appearances in the postseason with the 2004 and 2006 squads advancing as far as the Sweet 16.

#### **Torero Highlights** Baseball WCC Championships: 2002, 2003, 2007 NCAA Appearances: 2002, 2003, 2006 2007 Men's Basketball WCC Champions: 1984, 1987 WCC Tournament Titles: 2003 NCAA Appearances: 1984, 1987, 2003 Women's Basketball WCC Tournament Titles: 1993, 2000 NCAA Appearances: 1993, 2000 **WNIT Appearances:** 2007 Football PFL Championships: 2005, 2006 Mid Major National Championships 2005, 2006 Men's Golf NCAA Appearances: 2006 Men's Soccer WCC Championships: 1992, 1995, 1998 1999, 2000 NCAA Appearances: 1990, 1992, 1993 1994, 1995, 1998 1999, 2000, 2001 2002, 2003 Women's Soccer NCAA Appearances: 1996,1999,2000 2001, 2002, 2003 2004 Men's Tennis WCC Championships: 1989.1990 NCAA Appearances: 1989, 1990, 1995 2003, 2004, 2005 2006 Women's Tennis NCAA Appearances: 1989, 1990, 1991 1992, 1995, 1996 1997, 1998, 1999 Women's Volleyball WCC Championships: 1998, 1997, 2004 2006 NCAA Appearances: 1993, 1996, 1997 1998, 1999, 2001 2002, 2003, 2004 2005, 2006







In 1993, the women's basketball team had one of its most successful season's in program history as they made their inaugural trip into the NCAA Tournament after claiming the WCC Tournament Championship. The Toreros have since made one more trip to the "Big Dance" in 2000. This was a season in which USD pulled off a major upset in the WCC Championship game against heavily favored and top-seeded Pepperdine University. The Toreros then had their most successful season in program history during the 2006-07 season, eclipsing the 20-win mark, to a program best 21-9 finish, a program-best 2nd place finish in the WCC and a berth into the WNIT.

The Women's soccer program began to enjoy success in the mid 1990's. In 1996 they not only made their inaugural trip the College Cup Tournament, but advanced to the second round. Then from 1999-2004 the women's soccer team was a consistent participant in the postseason with the 1999 and 2004 squads advancing on to the second round.

After the turn of the century, the success of Torero athletics has continued. In 2002 and 2003, the baseball program made its mark in the postseason after capturing back-to-back WCC Championships and advancing to the NCAA Regionals both seasons to become the first baseball team in the Division I era to make the postseason. The baseball team has continued that success in 2006 as they earned their first at-large berth into the NCAA postseason and in 2007 the Toreros reached a program-best No.4 national ranking and a No.8 national seed in the NCAA Regionals after capturing the 2007 WCC crown.

The women's swimming team, which competes in the WAC, has shown recent success as they have sent individuals to the postseason in 2003, 2004 and 2006. In all three seasons Ashley Swart competed for USD in the 400 IM and 200 breast with her highest finish coming in the 2003 season when she placed 11th nationally in the 400 IM.


The USD football team has found recent success as well as they claimed the PFL championship in the 2005 season after posting a program-best 11-1 record. They finished ranked No. 1 in the final Sports Cup Division FCS (formerly I-AA) mid-major poll, and duplicated that record in 2006 for their second consecutive PFL championship and second mid-major national championship.

The USD golf team made its inaugural appearance in the NCAA Postseason in 2006.

### WHAT ABOUT THE NICKNAME?

In 1961, the Most Reverend Bishop Buddy, the founding father of USD, announced that the school's nickname would change from the Pioneers to the Toreros. "The name Toreros is keeping with the friendly relationship which exists between San Diego and Mexico," his excellency said at the time.

Torero comes from the Spanish term toro, the bull, and from the word torear, to fight bulls. All of the contestants in the ring are called toreros. Torero is a general term describing a bullfighter and signifies courage, honor and fidelity. USD student-athletes, like the Torero, represent a willingness to stand alone in the ring and accept the challenge.







### USD ATHLETIC FACILITIES

#### The Jenny Craig Pavilion

The Jenny Craig Pavilion serves as home to the Toreros men's and women's basketball teams as well as the women's volleyball team. This 17.5 million dollar area has a seating capacity of 5,100 as has quickly garnered major attention from around the region, and the West Coast Conference selected USD as the site of the 2001, 2002 and 2003 WCC Basketball Championships, it has hosted the 2002 California Junior College Basketball Championships, the annual Kiwanis Basketball Tournament, the Darrell Russell Celebrity Charity Basketball game, the 2003 NFL Celebrity Basketball Game, the Official Super Bowl XXXVII Luncheon, and the 2004 Judo National Championships.

#### Cunningham Baseball Stadium


The Cunningham Baseball Stadium serves as the home diamond to the USD Baseball team. Since its inception in 1970, the stadium has undergone several renovations. Prior to the 2003 campaign, the stadium received several significant additions. A "Turf Tech" synthetic grass surface was installed in the foul areas between first and third base. Secondly, a new press box was built at the top of Cunningham Stadium that keeps the central architectural theme of 16th century Spanish Renaissance alive. In addition, a new public address system has been added. The playing surface consists of "Bullseye" Bermuda grass and the dirt portion of the infield is crushed red brick. In 2006 the stadium received a brand new scoreboard.

#### Torero Stadium

Torero Stadium serves as home to both the USD football and soccer programs. The stadium received renovations that were completed in 2001 to host the WUSA San Diego Spirit, with over \$3.5 million dollars spent to enlarge the seating areas and add spectator comforts. Torero stadium capacity is now 7,000. In 2001, the installation of the upgraded lighting system took place, and the final piece of the renovations was a Daktronics video board that plays movie clips and replays, as well as scoreboard information. The playing surface is "Bullseye" Bermuda grass, with soccer dimensions measuring 118 yards x 72 yards, with football conforming to NCAA regulations. In 2006, the field was named the "Walter J. Zabel Field at Torero Stadium."

#### **USD Softball Complex**

The USD Softball Complex serves as the home diamond for the Torero softball team. The playing surface is "Bullseye" Bermuda grass, with the facility also including two batting cages that allow players to work on their hitting skills. A lighted LED Daktronics scoreboard sits over the right field fence and allows fans to be updated on game stats. Stadium seating capacity is 325, and spectators are also comforted by a full-service concessions stand and public facilities. The stadium is also lighted, enabling night games. In addition, a new public address system has been added, as well as a press box down the third base line.












Mechaninal of

IMPOSSIBLE IS NOTHING.

FOREVER SPORT adidas




Standing I-r: Eric Musselman, John Prunty, Chris Carr, Mike Whitmarsh, Anthony Reuss, Steve Krallman, Mario Coronado, Scott Thompson, Joe Fish, Dave McIver, Nils Madden, Randy Brickley, Bill Penfold, Mark Bostic, Al Moscatel. Kneeling I-r: Asst. John Cosentino, Coach Jim Brovelli, Asst. Dave Babcock. Not pictured, Asst. Gus Magee.



Coach Jim Brovelli

#### 1983-84 NCAA TOURNAMENT TEAM

Head Coach Jim Brovelli directed the Toreros to their first NCAA Division I Tournament in 1984. USD, behind the outstanding play of senior forward Mike Whitmarsh, won its first WCC title with a 9-3 mark. The Toreros won their final five league games to finish 2 games ahead of both Santa Clara and Saint Mary's. Whitmarsh averaged 18.8 points per game and the Toreros finished 18-10 overall. Anthony Reuss (11.7 ppg) and Mark Bostic (10.2 ppg) also averaged in double figures. USD faced Princeton in the first round of the NCAA Tournament and dropped a hardfought 65-56 decision at the Palestra in Philadelphia, Pennsylvania.



Mike Whitmarsh




Standing I-r: Craig Cottrell, Mike Haupt, Charlie Wickstrand, Nils Madden, Jim Pelton, Scott Thompson, Steve Krallman, Dondi Bell, Brian Anderson, Mark Manor, Marty Munn. Kneeling I-r: Paul Leonard, Eric Musselman, Danny Means. Coaching Staff included head coach Hank Egan, and assistants Rick Schoenlein, Mike Legarza and Gus Magee.




Coach Hank Egan

#### 1986-87 NCAA TOURNAMENT TEAM

Head Coach Hank Egan directed USD to a program-best 24-6 overall record as the Toreros made their second appearance in the post-season. Senior center Scott Thompson led the team in scoring (15.9 ppg) and rebounding (7.4 rpg) on his way to being named the WCC Player of the Year. The Toreros led the nation in field goal percentage defense (.401), finished 13-1 in league, and also won 14 straight games during the year. Senior starters Nils Madden (11.1), Mark Manor (10.5) and Paul Leonard (10.2) also averaged double figures in a well balanced attack. In the first round of the NCAA Tournament in Indianapolis, Indiana, the Toreros dropped a heart-breaking 62-61 decision to Auburn University.



**Scott Thompson** 



Standing I-r: Mgr. Chris Conlin, Joey Nevin, Alex Nieto, \*Lawrence Maroney, Jason Blair, Abdou Sane, Nick Lewis, Jason Keep, \*Ryan Hegarty, Corey Belser, Derek Stockalper, Mike McGrain, Brett Melton. Sitting I-r: Mgr. Shomari Mclemore, Roy Morris, Matt Delzell, Asst. Sam Scholl, Asst. Steve Flint, Coach Brad Holland, Asst. Brian Fish, Manager James Borrego, Travis Smith, Brad Lechtenberg, Mgr. Sam Conway. \* left team before start of season.



Coach Brad Holland

#### 2002-03 NCAA TOURNAMENT TEAM

Head Coach Brad Holland knew he might have something special with this club when in game two they went on the road and beat No. 14 UCLA at Pauley Pavilion, 86-81 in overtime. That night 6-10 center Jason Keep poured in 30 points and grabbed 16 rebounds. The Toreros would go on to finish 10-4 in the WCC and 18-12 overall, and win their first ever WCC Tournament title with a 72-63 win over Gonzaga in the championship game played in USD's Jenny Craig Pavilion. Seniors Jason Keep (18.0) ppg, 9.1 rpg), Jason Blair (17.1 ppg, 7.4 rpg), Roy Morris (12.3 ppg) and Matt Delzell (team captain) led the way throughout the season. Making its third trip to the Big Dance, USD dropped a tough 77-69 first round decision to Stanford in a contest played in Spokane, Wash.



Jason Keep

### YEAR-BY-YEAR POINTS, REBOUNDS AND ASSISTS LEADERS

Year (NCAA Div. I	Won	Lost	Pct.	Coach	Points Leader (by ave.)	Rebounder Leader (by ave.)	Assist Leader (by ave.)
1955-56	11	15	.420	Fon Johnson	NA	NA	NA
1956-57	13	16	.448	Fon Johnson	Ken Leslie, 392 (13.5)	Paul Reynolds, 349 (12.0)	NA
1957-58	14	11	.560	Bob McCutcheon	Ken Leslie, 421 (16.9)	Paul Reynolds, 289 (13.1)	NA
1958-59	5	18	.217	Les Harvey	Ken Leslie, 361 (15.7)	Bob Maines, 159 (6.9)	NA
1959-60	10	18	.357	Les Harvey		Art Wical, 251 (9.3)	NA
1960-61	11	16	.407	Ken Leslie	Jim Fleming, 436 (15.6)	Russ Cravens, 191 (7.1)	NA
		20	.231	Ed Baron	Jim Fleming, 506 (18.7)	Russ Cravens, 172 (8.6)	NA
1961-62	6	19			Russ Cravens, 265 (13.3)	-   1997 (1997 ) 1997 (1997 ) 1997 (1997 ) 1997 (1997 ) 1997 (1997 ) 1997 (1997 ) 1997 (1997 ) 1997 (1997 ) 1	NA
1962-63	6		.240	Phil Woolpert	Lymond Williams, 328 (13.1)	Russ Cravens, 189 (7.6) Cliff Ashford, 200 (7.6)	NA
1963-64	13	13		Phil Woolpert	Cliff Ashford, 461 (17.7)		NA NA
964-65	15	11	.577	Phil Woolpert	Cliff Ashford, 494 (19.0)	Cliff Ashford, 197 (7.6)	
965-66	17	11	.607	Phil Woolpert	Rick Cabrera, 305 (17.2)	Bernie Bickerstaff, 201 (7.2)	NA
966-67	14	11	.560	Phil Woolpert	Ted Fields, 429 (17.2)	Durel Carpenter, 170 (6.8)	NA
967-68	15	10	.600	Phil Woolpert	Rick Cabrera, 428 (17.1)	Gus Magee, 187 (7.5)	NA
968-69	10	15	.400	Phil Woolpert	Jeff Filzenger, 338 (13.6)	Gus Magee, 344 (14.3)	NA
969-70	14	12	.538	Bernie Bickerstaff	Gus Magee, 359 (14.4)	Gus Magee, 306 (12.2)	NA
970-71	10	14	.417	Bernie Bickerstaff	Oscar Foster, 397 (16.7)	Bob Scotlan, 225 (9.4)	NA
971-72	12	14	.462	Bernie Bickerstaff	Stan Washington, 470 (18.1)	Robert "Pinky" Smith, 290 (11.1)	NA
972-73	19	9	.679	Bernie Bickerstaff		Robert "Pinky" Smith, 292 (10.4)	NA
973-74	16	11	.593	Jim Brovelli	Stan Washington, 519 (19.2)	Neil Traub, 277 (10.3)	NA
974-75	11	15	.423	Jim Brovelli	Neil Traub, 358 (13.8)	Neil Traub, 251 (9.7)	NA
975-76	15	10	.600	Jim Brovelli	Ken Smith, 370 (14.8)	Gary Ely, 158 (6.6)	NA
976-77	20	7	.741	Jim Brovelli	Ron Cole, 333 (13.9)	Buzz Harnett, 223 (8.3)	Eddie Davis, 139 (5.3)
977-78	22	7	.758	Jim Brovelli	Ron Cole, 454 (16.8)	NA	NA
978-79	19	7	.731	Jim Brovelli	Bob Bartholomew, 384 (14.7)	Bob Bartholomew, 236 (9.0)	Mike Stockalper, 90 (3.6)
otals	318	310	.506 (	24 seasons)			
NCAA Div. I							
979-80	6	19	.240	Jim Brovelli	Bob Bartholomew, 386 (15.4)	Bob Bartholomew, 190 (7.6)	Mike Stockalper, 95 (3.8)
980-81	10	16	.385	Jim Brovelli	Bob Bartholomew, 314 (13.7)	Bob Bartholomew, 154 (6.7)	Mike Stockalper, 94 (3.7)
981-82	11	15	.423	Jim Brovelli	Rusty Whitmarsh, 265 (10.2)	Robby Roberts, 124 (5.4)	Rusty Whitmarsh, 74 (2.8)
982-83	12	14	.462	Jim Brovelli	Mike Whitmarsh, 368 (15.3)	Robby Roberts, 221 (8.5)	Richard Davis, 73 (2.8)
983-84	18	10	.643	Jim Brovelli	Mike Whitmarsh, 525 (18.8)	Mike Whitmarsh, 204 (7.3)	Mike Whitmarsh, 169 (6.0)
984-85	16	11	.593	Hank Egan	Anthony Reuss, 340 (12.6)	Reuss/Thompson, 180 (6.7)	Chris Carr, 91 (3.4)
985-86	19	9	.679	Hank Egan	Scott Thompson, 404 (14.4)	Scott Thompson, 203 (7.3)	Paul Leonard, 95 (3.4)
986-87	24	6	.800	Hank Egan	Scott Thompson, 476 (15.9)	Scott Thompson, 222 (7.4)	Paul Leonard, 135 (4.5)
987-88	11	17	.393	Hank Egan	Marty Munn, 405 (14.5)	Marty Munn, 152 (5.4)	Danny Means, 80 (2.8)
988-89	8	20	.286	Hank Egan	Craig Cottrell, 342 (12.2)	Dondi Bell, 165 (5.9)	Wayman Strickland, 69 (2.6)
989-90	16	12	.571	Hank Egan	John Jerome, 540 (19.3)	John Jerome, 225 (8.0)	Wayman Strickland, 169 (6.2
990-91	17	12	.586	Hank Egan	Anthony Thomas, 426 (14.7)	Kelvin Woods, 157 (5.4)	Wayman Strickland, 121 (4.1
991-92	14	14	.500	Hank Egan	Kelvin Woods, 385 (13.8)	Gylan Dottin, 181 (6.5)	Geoff Probst, 91 (3.2)
992-93	13	14	.481	Hank Egan	Gylan Dottin, 340 (13.1)	Gylan Dottin, 175 (6.7)	Geoff Probst, 107 (4.1)
993-94	18	11	.621	Hank Egan	Doug Harris, 418 (14.4)	Brooks Barnhard, 188 (6.5)	Doug Harris, 120 (4.1)
994-95	11	16	.407	Brad Holland Brad Holland	Doug Harris, 465 (17.2)	Brian Bruso, 144 (5.3) Ryan Williams, 148 (5.3)	David Fizdale, (5.8) David Fizdale, 195 (6.9)
995-96	14	14	.500		Brian Miles, 309 (11.4)		
996-97	17	11	.607	Brad Holland	Brian Miles, 409 (14.6)	Brian Bruso, 158 (5.6)	Alex Parker, 111 (3.9)
997-98	14	14	.500	Brad Holland	Brian Miles, 469 (16.8)	Ryan Williams, 177 (6.3)	Brock Jacobsen, 88 (3.1)
998-99	18	9	.667	Brad Holland	Ryan Williams, 424 (15.7)	Ryan Williams, 202 (7.5)	Dana White, 102 (3.7)
999-00	20	9	.690	Brad Holland	Andre Laws, 375 (12.9)	Tyler Field, 206 (7.1)	Dana White, 68 (2.9)
000-01	16	13	.552	Brad Holland	Andre Laws, 299 (10.3)	Tyler Field, 177 (6.1)	Dana White, 86 (2.9)
001-02	16	13	.552	Brad Holland	Andre Laws, 529 (18.2)	Jason Blair, 197 (6.8)	Mike McGrain, 63 (2.8)
002-03	18	12	.600	Brad Holland	Jason Keep, 540 (18.0)	Jason Keep, 274 (9.1)	Matt Delzell, 101 (3.4)
003-04	4	26	.133	Brad Holland	Brice Vounang, 474 (16.9)	Brandon Gay, 169 (7.0)	Mike McGrain, 169 (6.5)
004-05	16	13	.552	Brad Holland	Brandon Gay, 506 (17.4)	Brice Vounang, 218 (7.5)	Ross DeRogatis, 99 (3.4)
005-06	18	12	.600	Brad Holland	Nick Lewis, 529 (17.6)	Corey Belser, 207 (6.9)	Brandon Johnson, 122 (4.0)
006-07	18	14	.562	Brad Holland	Ross DeRogatis, 502 (15.7)	Gyno Pomare, 265 (8.3)	Brandon Johnson, 152 (4.7)
otals	413	376	523 (	28 seasons)		A REMINISTER CONTRACTORY	

# YEAR-BY-YEAR RESULTS

			20.1	. 00							
SE	1979-80 (6-19)	OPP	W-L	69	at Pepperdine	80	L	SD	1984-85 (16-11)	OPP	W-L
93		81	W	53	San Francisco	72	L	78	Missouri Baptist	48	W
		0.75									
58	at SDSU	67	L	78	Santa Clara	68	W	80	Nevada-Reno	75	W
56	at Pacific	81	L	59	at St. Mary's	64	L	65	San Jose State	63	W
97		80	W	48	at Santa Clara	65	Ĺ	53	at SDSU	57	
											L
69	North Park College	72	L	69	at San Francisco	75	L	76	UC Santa Barbara	60	W
76		98	L	61	Pepperdine	63	L	52	Oklahoma State	62	L
86		82	W	80	Loyola Marymount	68	W	63	Idaho	75	L
76	at Portland	98	L	52	at Portland	64	L	53	Pacific	47	W
76		99	L	53				58			
					at Gonzaga	63	L		Illinois State	77	L
73	St. Mary's	83	L	73	St. Mary's	62	W	70	Hardin-Simmons	65	W
73		94	L	1000				47	John Brown Univ.	43	W
		24				12220					
#	at LMU		W	SD	1982-83 (12-14)	OPP	W-L	77	Concordia (NE)	51	W
70	at Pepperdine	63	W	47	Air Force Academy	49	L	54	Northern Arizona	53	W
		90	L								
76				76	No. Arizona (2 ot)	74	W	67	SW Texas State	56	W
75	Air Force Academy	68	W	63	at UC Irvine	79	L	66	SW Baptist Univ.	39	W
57		59	1.	79	St. Thomas (MN)	54	W	50	Pepperdine	60	L
			-								
62	Gonzaga	72	L	75	Doane College (NE)	71	W	45	at Gonzaga	58	L
67	Pepperdine	70	L	45	at SDSU	47	L	68	at Portland	66	W
82		100	L	62	at CS Long Beach	87	L	65	St. Mary's	75	L
73	North Texas State	83	W	56	Texas Tech	53	W	56	Santa Clara	62	L
78	San Francisco	106	L	61	#at San Jose State	66	L	62	at Loyola Marymount	54	W
57	at St. Mary's	78	L	50	Utah State +	65	L	60	at Santa Clara	57	W
66	at Gonzaga	78	L	71	Idaho State +	68	W	61	at St. Mary's	71	L
58		76	L	70	Oklahoma Christian	61	W	61	Portland	57	W
70	Portland	89	L	76	at Nevada-Reno	88	L	58	Gonzaga	43	W
	#denotes forfeit win	-		51							
	#denotes forfeit win				Univ. of Denver	54	L	54	at Pepperdine	57	L
				56	St. Mary's	61	L	64	Loyola Marymount	66	L
SE	1980-81 (10-16)	OPP	W-L	57	Santa Clara	71	L	100000			
								1000	Trade Land Co.	2000	444 1 7
52	at SDSU	60	L	75	Loyola Marymount	67	W	SD	1985-86 (19-9)	OPP	W-L
7.4	UC Santa Barbara	57	W	58	Pepperdine	61	L	70	CS Long Beach +	63	W
68		62	W	55	at Gonzaga	64	L	46	New Mexico +	61	L
44	at Air Force	45	L	51	at Portland	74	L	63	Nevada-Reno	54	W
81	Missouri-K.C.	43	W	71	Portland	57	L	86	SW Texas State	65	W
70	UC Riverside	52	W	58	Gonzaga	53	W	66	at CS Fullerton	78	L
75	No. Arizona	52	W	69	at Pepperdine	82	L	67	Montana +	84	L
71											
	Centenary	79	L	82	at LMU	79	W	81	McNeese State +	66	W
79	at Stanford (ot)	70	W	64	at Santa Clara	79	L	81	at SDSU	64	W
56		60	L	61	at St. Mary's	58	W	55	South Florida	56	L
				01		30	VV				
72		70	W		#USD forfeit win			78	Alaska-Anchorage	64	W
62	at UC Irvine	108	L	100				83	Northern Iowa	69	W
50		7	Ĺ	cn	1002 04/10 10)	000	147.1			7.7	
		83		SD	1983-84 (18-10)	OPP	W-L	77	Montana State	63	W
69	at LMU	72	L	94	St. Thomas (MN)	59	W	82	St. Ambrose	55	W
73	St. Mary's	61	W	87	Army	57	W	96	U.S. International	82	W
64		67	L	65	CS Long Beach	73	L	53	at Santa Clara	55	L
72	Portland	77	L	53	at Texas Tech	64	L	67	at San Francisco	59	W
47		53	Ĺ	63		70					
	3				at Northern Arizona		L	74	Gonzaga	50	W
60	Santa Clara	64	L	83	Spring Arbor (MI)	54	W	67	Portland	43	W
50	at Portland	49	W	85	UC Irvine	77	W	69	Pepperdine	64	W
54		68	L	66	at UC Santa Barbara	75	L	70	Loyola Marymount	72	L
58	at San Francisco	67	L	81	Idaho State	69	W	59	at LMU	67	L
69		70	Ĺ	78		52	W	60			
					Florida A&M +				at Pepperdine	61	L
78	Loyola Marymount	66	W	66	Nevada-Reno +	70	L	70	St. Mary's	61	W
63	Pepperdine	64	L	92	Idaho	64	W	72	San Francisco	39	W
74	at Santa Clara	80	L	47	at SDSU	61	L	75	Santa Clara	62	W
				81	Western Illinois	62	W	61	at Portland	40	W
SD	1001 02/11 15)	OPP	W-L								
				70	Mt. Marty College	48	W	61	at Gonzaga	68	L
90	Pacific	64	W	58	Gonzaga	60	L	83	at St. Mary's	53	W
75	Boise State	61	W	65	Portland	63	W	73.	A STATE OF THE STA		
								-	1004 07/51		
66		78	L	69	Santa Clara	62	W	SD	1986-87 (24-6)	OPP	W-L
36	at SDSU	41	L	75	at LMU (ot)	73	W	60	at Utah	57	W
68		34	W	64	at Pepperdine	67	L	54	Boise State	52	W
78		48	W	71	at St. Mary's	79	L	80	at Nevada-Reno (ot)	81	L
57		72	L	56	Pepperdine	55	W	66	at Montana State		
										76	L
60		66	L	60	Loyola Marymount	56	W	83	at SDSU	67	W
69		64	W	63	at Santa Clara	61	W	77	at UC Santa Barbara	71	W
59											
		60	L	63	at Portland	56	W	60	CS Long Beach +	55	W
	Fresno-Pacific	48	W	71	at Gonzaga (2 ot)	69	W	56	Boise State +	71	L
55	riesilo-racilic					59	W	48	Rice	47	W
55		50									WW
55 91	Nebraska Wesleyan	58	W	68	St. Mary's						
55 91 61	Nebraska Wesleyan Gonzaga	58 70	L	56	%Princeton	65	L	87	Loyola College-MD	60	W
55 91 61	Nebraska Wesleyan Gonzaga	70	L		%Princeton			87	Loyola College-MD	60	W
55 91	Nebraska Wesleyan Gonzaga Portland										

 $<sup>+ \</sup> denotes \ Tournament \ Game; ++ \ WCC \ Tournament \ Game; \# \ Denotes \ for feit \ win.$ 

+ denotes Tournament	Game. ++ WC	Tournament G	ame # Denotes	forfeit win

61	at Portland (ot)	59	W	40	at Santa Clara	56	L	78	Hofstra	49	W
46	at Gonzaga	58	L	73	at San Francisco	79	L	82	Colorado (ot)	89	L
73	Santa Clara	51	W	76	Pepperdine	74	W	61	at Santa Clara	68	L
68	San Francisco	56	W	126	Loyola Marymount	141	L	91	at Pepperdine	88	W
77	at San Francisco	74	W	48	St. Mary's ++	68	L	98	at LMU	90	W
80	at Santa Clara	61	W	cn	1000 00 (0.20)	000		83	St. Mary's	68	W
82	Loyola Marymount	48	W	SD	1988-89 (8-20)	OPP	W-L	90	San Francisco	68	W
69	Pepperdine	66	W	68	Lehigh +	58	W	99	at Portland	92	W
78	at Pepperdine	73	W	64	at New Mexico +	53	W	89	at Gonzaga	80	W
88	at LMU (2 ot)	82	W	90	Cal Lutheran	64	W	64	Gonzaga	70 70	L
113		72		58	at UC Santa Barbara	76	L	108	Portland Southern Utah	81	W
54	St. Mary's	42	W	66	CS Fullerton	68	W	86			W
61	Gonzaga	48	W	86 65	Seattle Pacific	66		75 81	Santa Clara at San Francisco	64 89	L
64	Portland	44	W		at Montana	80	Ļ			90	i
61	at St. Mary's	50	W	68	at Nevada-Reno	90	L	88	at St. Mary's (2 ot)		
99	Loyola Marymount ++	84		77	North Texas (ot)	81	L W	102	Loyola Marymount	104 75	L
63	Pepperdine ++	64	L	62 57	Marist	56		69 72	Pepperdine		w
61	%Auburn	62	L		at Utah	75	L		Gonzaga ++	62	
	%1st Rd. NCAA's			59	at Western Kentucky	64	L	72	St. Mary's ++	75	L
cn	1006 07 (24 6)	OPP	W-L	66	Gonzaga (ot)	71	L	cn.	1001 03 (14 14)	OPP	W-L
SD	1986-87 (24-6)			54	Portland	57	L	SD	1991-92 (14-14)		
60	at Utah	57	W	58	at San Francisco	63	L	60	SDSU	57	W
54	Boise State	52	W	58	at Santa Clara	64	L	75	Southern Methodist	68	W
80	at Nevada-Reno (ot)	81	L	66	Santa Clara	67	L	53	UC Santa Barbara	58	L
66	at Montana State	76	L	69	San Francisco	64	W	47	at Stephen F. Austin	70	L
83	at SDSU	67	W	65	at Pepperdine	68	L	108	Centenary +	92	W
77	at UC Santa Barbara	71	W	104	at LMU	139	L	63	SW Missouri State +	70	L
60	CS Long Beach +	55	W	88	Loyola Marymount	104	L	90	CS Hayward	63	W
56	Boise State +	71	L	73	Pepperdine	93	W	62	at San Jose State	54	W
48	Rice	47	W	45	at St. Mary's	70	L	80	CS Northridge	59	W
87	Loyola College-MD	60	W	47	St. Mary's	65	L	91	Lehigh	79	W
61	Colorado	51	W	53	at Portland	31	W	93	U.S. Naval Academy	76	W
54	Ohio Northern	28	W	71	at Gonzaga	88	L	56	at Arizona State (ot)	59	L
61	at Portland (ot)	59	W	91	US International	78	W	63	at Colorado	71	L
46	at Gonzaga	58	L	69	Pepperdine ++	72	L	67	Santa Clara	58	W
73	Santa Clara	51	W	P225	2000 1000 2000	1222		36	at St. Mary's	46	L
68	San Francisco	56	W	SD	1989-90 (16-12)	OPP	W-L	70	at San Francisco	69	W
77	at San Francisco	74	W	82	Cal Lutheran	46	W	92	Portland	76	W
80	at Santa Clara	61	W	62	UC Santa Barbara	79	L	69	Gonzaga (ot)	71	L
82	Loyola Marymount	48	W	73	at North Texas	60	W	55	at Santa Clara	73	L
69	Pepperdine	66	W	59	at St. John's +	74	L	80	at LMU	95	L
78	at Pepperdine	73	W	72	South Alabama +	77	L	58	at Pepperdine	71	L
88	at LMU (2 ot)	82	W	75	at SDSU	85	L	67	Pepperdine	79	L
113		72	W	74	at UCLA	83	L	104	LMU (2 ot)	106	L
54	St. Mary's	42	W	71	Stephen F. Austin	45	W	50	at Gonzaga	58	L
61	Gonzaga	48	W	64	Eastern Washington	79	L	79	at Portland	76	W
64	Portland	44	W	69	Nevada-Reno	88	L	81	San Francisco	74	W
61	at St. Mary's	50	W	72	Western Kentucky	66	W	50	St. Mary's	48	W
99	Loyola Marymount ++	84	W	85	Columbia	58	W	48	Gonzaga ++	61	L
63	Pepperdine ++	64	L	96	Santa Clara	71	W	12.5			
61	%Auburn	62	L	78	Pepperdine	88	L	SD	1992-93 (13-14)	OPP	W-L
	%1st Rd. NCAA's			112	Loyola Marymount	119	L	85	SDSU	60	W
35		1.252		76	at St. Mary's	65	W	65	U. of Hawaii +	64	W
SD		OPP	W-L	67	at San Francisco	77	L	74	CS Long Beach +	80	L
90	at Rice ot	97	L	64	at Santa Clara	46	W	63	at UCLA	90	L
67	UC Santa Barbara	72	L	76	Portland	55	W	73	Weber State	87	L
61	Montana	56	W	68	Gonzaga	58	W	60	George Washington	74	L
71	Puget Sound	66	W	73	at Gonzaga	65	W	78	CS Hayward	54	W
54	at Boise State	70	L	71	at Portland	66	W	71	at So. Methodist	106	L
76	at SDSU	53	W	96	San Francisco	84	W	88	at Oral Roberts	92	L
59	at CS Fullerton	71	L	93	St. Mary's	61	W	67	St. Peter's	57	W
74	Brown Univ.	54	W	119	at LMU	131	L	112	Oral Roberts	78	W
69	Missouri-K.C.	60	W	89	at Pepperdine	102	L	59	at Santa Clara	57	W
80	U.S. International	71	W	100	Southern Utah	91	W	70	St. Mary's	51	W
81	Texas-Arlington	64	W	80	San Francisco ++	74	W	60	San Francisco	68	L
72	at Colorado	83	L	15 T/R. 1				63	at Portland	64	L
66	at Weber State	44	W	SD	1990-91 (17-12)	OPP	W-L	64	at Gonzaga	79	L
75	at LMU	115	L	75	at SDSU	74	W	63	Santa Clara	62	W
77	at Pepperdine	92	L	102	at Southern Utah	91	W	87	Loyola Marymount	77	W
59	San Francisco	75	L	98	San Jose State	81	W	64	Pepperdine	76	L
54	Santa Clara	56	L	84	Pomona-Pitzer	49	W	57	at Pepperdine (ot)	61	L
40	St. Mary's	41	L	75	UNC-Wilmington +	51	W	59	at LMU	58	W
66	at St. Mary's	61	W	64	at Indiana +	91	L	63	Gonzaga	69	L
52	at Gonzaga	70	L	63	at UC Santa Barbara	72	L	82	Portland	71	W
	at Portland	68	L	73	at CS Northridge	83	L	81	at San Francisco	85	L
64		0.00	The state of the s				10.00	10000			147
64	Portland	41	W	69	at Eastern Wash.	73	L	72	at St. Mary's	65	W
	Portland Gonzaga	41 78	W L	69 95	at Eastern Wash. Canisius	73 71	L W	72 82 93	at St. Mary's CS Northridge	65 51	W

+ denotes Tournament Game; ++ WCC Tournament Game; # Denotes forfeit win.

				1 72	at CS Northridge	56	W	70	at Portland State	78	L
SD	1993-94 (18-11)	OPP	W-L	41	at San Francisco	52	L	65	at CS Northridge	73	L
69	Pomona-Pitzer	59	W	62	Saint Mary's	66	L	71	Northern Arizona	65	W
96	at UC Irvine	82	W	74	Santa Clara	63	W	61	Texas	57	W
53	at Notre Dame	63	L	52	at Santa Clara	72	L	76	Montana State	69	W
75	at CS Northridge	66	W	58	at Saint Mary's	62	L	52	at San Diego State	51	W
91	CS Dominguez Hills	63	W	76	Portland	68	W	52	Miami-Ohio +	58	L
83	U. of the Pacific	66	W	59	Gonzaga	69	L	79	Chicago State +	40	W
87	Richmond	64	W	65	at Loyola Marymount	59	W	71	Occidental	54	W
47	at Seton Hall+	67	L	80	at Pepperdine	61	W	76	UC Irvine	64	W
64	Manhattan+	61 ot	W	77	Cal Poly-SLO	73	W	74	at San Francisco	47	W
78	at Weber State	89	L	75	Loyola Marymount ++	51	W	43	at Santa Clara	56	L
96	Drake	80	W	52	Portland ++	65	L	61	at St. Mary's	56	W
68	at Gonzaga	80	L					63	St. Mary's	62 ot	W
81	at Portland	78	W	SD	1996-97 (17-11)	OPP	W-L	73	Loyola Marymount	89	L
75	Pepperdine	85	L	90	Concordia	63	W	58	Pepperdine	62	L
99	Loyola Marymount	93	W	66	at San Jose State	51	W	58	at Pepperdine	72	L
97	San Francisco	94	W	72	at Kansas	79	L	76	at Loyola Marymount	67	W
77	at San Francisco	81	L	57	Pacific	63	L	75	#25 Gonzaga	59	W
61	at Santa Clara	63	L	70	at San Diego State	87	L	89	Portland	62	W
73	at St. Mary's	78	L	77	CS Fullerton	53	W	66	at Portland	57	W
79	St. Mary's	72	W	70	Stanford	72	L	62	at Gonzaga	69	L
72	Santa Clara	70	W	85	Portland State	66	W	80	Santa Clara	58	W
89	at Loyola Marymount	82	W	70	at UC Irvine	49	W	52	San Francisco	51	W
57	at Pepperdine	76	L	72	at UC Santa Barbara	70	W	60	St. Mary's ++	65 ot	L
89	Portland	94	L	89	Columbia	57	W	11000			
82	Gonzaga	73	W	80	Southern Utah	56	W	SD	1999-2000 (20-9)	OPP	W-L
95	Sacramento State	65	W	66	at Pepperdine	72	L	75	at UC Irvine	62	W
63	Portland++	57	W	68	at Loyola Marymount	73	L	81	at CS Fullerton	77	L
83	Gonzaga++	75	W	80	Gonzaga	74	W	61	at Oklahoma +	68	L
53	Pepperdine++	56	L	91	Portland	76	W	65	SW Texas +	72	L
				63	at Saint Mary's	70	L	93	Holy Names College	51	W
SD	1994-95 (11-16)	OPP	W-L	63	at Santa Clara	79	L	73	San Diego State	45	W
65	at Kansas	83	L	56	Santa Clara	68	L	66	Texas	76	L
87	at Cal Poly-SLO	71	W	76	Saint Mary's	71	W	98	Dartmouth	82	W
90	Notre Dame	76	W	65	at San Francisco	68	L	62	E. Washington	59	W
75	CS Dominguez Hills	64	W	74	San Francisco	68	L	64	Idaho State +	61	W
70	UC Irvine	73	L	76	at Portland	69	W	65	at Utah State +	68 ot	L
54	at Nevada	79	L	76	at Gonzaga	69	W	67	Lehigh	61	W
55	at U. of the Pacific	64	L	72	Loyola Marymount	69	W	78	CS Fullerton	72	W
98	at Drake	99	L	64	Pepperdine	56	W	82	at Loyola Marymount	38	W
55	at Iowa State	75	L	64	Gonzaga ++	59	W	68	at Pepperdine	76	L
72	Yale	59	W	61	San Francisco ++	64	L	83	Portland	56	W
90	at San Francisco	85	W	130				79	Gonzaga	84 ot	L
80	Gonzaga	70	W	SD	1997-98 (14-14)	OPP	W-L	73	St. Mary's	46	W
69	Portland	76	L	57	at Stanford	87	L	69	at St. Mary's	52	W
51	at Pepperdine	61	L	81	San Jose State	41	W	45	at Santa Ćlara	53	L
83	at Loyola Marymount	78	W	73	at Northern Arizona	68	W	70	at San Francisco	64	W
82	Cal Poly - SLO	44	W	81	at Cal Poly - SLO	82	L	48	San Francisco	54	L
91	San Francisco	85	W	71	CS Northridge	69	W	63	Santa Clara	59	W
64	Santa Clara	89	L	70	at CS Fullerton	76	L	82	at Gonzaga	70	W
68	Saint Mary's	72	L	84	at Southern Utah	59	W	65	at Portland	62	W
62	at Saint Mary's	81	L	86	Concordia	56	W	73	Pepperdine	62	W
62	at Santa Clara	74	L	86	St. Francis-NY	78	W	75	Loyola Marymount	53	W
62	Loyola Marymount	70	L	64	Monmouth (at MSU) +	63	W	56	Portland ++	52	W
78	Pepperdine	67	W	61	at Montana State +	77	L	70	Gonzaga ++	80	L
61	at Portland	63	L	78	CS Dominguez Hills	66	W	117054		NO L	350.1
63	at Gonzaga	71	L	61	San Francisco	64 ot	L	SD	2000-2001 (16-13)	OPP	W-L
90	Cal State Northridge	80	W	64	Santa Clara	66	Ĺ	79	Occidental	48	W
57	Gonzaga++	74	L	69	at Gonzaga	71	ĩ	67	at Southern California	78	L
100	donizaga i			63	at Portland	66	Ĺ	87	Elon College +	66	W
SD	1995-96 (14-14)	OPP	W-L	49	Portland	59	Ĺ	65	at Hawaii +	63	W
84	at Sacramento St. (2ot)	80	W	84	Gonzaga	83	W	63	UC Irvine	60	W
78	at Univ. of the Pacific	80	Ĺ	64	at Loyola Marymount	87	Ľ	82	Oregon State	71	W
82	Pomona Pitzer	63	w	63	at Pepperdine	74	Ĺ	55	at San Diego State	52	W
69	San Diego State	65	W	78	Pepperdine	70	w	74	Portland State	60	w
73	UC Santa Barbara	76	L	81	Loyola Marymount	76	W	55	at Wisconsin Milwaukee	-	L
71	#1 Kansas	101	i	82	Saint Mary's	77	W	56	at Boise State	59	i
81	UC Irvine	78	W	73	at Saint Mary's	88	L	72	at Washington	54	W
66	Nevada	83	L	76	at Saint Mary S at Santa Clara	67	W	77	Wisconsin-Milwaukee	81	L
63	at Notre Dame	90	Ĺ	59	at Santa Clara at San Francisco	81	L	80	at Texas El Paso	88	L
67	Northern Arizona	60	W		Pepperdine ++		W	59		62	
75	San Francisco	66	W	56		54			at Loyola Marymount		L
81	Pepperdine	70		59	Gonzaga ++	74	L	73	at Pepperdine	83	L
56			W		1000 00 (10 0)	000	144.1	86	San Francisco	61	W
53	Loyola Marymount at Gonzaga	63	L	SD	1998-99 (18-9)	OPP	W-L	80	Saint Mary's	58	W
64	at Portland	60 78	L	82	Concordia	61 75 ot	W	87	at Portland	72	W
04	at rolland	10	L	78	at E. Washington	75 ot	W	57	at Gonzaga	78	L

+ denotes Tournament	Game ++ WCC	Tournament G	ame #	Denotes	forfeit win
+ delibtes iodifiament	daille, TT WCC	Dulliallielli C	Jaille, II	Denotes	TOTTELL WITH

65	Santa Clara	67	L	62	vs. Coppin State +	76	L
58	at Santa Clara	55 67	W	44	at Creighton	79	L
60	Pepperdine	62	L W	68	Southern Methodist	65	M
80 82	Loyola Marymount at Saint Mary's	54	W	63	San Diego State	66	L
70	at San Francisco	67	W	39	at Utah	82	L
56	Portland	61	L	80	SW Missouri State	66	W
69	Gonzaga	72	Ĺ	70	at UC Santa Barbara	90	L
62	San Francisco ++	42	W	81	at Northern Arizona	91	L
68	Gonzaga ++	76	L	81	UC San Diego	66	V
00	Gorizaga	70		70	at Arizona State +	89	L
SD	2001-2002 (16-13)	OPP	W-L	66	vs.Winthrop +	70	L
59	Brigham Young	70	L	62	at SW Missouri State	73	L
89	UC San Diego	62	W	75	at New Mexico	88	L
74	at Portland State	59	W	68	Loyola Marymount	76	L
56	at Oregon State	65	L	79	Pepperdine	88	L
94	Washington	98	Ĩ.	68	at San Francisco	78	L
72	San Diego State	67	W	67	at Saint Mary's	86	L
35	Boise State	59	W	73	Gonzaga	85	L
53	UC Irvine	52	W	72	Portland	84	L
57	USC	71 ot	L	69	at Santa Clara	74	L
31	Southern Oregon	47	W	74	Santa Clara	71	W
70	vs. Troy State +	63	W	73	at Pepperdine	91	L
59	at Montana State +	68	Ľ	64	at Loyola Marymount	66	L
32	at CS Northridge	66	w	67	Saint Mary's	87	L
55	at Portland	64	W	75	San Francisco	85	L
52	at Gonzaga	75	L	78	at Gonzaga	97	L
32	at Santa Clara	73	w	78	at Portland	89	L
77	Santa Clara	86	L	48	vs. Santa Clara ++	82	L
73	Loyola Marymount	60	W	SD	2004-2005 (16-13)	OPP	W
1	Pepperdine	96 2ot	L	69	at Arizona	80	L
1	at San Francisco	87	L	74	UC San Diego	35	W
0	at Saint Mary's	63	L	89	Occidental	53	V
03	Portland	80	W	70	San Jose State	71	Ľ
6	Gonzaga	77	L	63	at San Diego State	83	L
6	Saint Mary's	72	W	83	at Texas-Arlington	92	ì
88	San Francisco	55	W	74	at San Jose State	60	W
79	at Pepperdine	90	L	75	vs. USC (at SD Slam)	87	L
37	at Loyola Marymount	71	W	75	Eastern Washington	56	W
59	San Francisco ++	67	W	65	Northern Arizona	56	W
79	Gonzaga ++	87	L	71	UC Santa Barbara	63	W
				95	at Wyoming	88	W
SD	2002-2003 (18-12)	OPP	W-L	82	Creighton	70	W
77	Nevada	75	W	67	at Pepperdine	83	L
36	#14 UCLA (ot)	81	W	68	at Loyola Marymount	65	W
34	UC Riverside	64	W	82	at San Francisco	87 ot	L
51	CS Northridge	64	L	92	Portland	58	W
31	IUPUI +	74	W	56	Gonzaga	68	L
5	Purdue +	95	L	69	at Saint Mary's	79	Ĺ
19	BYU	64	L	73	at Santa Clara	85	L
05	UC San Diego	62	W	77	Loyola Marymount	70	W
3	UC Riverside	62	W	92	Pepperdine	88	W
8	Utah	64	L	69	San Francisco	61	W
0	Nevada	81	L	73	at Gonzaga	90	L
2	SMU (ot)	88	L	89	at Portland	73	W
2	San Diego State	78	L	87	Santa Clara	73	W
5	Santa Clara	67	L	83	Saint Mary's	86	L
2	Loyola Marymount	68	W	86	vs. Pepperdine ++	80	W
8	Pepperdine	73	W	74	vs. Gonzaga ++	90	L
4	San Francisco	69	W	/4	vs. Gonzaga TT	30	_
5	Gonzaga	89	L	SD	2005-2006 (18-12)	OPP	W
8	Portland	77	W	90	at Campbell	81	W
6	Saint Mary's	69	W	65	at UC Santa Barbara	67	L
8	Santa Clara	66	W	68	at San Jose State	79	Ĺ
3	Pepperdine	98	L	82	at UC Riverside	65	W
3	Loyola Marymount	51	W	90	San Diego State	80	W
5	Saint Mary's	57	W	80	at Furman	73	W
1	San Francisco	63	W	94	UC Riverside	67	W
2	Portland	69	W	104	Point Loma Nazarene	57	W
9	Gonzaga	72	L	72	vs. Fresno State (SD Slam		W
2	San Francisco ++	63	W				
2	Gonzaga ++	63	W	91	Texas-Arlington	94 ot	L
9	Stanford + (NCAA 1st Ro		L	90	Loyola-Chicago	57	W
2			33.1	63	New Mexico	56	W
D	2003-2004 (4-26)	OPP	W-L	97	at Eastern Washington	78	W
U		93	L	84	at Loyola Marymount	86 55	L
8	vs. Oakland +						
	vs. UC Irvine +	65	L	54 75	at Pepperdine Santa Clara	69	V

78         Portland         68         W           86         at Saint Mary's College         78         W           81         at Saint Mary's College         78         W           84         Pepperdine         71         W           76         Loyola Marymount         94         L           71         San Francisco         68         W           71         at San Francisco         87         L           77         Saint Mary's College         81         ot         L           59         at Gonzaga         75         L         L           72         at Portland         90         L         V           85         vs. Pepperdine +         72         W         W           82         vs. San Francisco +         59         W         W           82         vs. Gonzaga +         96         ot         L           85         vs. Gonzaga +         96         ot         L           80         vs. Gonzaga +         96         ot         L           80         Vs. Gonzaga +         96         ot         L           80         Vs. Gonzaga +         96         ot<	63	Gonzaga	64	L
86         at Saint Mary's College         78         W           81         at Santa Clara         66         W           84         Pepperdine         71         W           76         Loyola Marymount         94         L           71         San Francisco         68         W           71         at San Francisco         87         L           77         Saint Mary's College         81         ot         L           85         vs. Papperdine         75         L         at Gonzaga         75         L           81         at Portland         90         L         Vs. Pepperdine         49         L         Vs. San Francisco         69         W         Vs. San Francisco         69         W         Vs. San Francisco         69         W         Vs. Gonzaga         9         L         Vs. Gonzaga         N         L				
81         at Santa Clara         66         W           84         Pepperdine         71         W           76         Loyola Marymount         94         L           76         Loyola Marymount         94         L           71         San Francisco         68         W           71         at San Francisco         87         L           75         Saint Mary's College         81         ot         L           85         vs. Pepperdine         75         L           82         at Portland         90         L           85         vs. Pepperdine         72         W           82         vs. San Francisco         59         W           92         vs. Gonzaga         9         L           85         vs. Pepperdine         72         W           92         vs. Gonzaga         9         W           40         US San Diego         69         W           41         UC San Diego         69         W           42         US San Diego State         79         L           43         UT San Antonio         64         L           45         Loyo	86			W
84         Pepperdine         71         W           76         Loyola Marymount         94         L           71         San Francisco         68         W           71         at San Francisco         87         L           77         Saint Mary's College         81 ot         L           59         at Gonzaga         75         L           72         at Portland         90         L           85         vs. Pepperdine +         72         W           62         vs. San Francisco +         59         W           92         vs. Gonzaga +         96 ot         L           Stephen F. Austin         71         L         V           62         Stephen F. Austin         71         L         V           74         UC San Diego         69         W         W           74         UC San Diego         69         W         W           75         Loyola-Chicago         69         L         W           76         Vanta Bartonio         64         L         L         W           76         Can San Diego State         79         L         W         W	81			W
76         Loyola Marymount         94         L           71         San Francisco         68         W           71         at San Francisco         87         L           77         Saint Mary's College         81 ot         L           59         at Gonzaga         75         L           72         at Portland         90         L           85         vs. Pepperdine +         72         W           62         vs. San Francisco +         59         W           92         vs. Gonzaga +         96 ot         L           SD         2006-2007 (18-14)         OPP         W-L           5D         2006-2007 (18-14)         OPP         W-L           4         UC San Diego         69         W           74         UC San Diego         69         W           74         UC San Diego         69         L           75         L         W         L           76         San Diego State         79         L           76         San Diego State         79         L           76         San Diego State         79         L         W           78			71	W
71         San Francisco         68         W           71         at San Francisco         87         L           77         Saint Mary's College         81 ot         L           59         at Gonzaga         75         L           72         at Portland         90         L           85         vs. Pepperdine +         72         W           62         vs. San Francisco +         59         W           92         vs. Gonzaga +         96 ot         L           SD         2006-2007 (18-14)         OPP         W-L           5D         2006-2007 (18-14)         OPP         W-L           40         UC San Diego         69         W           74         UC San Diego         69         W           74         UC San Diego         69         W           75         Loyola-Chicago         69         L           76         UT San Antonio         64         L           76         San Diego State         79         L           76         Central Michigan         66         W           72         California +         67         W           72         Cali				
71         at San Francisco         87         L           77         Saint Mary's College         81 ot         L           59         at Gonzaga         75         L           72         at Portland         90         L           85         vs. Pepperdine +         72         W           85         vs. San Francisco +         59         W           80         vs. Gonzaga +         96 ot         L           80         2006-2007 (18-14)         OPP         W-L           80         2 Stephen F. Austin         71         L           74         UC San Diego         69         W           74         Point Loma         51         W           75         Loyola-Chicago         69         L           89         UT San Antonio         64         L           76         San Diego State         79         L           76         Central Michigan         66         W           72         W         Eastern Michigan +         76         W           72         California +         67         W           72         California +         67         W           81<	-			
77         Saint Mary's College         81 ot         L           59         at Gonzaga         75         L           72         at Portland         90         L           85         vs. Pepperdine +         72         W           62         vs. San Francisco +         59         W           92         vs. Gonzaga +         96 ot         L           SD 2006-2007 (18-14)         OPP         W-L           52         Stephen F. Austin         71         L           74         UC San Diego         69         W           74         Point Loma         51         W           55         Loyola-Chicago         69         L           49         UT San Antonio         64         L           66         San Diego State         79         L           67         Central Michigan         66         W           92         Cal State Bakersfield         72         W           78         Eastern Michigan +         76         W           72         California +         67         W           81         Campbell         69         W           81         Fresno S				
59         at Gonzaga         75         L           72         at Portland         90         L           85         vs. Pepperdine +         72         W           62         vs. San Francisco +         59         W           92         vs. Gonzaga +         96 ot         L           SD         2006-2007 (18-14)         OPP         W-L           5D         2006-2007 (18-14)         OPP         W-L           4         UC San Diego         69         W           74         Point Loma         51         W           55         Loyola-Chicago         69         L           49         UT San Antonio         64         L           76         San Diego State         79         L           67         Central Michigan         66         W           92         Cal State Bakersfield         72         W           78         Eastern Michigan +         76         W           72         California +         67         W           81         Campbell         69         W           81         Furman         70         W           81         Fresno State			T. 3	
72         at Portland         90         L           85         vs. Pepperdine +         72         W           62         vs. San Francisco +         59         W           92         vs. Gonzaga +         96 ot         L           SD         2006-2007 (18-14)         OPP         W-L           52         Stephen F. Austin         71         L           74         UC San Diego         69         W           74         Point Loma         51         W           75         Loyola-Chicago         69         L           49         UT San Antonio         64         L           76         San Diego State         79         L           76         San Diego State         79         L           87         Celtral Michigan         66         W           92         Cal State Bakersfield         72         W           78         Eastern Michigan +         76         W           72         California +         67         W           81         Campbell         69         W           81         Furman         70         W           81         UC Santa Barbar				
85         vs. Pepperdine +         72         W           62         vs. San Francisco +         59         W           92         vs. Gonzaga +         96 ot         L           SD         2006-2007 (18-14)         OPP         W-L           5D         2006-2007 (18-14)         OPP         W-L           62         Stephen F. Austin         71         L           74         UC San Diego         69         W           74         Point Loma         51         W           75         Loyola-Chicago         69         L           49         UT San Antonio         64         L           76         San Diego State         79         L           67         Central Michigan         66         W           92         Cal State Bakersfield         72         W           78         Eastern Michigan +         76         W           72         California +         67         W           81         Campbell         69         W           81         Furman         70         W           81         UC Santa Barbara         63         W           85         Fresn				
62         vs. San Francisco +         59         W           92         vs. Gonzaga +         96 ot         L           SD         2006-2007 (18-14)         OPP         W-L           62         Stephen F. Austin         71         L           74         UC San Diego         69         W           74         Point Loma         51         W           55         Loyola-Chicago         69         L           49         UT San Antonio         64         L           76         San Diego State         79         L           67         Central Michigan         66         W           92         Cal State Bakersfield         72         W           78         Eastern Michigan         76         W           72         California         67         W           81         Campbell         69         W           81         Furman         70         W           81         Furman         70         W           81         UC Santa Barbara         63         W           85         Fresno State         68         L           100         San Francisco				
92         vs. Gonzaga +         96 ot         L           SD         2006-2007 (18-14)         OPP         W-L           62         Stephen F. Austin         71         L           74         UC San Diego         69         W           74         Point Loma         51         W           55         Loyola-Chicago         69         L           49         UT San Antonio         64         L           76         San Diego State         79         L           67         Central Michigan         66         W           92         Cal State Bakersfield         72         W           78         Eastern Michigan         76         W           72         California         67         W           81         Campbell         69         W           81         Furman         70         W           81         Furman         70         W           81         Furman         70         W           82         Fresno State         68         L           83         L         (ot)           84         Fresno State         68         L      <				
SD         2006-2007 (18-14)         OPP         W-L           62         Stephen F. Austin         71         L           74         UC San Diego         69         W           74         Point Loma         51         W           55         Loyola-Chicago         69         L           49         UT San Antonio         64         L           76         San Diego State         79         L           67         Central Michigan         66         W           92         Cal State Bakersfield         72         W           78         Eastern Michigan         76         W           72         California         67         W           81         Campbell         69         W           81         Furman         70         W           81         Furman         70         W           81         Furman         70         W           82         Fresno State         68         L           80         San Francisco         103         L (ot)           78         LO Kiiverside         62         W           71         Pepperdine         67				
62         Stephen F. Austin         71         L           74         UC San Diego         69         W           74         Point Loma         51         W           55         Loyola-Chicago         69         L           49         UT San Antonio         64         L           76         San Diego State         79         L           67         Central Michigan         66         W           92         Cal State Bakersfield         72         W           78         Eastern Michigan         76         W           72         California         67         W           81         Campbell         69         W           81         Furman         70         W           81         Furman         70         W           81         Fresno State         68         L           100         San Francisco         103         L (ot)           78         UC Riverside         62         W           71         Pepperdine         67         W           72         Sant Mary's         85         L           74         Portland         70 <td< td=""><td></td><td></td><td></td><td>200</td></td<>				200
74         UC San Diego         69         W           74         Point Loma         51         W           55         Loyola-Chicago         69         L           49         UT San Antonio         64         L           76         San Diego State         79         L           67         Central Michigan         66         W           92         Cal State Bakersfield         72         W           78         Eastern Michigan         76         W           72         California +         67         W           81         Campbell         69         W           81         Furman         70         W           81         Furman         70         W           81         UC Santa Barbara         63         W           85         Fresno State         68         L           100         San Francisco         103         L (ot)           78         UC Riverside         62         W           71         Pepperdine         67         W           72         Loyola Marymount         74         W           74         Portland         70				
74         Point Loma         51         W           55         Loyola-Chicago         69         L           49         UT San Antonio         64         L           76         San Diego State         79         L           67         Central Michigan         66         W           92         Cal State Bakersfield         72         W           78         Eastern Michigan         76         W           72         California         67         W           81         Campbell         69         W           81         Furman         70         W           82         Fresno State         68         L           80         San Francisco         103         L (ot)           78         UC Riverside         62         W           79         Loyola Marymount         74         W           84         Saint Mary's         85         L     <		Stephen F. Austin		
55         Loyola-Chicago         69         L           49         UT San Antonio         64         L           76         San Diego State         79         L           67         Central Michigan         66         W           92         Cal State Bakersfield         72         W           78         Eastern Michigan         76         W           72         California         67         W           81         Campbell         69         W           81         Furman         70         W           81         UC Santa Barbara         63         W           65         Fresno State         68         L           100         San Francisco         103         L (ot)           8         UC Riverside         62         W           79         Loyola Marymount         74         W           47         Santa Clara         61         L           78         Saint Mary's         85         L           74         Portland         70         W           82         Gonzaga         91         L           88         San Francisco         98				
49         UT San Antonio         64         L           76         San Diego State         79         L           67         Central Michigan         66         W           92         Cal State Bakersfield         72         W           78         Eastern Michigan +         76         W           72         California +         67         W           81         Campbell         69         W           81         Furman         70         W           81         Furman         70         W           85         Fresno State         68         L           100         San Francisco         103         L (ot)           78         UC Riverside         62         W           79         Loyola Marymount         74         W           47         Santa Clara         61         L           78         Saint Mary's         85         L           4         Portland         70         W           82         Gonzaga         91         L           83         San Francisco         98         L           70         W         W			-	
76         San Diego State         79         L           67         Central Michigan         66         W           72         Cal State Bakersfield         72         W           78         Eastern Michigan +         76         W           72         California +         67         W           81         Campbell         69         W           81         Furman         70         W           81         UC Santa Barbara         63         W           65         Fresno State         68         L           100         San Francisco         103         L (ot)           78         UC Riverside         62         W           79         Loyola Marymount         74         W           47         Santa Clara         61         L           74         Portland         70         W           82         Gonzaga         91         L           83         San Francisco         98         L           64         Loyola Marymount         71         L           97         Pepperdine         85         W           64         Loyola Marymount         71 </td <td></td> <td></td> <td></td> <td></td>				
67         Central Michigan         66         W           92         Cal State Bakersfield         72         W           78         Eastern Michigan +         76         W           72         California +         67         W           81         Campbell         69         W           81         Furman         70         W           81         UC Santa Barbara         63         W           65         Fresno State         68         L           100         San Francisco         103         L (ot)           78         UC Riverside         62         W           79         Loyola Marymount         74         W           47         Santa Clara         61         L           78         Saint Mary's         85         L           74         Portland         70         W           82         Gonzaga         91         L           83         San Francisco         98         L           76         Saint Mary's         72         W           64         Loyola Marymount         71         L           97         Pepperdine         85				
92         Cal State Bakersfield         72         W           78         Eastern Michigan +         76         W           72         California +         67         W           81         Campbell         69         W           81         Furman         70         W           81         UC Santa Barbara         63         W           65         Fresno State         68         L           100         San Francisco         103         L (ot)           78         UC Riverside         62         W           79         Loyola Marymount         74         W           47         Santa Clara         61         L           78         Saint Mary's         85         L           74         Portland         70         W           82         Gonzaga         91         L           88         San Francisco         98         L           76         Saint Mary's         72         W           66         Loyola Marymount         71         L           97         Pepperdine         85         W           2         Santa Clara         80         <				
78         Eastern Michigan +         76         W           72         California +         67         W           81         Campbell         69         W           81         Furman         70         W           81         Furman         70         W           81         UC Santa Barbara         63         W           65         Fresno State         68         L           100         San Francisco         103         L (ot)           78         UC Riverside         62         W           79         Loyola Marymount         74         W           47         Santa Clara         61         L           78         Saint Mary's         85         L           74         Portland         70         W           82         Gonzaga         91         L           83         San Francisco         98         L           70         W         W           84         San Francisco         98         L           85         L         W           86         Loyola Marymount         71         L           97         Pepperdine<				
72         California +         67         W           81         Campbell         69         W           81         Furman         70         W           81         UC Santa Barbara         63         W           65         Fresno State         68         L           100         San Francisco         103         L (ot)           78         UC Riverside         62         W           71         Pepperdine         67         W           47         Santa Clara         61         L           78         Saint Mary's         85         L           74         Portland         70         W           82         Gonzaga         91         L           83         San Francisco         98         L           76         Saint Mary's         72         W           66         Loyola Marymount         71         L           97         Pepperdine         85         W           72         Santa Clara         80         L           82         Portland         76         W           44         Gonzaga         74         L				2.5
81         Campbell         69         W           81         Furman         70         W           81         Furman         70         W           81         UC Santa Barbara         63         W           65         Fresno State         68         L           100         San Francisco         103         L (ot)           78         UC Riverside         62         W           79         Loyola Marymount         74         W           47         Santa Clara         61         L           78         Saint Mary's         85         L           74         Portland         70         W           82         Gonzaga         91         L           83         San Francisco         98         L           64         Saint Mary's         72         W           64         Loyola Marymount         71         L           97         Pepperdine         85         W           72         Santa Clara         80         L           82         Portland         76         W           64         Gonzaga         74         L				
81         Furman         70         W           81         UC Santa Barbara         63         W           65         Fresno State         68         L           100         San Francisco         103         L (ot)           78         UC Riverside         62         W           71         Pepperdine         67         W           79         Loyola Marymount         74         W           47         Santa Clara         61         L           78         Saint Mary's         85         L           74         Portland         70         W           82         Gonzaga         91         L           83         San Francisco         98         L           60         Saint Mary's         72         W           61         Saint Mary's         72         W           62         William         W         W           70         William         W         W           80         L         W         W           81         William         W         W           82         Santa Clara         80         L           83<				
81         UC Santa Barbara         63         W           65         Fresno State         68         L           100         San Francisco         103         L (ot)           78         UC Riverside         62         W           79         Loyola Marymount         74         W           47         Santa Clara         61         L           78         Saint Mary's         85         L           74         Portland         70         W           82         Gonzaga         91         L           83         San Francisco         98         L           76         Saint Mary's         72         W           66         Loyola Marymount         71         L           97         Pepperdine         85         W           72         Santa Clara         80         L           82         Portland         76         W           64         Gonzaga         74         L           95         Pepperdine ++         82         W           77         San Francisco ++         75         W				
65         Fresno State         68         L           100         San Francisco         103         L (ot)           78         UC Riverside         62         W           71         Pepperdine         67         W           79         Loyola Marymount         74         W           47         Santa Clara         61         L           78         Saint Mary's         85         L           74         Portland         70         W           82         Gonzaga         91         L           83         San Francisco         98         L           76         Saint Mary's         72         W           66         Loyola Marymount         71         L           97         Pepperdine         85         W           72         Santa Clara         80         L           82         Portland         76         W           64         Gonzaga         74         L           95         Pepperdine ++         82         W           75         San Francisco ++         75         W	-			
100         San Francisco         103         L (ot)           78         UC Riverside         62         W           71         Pepperdine         67         W           79         Loyola Marymount         74         W           47         Santa Clara         61         L           78         Saint Mary's         85         L           74         Portland         70         W           82         Gonzaga         91         L           88         San Francisco         98         L           76         Saint Mary's         72         W           60         Loyola Marymount         71         L           97         Pepperdine         85         W           72         Santa Clara         80         L           82         Portland         76         W           64         Gonzaga         74         L           95         Pepperdine ++         82         W           75         San Francisco ++         75         W				
78         UC Riverside         62         W           71         Pepperdine         67         W           79         Loyola Marymount         74         W           47         Santa Clara         61         L           78         Saint Mary's         85         L           74         Portland         70         W           82         Gonzaga         91         L           83         San Francisco         98         L           64         Saint Mary's         72         W           65         Loyola Marymount         71         L           70         Pepperdine         85         W           72         Santa Clara         80         L           82         Portland         76         W           64         Gonzaga         74         L           95         Pepperdine ++         82         W           75         San Francisco ++         75         W				No. of the last of
71         Pepperdine         67         W           79         Loyola Marymount         74         W           47         Santa Clara         61         L           78         Saint Mary's         85         L           74         Portland         70         W           82         Gonzaga         91         L           88         San Francisco         98         L           76         Saint Mary's         72         W           66         Loyola Marymount         71         L           97         Pepperdine         85         W           72         Santa Clara         80         L           82         Portland         76         W           64         Gonzaga         74         L           95         Pepperdine ++         82         W           77         San Francisco ++         75         W				
79         Loyola Marymount         74         W           47         Santa Clara         61         L           78         Saint Mary's         85         L           74         Portland         70         W           82         Gonzaga         91         L           88         San Francisco         98         L           76         Saint Mary's         72         W           66         Loyola Marymount         71         L           97         Pepperdine         85         W           72         Santa Clara         80         L           82         Portland         76         W           64         Gonzaga         74         L           95         Pepperdine ++         82         W           77         San Francisco ++         75         W				
47       Santa Clara       61       L         78       Saint Mary's       85       L         74       Portland       70       W         82       Gonzaga       91       L         88       San Francisco       98       L         76       Saint Mary's       72       W         66       Loyola Marymount       71       L         97       Pepperdine       85       W         72       Santa Clara       80       L         82       Portland       76       W         64       Gonzaga       74       L         95       Pepperdine ++       82       W         77       San Francisco ++       75       W				
78         Saint Mary's         85         L           74         Portland         70         W           82         Gonzaga         91         L           88         San Francisco         98         L           76         Saint Mary's         72         W           66         Loyola Marymount         71         L           97         Pepperdine         85         W           72         Santa Clara         80         L           82         Portland         76         W           64         Gonzaga         74         L           95         Pepperdine ++         82         W           77         San Francisco ++         75         W				
74         Portland         70         W           82         Gonzaga         91         L           88         San Francisco         98         L           76         Saint Mary's         72         W           66         Loyola Marymount         71         L           97         Pepperdine         85         W           72         Santa Clara         80         L           82         Portland         76         W           64         Gonzaga         74         L           95         Pepperdine ++         82         W           77         San Francisco ++         75         W				
82       Gonzaga       91       L         88       San Francisco       98       L         76       Saint Mary's       72       W         66       Loyola Marymount       71       L         97       Pepperdine       85       W         72       Santa Clara       80       L         82       Portland       76       W         64       Gonzaga       74       L         95       Pepperdine ++       82       W         77       San Francisco ++       75       W				
88       San Francisco       98       L         76       Saint Mary's       72       W         66       Loyola Marymount       71       L         97       Pepperdine       85       W         72       Santa Clara       80       L         82       Portland       76       W         64       Gonzaga       74       L         95       Pepperdine ++       82       W         77       San Francisco ++       75       W				
76       Saint Mary's       72       W         66       Loyola Marymount       71       L         97       Pepperdine       85       W         72       Santa Clara       80       L         82       Portland       76       W         64       Gonzaga       74       L         95       Pepperdine ++       82       W         77       San Francisco ++       75       W				
66 Loyola Marymount 71 L 97 Pepperdine 85 W 72 Santa Clara 80 L 82 Portland 76 W 64 Gonzaga 74 L 95 Pepperdine ++ 82 W 77 San Francisco ++ 75 W	-		-	
97         Pepperdine         85         W           72         Santa Clara         80         L           82         Portland         76         W           64         Gonzaga         74         L           95         Pepperdine ++         82         W           77         San Francisco ++         75         W				
72 Santa Clara 80 L 82 Portland 76 W 64 Gonzaga 74 L 95 Pepperdine ++ 82 W 77 San Francisco ++ 75 W				
82 Portland 76 W 64 Gonzaga 74 L 95 Pepperdine ++ 82 W 77 San Francisco ++ 75 W				
64 Gonzaga 74 L 95 Pepperdine ++ 82 W 77 San Francisco ++ 75 W				
95 Pepperdine ++ 82 W 77 San Francisco ++ 75 W				4.4
77 San Francisco ++ 75 W		Gonzaga		
- L. B				
70 Gonzaga ++ 88 L				
	70	Gonzaga ++	88	L



The 2003 team won the WCC Tournament by upsetting Gonzaga at the Jenny Craig Pavilion by a final of 72-63.



### USD YEARLY AWARD WINNERS

WCC Championships 1986-87 (13-1 WCC, 24-6) 1983-84 (9-3 WCC, 18-10)

WCC Tournament Championship 2002-03 (beat Gonzaga, 72-63)

WCC Coach of the Year Brad Holland, 1999-00 Brad Holland, 1998-99 Hank Egan, 1986-87 Hank Egan, 1985-86 Jim Brovelli, 1983-84

WCC Player of the Year Scott Thompson, 1986-87

WCC Newcomer of the Year Brice Vounang, 2003-04

WCC Freshman of the Year Brock Jacobsen, 1995-96 Gylan Dottin, 1988-89 John Sayers, 1987-88 Scott Thompson, 1983-84

First Team All-WCC
Brooks Barnhard, 1994
Jason Blair, 2003
Brian Bruso, 1997
Gylan Dottin, 1993
David Fizdale, 1996
Doug Harris, 1993, 1995
John Jerome, 1990
Jason Keep, 2003
Andre Laws, 2002
Nick Lewis, 2006
Nils Madden, 1987
Brian Miles, 1998
Pete Murphy, 1986

Gyno Pomare, 2007 Anthony Reuss, 1984, 1985 Scott Thompson, 1985, '86, '87 Brice Vounang, 2004 Dana White, 2001 Mike Whitmarsh, 1983, 1984 Ryan Williams, 1999 Kelvin Woods, 1991, 1992

WCC Male Scholar Athlete of the Year Steve Krallman, 1987

CoSIDA/ESPN The Magazine Academic All-America Jason Blair, 2003 David Heppell, 1982

WCC All-Tournament Team Jason Keep, 2003 (MVP) Matt Delzell, 2003 Ross DeRogatis, 2007 Nick Lewis, 2003 Doug Harris, 1994 Brooks Barnhard, 1994 Kelvin Woods, 1991 Scott Thompson, 1987

WCC All-Academic Team Jason Blair, 01-02, 02-03 Corey Belser, 2005-06 Brian Bruso, 93-94, 94-95, 95-96, 96-97 James Borrego, '00-01 Keith Colvin, 1990-91 Matt Delzell, '99-00, '00-01, '01-02, '02-03 Ross DeRogatis, 2004-05, '05-06, 06-07 Sean Flannery, 1996-97 Cameron Rigby, '98-99, '99-00, '00-01

WCC Scholar-Athletes (Min. 3.0 g.p.a.) Corey Belser, 2005-06 James Borrego, '99-00, '00-01 Brian Bruso, 1993-94, 94-95, 95-96, 96-97 Don Capener, 1981-82, 82-83 Keith Colvin, 1989-90 Mario Coronado, 1982-83, 83-84 Matt Delzell, 1999-00, '00-01 Ross DeRogatis, 2004-05, '05-06, '06-07 Joe Fish, 1983-84 Sean Flannery, 1995-96, 96-97 Jon Freeman, 1981-82 David Heppell, 1980-81, 81-82 Steve Krallman, 1983-84, 84-85 Brad Levesque, 1980-81 Nils Madden, 84-85, 85-86, 86-87 Dave McIver, 1982-83 Eric Musselman, 1983-84 John Prunty, 81-82, 82-83, 83-84 Anthony Reuss, 81-82, 82-83, 83-84, 84-85 Cameron Rigby, 97-98, 98-99, 99-00, 00-01 John Sayers, 1987-88 Brian Setencich, 1982-83 Mike Whitmarsh, 1983-84 Rusty Whitmarsh, 1981-82

Most Valuable Player
Corey Belser & Nick Lewis, 2005-2006
Brice Vounang & Brandon Gay, 2004-05
Brice Vounang, 2003-04
Jason Keep & Matt Delzell, 2002-03
Jason Blair, 2001-02
Dana White, 2000-01
Andre Laws, 1999-00, 01-02
Ryan Williams, 1998-99
Brian Miles, 1996-97, 97-98
Brian Bruso, 1996-97
David Fizdale, 1995-96
Doug Harris, 1994-95
Brooks Barnhard, 1993-94
Joe Temple, 1993-94
Gylan Dottin, 1992-93
Kelvin Woods, 1990-91, '91-92
John Jerome, 1989-90
Danny Means, 1987-88, 88-89
Scott Thompson, 1985-86, 86-87
Anthony Reuss, 1984-85
Mike Whitmarsh, 1983-84

Kelvin Woods, 88-90, 89-90, 90-91, 91-92

Miller Lite Student Athlete of the Year
Corey Belser 2005-2006
Ross DeRogatis, 2004-05, '05-06
Brett Melton, 2003-04
Jason Blair, 2001-02, '02-03
James Borrego, 2000-01
Cameron Rigby, 97-98, 98-99, 99-00
Matt Delzell, 1999-00, '01-02, '02-03
Brian Bruso, 93-94, 94-95, 95-96, 96-97
Sean Flannery, 1996-97
Val Hill, 1992-93
Kelvin Woods, 1989-90, 91-92
Keith Colvin, 1990-91
Craig Cottrell, 1988-89
Mike Haupt, 1987-88

Bugelli Leadership Award
Corey Belser, 2005-06
Brice Vounang, 2004-05
Nick Lewis, 2003-04
Matt Delzell, 2002-03
Andre Laws, 2001-02
Tyler Field, 2000-01
James Borrego, 1999-00
Ryan Williams, 1998-99
Lamont Smith, 1998-99
Brock Jacobsen, 1998-99
Mike Courtney, 1996-97, 1997-98
David Fizdale, 1994-95, 1995-96
Neal Meyer, 1992-93, 1993-94
Michael Brown, 1991-92
Wayman Strickland, 1990-91
Anthony Thomas, 1989-90
Kelvin Means, 1988-89
Mike Haupt, 1987-88
Eric Musselman, 1986-87
Mario Coronado, 1985-86
Chris Carr, 1984-85

Zable Athletic Excellence Award
Ray Murdock, 2005-06
Brandon Gay, 2004-05, '03-04
Jason Blair, 2001-02, '02-03
Tyler Field, 1999-00, '00-01
Cameron Rigby, 1999-00
Brock Jacobsen, 98-99
Ryan Williams, 1997-98
Brock Jacobsen, 1996-97
Rocco Raffo, 1995-96
Doug Harris, 1994-95
Brooks Barnhard, 1993-94
Geoff Probst, 1991-92, '92-93
Michael Brown, 1990-91
Pat Holbert, 1989-90
Danny Means, 1987-88, 88-89
Nils Madden, 1986-87
Paul Leonard, 1986-87
Scott Thompson, 1985-86
Anthony Reuss, 1984-85

Bully's East Most Improved Player Gyno Pomare, 2005-06 Nick Lewis, 2004-05 Michael Hubbard, 2003-04 Nick Lewis, 2002-03 Roy Morris, 2001-02 Nick Greene, 2000-01 Tom Lippold, 1999-00 Sam Adamo, 1999-00 Dana White, 1998-99 Jeff Knoll, 1996-97, 97-98 Andre Speech, 1995-96 Ryan Williams, 1994-95

Best Defensive Player
Corey Belser, 2004-05, '05-06
Brandon Gay, 2003-04
Corey Belser, 2002-03
Andre Laws, 2001-02
Dana White, 2000-01
Matt Delzell, 1999-00
Lamont Smith, 1998-99
Noah Obasohan, 1997-98
Lamont Smith, 1996-97

# **DIVISION I CAREER-RECORDS 1979-2007**

	Career	Scoring		
1.	Nick Lewis	1,453	2001-06	
2.	Scott Thompson	1,379	1983-87	
3.	Andre Laws		1998-02	
	Ryan Williams	1,318	1994-99	
5.	Kelvin Woods	1,216	1988-92	

	Career	Rebound	ing	
1.	Scott Thompson	740	1983-87	
2.	Ryan Williams	653	1994-99	
3.	Gylan Dottin	595	1988-93	
4.	Nick Lewis	573	2001-06	
5.	Corey Belser	540	2001-06	

	Career	Assists		
1.	David Fizdale	465	1992-96	
2.	Wayman Strickland	408	1988-92	
3.	Dana White	325	1997-01	
4.	Brock Jacobsen	311	1995-99	
5.	Ross DeRogatis	307	2004-07	

	Single-Sea	son Sc	oring	
1.	Jason Keep	540	2002-03	
	John Jerome	540	1989-90	
3.	Andre Laws	529	2001-02	
	Nick Lewis	529	2001-06	
5.	Mike Whitmarsh	525	1983-84	

Single-Season	Kebo	unding
Jason Keep	274	2002-03
Gyno Pomare	265	2006-07
John Jerome	225	1989-90
Scott Thompson	222	1986-87
Jason Blair	221	2002-03
	Jason Keep <b>Gyno Pomare</b> John Jerome Scott Thompson	Gyno Pomare265John Jerome225Scott Thompson222

	Single-Seas	on As	sists
1.	David Fizdale	195	1995-96
2.	Mike McGrain	169	2003-04
	Wayman Strickland	169	1989-90
	Mike Whitmarsh	169	1983-84
5.	David Fizdale	158	1994-95

	Single	-Game	Scoring
1.	Mike Whitmarsh	37	vs. LMU, 2-26-83
	Marty Munn	37	vs. LMU, 2-27-88
2.	Andre Laws	36	vs. Washington, 12-1-01
3.	Ryan Williams	34	vs. Sac State, 11-24-95
	Brandon Gay	34	vs. Pepperdine, 3-5-05
4.	Doug Harris	35	vs. CSUN, 2-28-95
5.	Mike Whitmarsh	32	vs. Nevada, 12-29-83
	Joe Evans	32	vs. Westmar, 12-15-79
	Brian Miles	32	vs. Gonzaga, 1-24-98
	Jason Blair	32	vs. LMU, 1-24-02
	Andre Laws	32	vs. LMU, 2-23-02
	Jason Keep	32	vs. UC San Diego, 12-14-02

	Single -Go	ime	Rebounding	
1.	Robby Roberts	21	vs. NAU, 11-29-82	_
2.	Bob Bartholomew	18	vs. Westmar, 12-15-79	
	John Jerome	18	vs. USF, 2-15-90	
	Ryan Williams	18	vs. Sac State, 11-24-95	
4.	Scott Thompson	17	vs. SCU, 1-17-86	
	Jason Blair	17	vs. SCU, 1-16-02	
5.	Mike Whitmarsh	16	vs. Nevada, 12-29-83	
	Scott Thompson	16	vs. USIU, 1-9-86	
	Jason Keep	16	vs. UCLA, 11-26-02	
	Brice Vounang	16	vs. SMU, 11-28-03	

# Mike McGrain 14 vs. Winthrop, 12-30-03 David Fizdale 13 vs. UCI, 12-21-95 Wayman Strickland 13

1.

2.


Single -Game Assists

 Wayman Strickland
 12
 vs. LMU, 1-13;2-23-90

 Mike Whitmarsh
 12
 vs. Gonzaga, 1-19-90

 David Fizdale
 12
 vs. CP-SLO, 1-24-95

 Roy Morris
 12
 vs. UCSD, 12-14-02





### TEAM RECORDS

(Season)			
Games Played	32	2006-07	
Games Won	24	1986-87	
Games Lost	26	2003-04	
Best Winning %	.800	1986-87 (24-6)	
Points Scored	2403	1977-78; 2006-07	
Combined Score	267	1987-88 (USD 126, LMU 141)	
FT Percentage	.750	2004-05 (469x625)	
3-PT Percentage	.407	2003-04 (209-514); 2004-05 (211-519)	
(Single Game)			
Total Points	134	1973-74 (vs. La Verne)	
FG Made	58	1973-74 (vs. La Verne)	
FT Made	42	1993-94 (vs. UCI w/46 att.)	
3-Pt. FG Made	14	1992-93 (vs. Oral Roberts)	
		2002-03 (vs. Pepperdine)	
		2003-04 (vs. at Saint Mary's)	
		2004-05 (vs. Pepperdine, 3-5-05)	
FG % (min. 25 made)	.660	1990-91 (31x47; 1-17-91 vs. SMC)	
FT % (min. 15 made)	.941	2004-05 (16x17; 1-27-05 at SMC)	
3-PT FG % (min. 10 made)	.714	2003-04 (10x14; 12-29-03 at ASU)	
		2005-06 (10x14; 1-1-06 at Eastern Wash.)	
Rebounds	82	1973-74 (vs. Olivet Nazarene)	
Assists	32	1989-90 (2-17-90 vs. St. Mary's)	
Steals	17	1981-82 (1-9-82 vs. NeWesleyan)	
Blocks	10	1981-82 (1-9-82 vs. NeWesleyan)	

### INDIVIDUAL RECORDS

(Scoring)	-55	V.A. STARRE	A
One game (Div. II)	40	Robert "Pinky" Smith	1972-73
One game (Div. I)	37	Mike Whitmarsh	1982-83
	37	Marty Munn	1987-88
One Season	540	John Jerome	1989-90
	- 17	Jason Keep	2002-03
Two Seasons	931	Jason Blair	2002-03
Three Seasons	1224	Nick Lewis	2003-06
Four Seasons	1472	Stan Washington	1971-74
Season ppg ave.	19.3	John Jerome	1989-90
(Field Goals)	1000		1303 30
Career Made	621	Stan Washington	1971-74
Season Made	229	Stan Washington	1973-74
Single Game	19	Robert "Pinky" Smith	1972-73
(Field Goal %)		modern ramely same	13/2/3
Career	.582	Brian Bruso (354x608)	1992-97
Season	.647	Craig Cottrell	1988-89
Game	1.000	A. Thomas (10-10 vs. SJSU)	1990-91
(3-Pointers Made)	7.000	71. 111011ld3 (10 10 13.3330)	1330 31
Career	228	Ross DeRogatis	2006-07
Season	98	Ross DeRogatis	2006-07
Game	8	Ross DeRogatis(8-10 vs. SCU)	2004-05
	8	Ross DeRogatis(8-10 vs. Furman)	2005-06
	8	Mark Manor	1986-87
(3-Pointers %)		mark marior	1300 07
Career	.494	Brian Miles (85-172)	1995-98
Season	.511	Brad Lechtenberg (71-139)	2003-04
	.511	(Ranked #1 in nation)	2003 04
Game (min. 5 made)	1.000	Matt Delzell	2002-03
Same (min. 5 made)	1.000	(vs. USF, 3-9-03; 5-for-5)	2002-03
(Rebounds)		(13.031,3 3 03,3 101 3)	
Career	1002	Gus Magee	1966-70
Season	349	Paul Reynolds	1956-57
Game	24	Gus Magee	1969-70
(Free Throws Made)	24	dus Magee	1909-70
Career	358	Cliff Ashford	1963-65
Season	161	Cliff Ashford	1963-64
Game	21	Cliff Ashford	1964-65
(Assists)	21	Cilii Astilora	1904-03
Career	465	David Fizdale	1992-96
Season	195	David Fizdale David Fizdale	
Game	14	Mike McGrain (vs. Winthrop)	1995-96
Guille	14	Stan Washington	2003-04
		Stan washington	1973-74

### Single Season Rebounds

135	Player	Years	Reb	Ave.
1.	Gus Magee	68-69	344	14.3
2.	Paul Reynolds	57-58	289	13.1
3.	Gus Magee	69-70	306	12.2
4.	Paul Reynolds	56-57	349	12.0
5.	Robert Smith	71-72	290	11.1
6.	Robert Smith	72-73	292	10.4
7.	Neil Traub	73-74	277	10.3
8.	Neil Traub	74-75	251	9.7
9.	Bob Scotlan	70-71	225	9.4
10.	Art Wical	59-60	251	9.3

### Career Points Per Game

	Player	Years	GP	Pts	Ave.
1.	Stan Washington	71-74	81	1,472	18.2
2.	Robert Smith	71-74	74	1,295	17.5
3.	#Mike Whitmarsh	82-84	52	893	17.2
4.	Jim Fleming	59-61	55	942	17.1
5.	Cliff Ashford	56-59	70	1,164	16.6
6.	#Brice Vounang	03-05	57	911	16.0
	#Brandon Gay	03-05	53	849	16.0
7.	#Jason Blair	01-03	59	931	15.8
8.	Ken Leslie	56-59	77	1,174	15.2
9.	#Doug Harris	92-95	56	1,212	14.6
10.	Rick Cabrera	65-68	78	1,088	13.9

Minimum Two Seasons; # Div. I Only

### Season Points Per Game

	Player	Yrs.	Pts.	Ave.
1.	#John Jerome	89-90	540	19.3
2.	Stan Washington	73-74	519	19.2
3.	Cliff Ashford	64-65	484	19.0
4.	#Mike Whitmarsh	83-84	525	18.8
5.	Jim Fleming	60-61	506	18.7
6.	#Andre Laws	01-02	529	18.2
7.	Stan Washington	71-72	470	18.1
8.	#Jason Keep	02-03	540	18.0
9.	Robert Smith	72-73	503	17.9
10.	Cliff Ashford	63-64	461	17.7
#	Division I only			

### Miscellaneous

Minutes Played: 48

Mike Whitmarsh (vs. Gonzaga, 2 ot, 3-3-84)

Blocks In A Game:

6

Scott Thompson (vs. Santa Clara, 2-15-85) Dondi Bell (vs. LMU, 2-27-88) Brian Bruso (vs. Southern Utah, 1-4-97)

Steals In A Game:

7

Corey Belser (vs. Creighton, 12-31-04) Mike Whitmarsh (vs. Gonzaga, 2-19-83)

3-Pt. Att. In A Game:

13

Danny Means (vs. Gonzaga, 2-25-89) Brett Melton (vs. SMU, 11-28-03)

1973-74

### **USD 1,000 POINT CLUB**


4	Ctor Modelineton	1071 74	1472
1.	Stan Washington	1971-74	1472
2.	#Nick Lewis	2001-06	1453
3.	*Bob Bartholomew	1977-81	1394
4.	#Scott Thompson	1983-87	1379
5.	#Andre Laws	1998-02	1337
6.	#Ryan Williams	1994-99	1318
7.	Robert Smith	1971-74	1295
8.	Russ Cravens	1959-63	1234
9.	#Kelvin Woods	1988-92	1216
10.	#Doug Harris	1992-95	1212
11.	#Gylan Dottin	1988-93	1187
	#Brian Miles	1995-98	1187
12.	Ken Leslie	1956-59	1174
13.	Cliff Ashford	1963-66	1164
14.	#Sean Flannery	1992-97	1100
15.	Richard Harnett	1974-78	1090
	Ross DeRogatis	2004-07	1090
16.	Rick Cabrera	1965-68	1088
17.	#Wayman Strickland	1988-92	1040
18.	Ken Smith	1972-76	1023

<sup>\*</sup>Denotes Division I & II #Denotes Division I only

### **NICK LEWIS**

### **BOB BARTHOLOMEW**

### STAN WASHINGTON



### **100 POINT GAMES (FOR USD)**

USD 134 U. of La Verne

68


1987-88	USD	126	Loyola Marymount	141
1989-90	USD	119	Loyola Marymount	131
1959-60	USD	119	Azusa Pacific	75
1976-77	USD	114	CS Los Angeles	76
1986-87	USD	113	U.S. International	72
1989-90	USD	112	Loyola Marymount	119
1992-93	USD	112	Oral Roberts	78
1990-91	USD	108	U. of Portland	70
1991-92	USD	108	Centenary	92
1978-79	USD	107	U. of La Verne	63
1977-78	USD	106	CS Stanislaus	95
1971-72	USD	105	Chapman College	86
2002-03	USD	105	UC San Diego	62
2005-06	USD	104	Point Loma Nazarene	57
1991-92	USD	104	Loyola Marymount	106
1988-89	USD	104	Loyola Marymount	139
1974-75	USD	104	Cal Lutheran	72
1976-77	USD	104	CS Stanislaus	77
1969-70	USD	103	W. New Mexico	87
1977-78	USD	103	U. of La Verne	74
2001-02	USD	103	Portland	80
1990-91	USD	102	Southern Utah	91
1990-91	USD	102	Loyola Marymount	104
1960-61	USD	102	Biola University	61
1960-61	USD	102	Biola University	70
1970-71	USD	102	Cal Poly Pomona	90
1964-65	USD	101	Chapman College	91
1973-74	USD	101	Olivet Nazarene	91
1957-58	USD	100	U. of La Verne	80
1969-70	USD	100	UC Riverside	96
1976-77	USD	100	CS Dominguez	62
1977-78	USD	100	So. California Col.	96
1977-78	USD	100	Aurora	58
1989-90	USD	100	So. Utah State	91
2006-07	USD	100	San Francisco (ot)	103

10	OO PO	INTS (AGAINST US	SD)
1987-88 USD	126	Loyola Marymount	141
1988-89 USD	104	Loyola Marymount	139
1989-90 USD	119	Loyola Marymount	131
1959-60 USD	75	CS Los Angeles	124
1989-90 USD	112	Loyola Marymount	119
1969-70 USD	99	Tahoe College	119
1969-70 USD	92	CS Los Angeles	118
1987-88 USD	75	Loyola Marymount	115
1980-81 USD	62	UC Irvine	108
979-80 USD	78	San Francisco	106
990-91 USD	104	Loyola Marymount	106
992-93 USD	71	Southern Methodist	106
1961-62 USD	57	CS Fullerton	105
1971-72 USD	90	Chapman College	105
1988-89 USD	88	Loyola Marymount	104
1990-91 USD	102	Loyola Marymount	104
2006-07 USD	100	San Francisco (ot)	103
1989-90 USD	89	Pepperdine	102
1966-67 USD	72	Carroll College	102
1958-59 USD	42	Fresno State	101
1970-71 USD	91	Cal Poly-SLO	100
1979-80 USD	82	Loyola Marymount	100



# **USD ALL-TIME COACHING RECORDS**

TORERO	COAC	HING	RECOF	RDS
COACH	WON	LOST	PCT.	YRS.
Brad Holland#	200	176	.532	13
Jim Brovelli*	160	131	.550	11
Hank Egan#	156	126	.553	10
Phil Woolpert	90	90	.500	7
Bernie Bickerstaff	55	49	.529	4
Fon Johnson	24	31	.436	2
Les Harvey	15	36	.294	2
Bob McCutcheon	14	11	.560	1
Ken Leslie	11	16	.407	1
Ed Baron	6	20	.231	1
*Denotes Division I & II	#Division I	only	1000	- Y- 4



Year	Won	Lost	Pct.	Coach
(Div. II)				
1955-56	11	15	.420	Fon Johnson
1956-57	13	16	.448	Fon Johnson
1957-58	14	11	.560	<b>Bob McCutcheon</b>
1958-59	5	18	.217	Les Harvey
1959-60	10	18	.357	Les Harvey
1960-61	11	16	.407	Ken Leslie
1961-62	6	20	.231	Ed Baron
1962-63	6	19	.240	Phil Woolpert
1963-64	13	13	.500	Phil Woolpert
1964-65	15	11	.577	
	17			Phil Woolpert
1965-66		11	.607	Phil Woolpert
1966-67	14	11	.560	Phil Woolpert
1967-68	15	10	.600	Phil Woolpert
1968-69	10	15	.400	Phil Woolpert
1969-70	14	12	.538	Bernie Bickerstaff
1970-71	10	14	.417	Bernie Bickerstaff
1971-72	12	14	.462	Bernie Bickerstaff
1972-73	19	9	.679	Bernie Bickerstaff
1973-74	16	11	.593	Jim Brovelli
1974-75	11	15	.423	Jim Brovelli
1975-76	15	10	.600	Jim Brovelli
1976-77	20	7	.741	Jim Brovelli
1977-78	22	7	.758	Jim Brovelli
1978-79	19	7	.731	Jim Brovelli
(Div. I)				
1979-80	6	19	.240	Jim Brovelli
1980-81	10	16	.385	Jim Brovelli
1981-82	11	15	.423	Jim Brovelli
1982-83	12	14	.462	Jim Brovelli
1983-84	18	10	.643	Jim Brovelli
1984-85	16	11	.593	Hank Egan
1985-86	19	9	.679	Hank Egan
1986-87	24	6	.800	Hank Egan
1987-88	11	17	.393	Hank Egan
1988-89	8	20	.286	Hank Egan
1989-90	16	12	.571	Hank Egan
1990-91	17	12	.586	Hank Egan
1991-92	14	14	.500	Hank Egan
1992-93	13	14	.481	Hank Egan
1993-94	18	11	.621	Hank Egan
1994-95	11	16	.407	Brad Holland
1995-96	14	14	.500	Brad Holland
1996-97	17	11	.607	Brad Holland
1997-98	14	14	.500	Brad Holland
1998-99	18	9	.667	Brad Holland
1999-00	20	9	.690	Brad Holland
2000-01	16	13	.552	Brad Holland
2001-02	16	13	.552	Brad Holland
2002-03	18	12	.600	Brad Holland
2003-04	4	26	.133	Brad Holland
2003-04	16	13	.552	Brad Holland
2004-03		12	.600	Brad Holland
	18			
2006-07	18	14	.563	Brad Holland
Totals	731	686	.516	10 Coaches



**Phil Woolpert** 



Bernie Bickerstaff


On October 11, 2003, John Cunningham was inducted into the Chet and Marguerite Pagni Family Athletic Hall of Fame. Although he coached USD baseball for 35 years, Cunningham was an assistant basketball coach for fifteen years (1962-1977). He became the seventh inductee that was involved with the USD men's basketball program, joining Bernie Bickerstaff, Mike Whitmarsh, Gus Magee, Phil Woolpert, Scott Thompson and Jim Brovelli. All of these selections made huge impacts on USD basketball and helped pave the way to its current successful position in the

NCAA Division I ranks.



Gus Magee

# USD ATHLETIC HALL OF FAME



Mike Whitmarsh




Scott Thompson



Jim Brovelli



John Cunningham





Bernie Bickerstaff, '68 Former NBA GM and Head Coach for Charlotte, Washington, Denver, Seattle.

Bernie Bickestaff, '68
Head Coach/GM, Charlotte Bobcats
Head Coach, Washington Wizards
Head Coach/GM, Denver Nuggets
Head Coach, Seattle Supersonics
Assistant Coach, Washington Bullets

James Borrego, '01 Video Coordinator San Antonio Spurs

Jim Brovelli Assistant Coach, Washington Wizards Assistant Coach, Denver Nuggets

Michael Brown, '92 Head Coach, Cleveland Cavaliers Associate Head Coach, Indiana Pacers Assistant Coach, San Antonio Spurs Assistant Coach, Denver Nuggets

Hank Egan Assistant Coach, Cleveland Cavaliers Assistant Coach, Golden State Warriors Assistant Coach, San Antonio Spurs

David Fizdale, '96 Assistant Coach, Atlanta Hawks Assistant Coach, Golden State Warriors Asst. Video Coordinator, Miami Heat



Michael Brown, '92 Head Coach of Cleveland Cavaliers In only his second season (last year) at the helm, he led the Cavaliers to the NBA Finals



Eric Musselman, '87 Former Head Coach of Sacramento Kings, and Golden State Warriors

# USD PLAYERS IN THE NBA DRAFT

Stan Washington, 1974 Washington Bullets 4th Round/12th pick

Ken Smith, 1976 Golden State Warriors 10th Round/16th pick

Buzz Harnett, 1978 Golden State Warriors 6th Round/12th pick

Bob Bartholomew, 1981 San Antonio Spurs 8th Round/17th pick

Mike Whitmarsh, 1984 Portland Trailblazers 5th Round/18th pick

Scott Thompson, 1987 Washington Bullets 4th Round/12th pick Christopher Grant, '94
Assistant GM, Cleveland Cavaliers
VP Basketball Operations, Atlanta Hawks

Neal Meyer, 94
Assistant Coach, L.A. Clippers
Video Coordinator, Portland Trailblazers

Eric Musselman, '87
Head Coach, Sacramento Kings
Assistant Coach, Memphis Grizzlies
Head Coach, Golden State Warriors
Assistant Coach, Atlanta Hawks
Assistant Coach, Minnesota Timberwolves

Stan Washington Player, Washington Bullets

Friends Of USD
Joe Prunty, San Antonio Spurs
David Morway, Indiana Pacers
Dave Babcock, Milwaukee Bucks
Kyle Cummings, San Antonio Spurs

Photos Courtesy of the Cleveland Cavaliers, Charlotte Bobcats and Rocky Widner/NBA Photos/Getty Images



### **USD SPORTS MEDICINE**



Assoc. AD for Sports Medicine Carolyn Greer



Team Physician Dr. Paul C. Murphy



Associate Athletic Trainer
Paul Signorelli



Associate Athletic Trainer
Wil Filamore



Assistant Athletic Trainer Joe Parry

The department of sports medicine operates under the supervision of the University of San Diego's designated team physician, Paul C. Murphy MD, the associate director of athletics for sports medicine, Carolyn Greer, associate athletic trainers, and assistant athletic trainers. The sports medicine facility is located in the Jenny Craig Pavilion and is for the exclusive use of the University of San Diego student-athletes. This 2,400 square foot facility has defined taping, rehabilitation, and hydrotherapy areas. In addition, there are a private treatment/exam room, offices and storage. The entire athletic training staff takes great pride in the services rendered to over 400 student athletes through this facility. The USD athletic training room is clearly the top sports medicine venue in the West Coast Conference.





### WCC BASKETBALL TOURNAMENT RETURNS TO SAN DIEGO

The West Coast Conference Basketball Tournament moves to the state of California as the University of San Diego will host the conference's biggest event at the Jenny Craig Pavilion in 2008. For the sixth consecutive season, the men's championship will use an 8-Team/Play-In format, while the women's championship will use the traditional 1 vs. 8 format with no byes for the fourth straight year. The women will play March 6-9, 2008 and the men will square-off March 7-10, 2008.



### RESERVED SEATS NOW AVAILABLE!

Order tickets through the USD ticket office by calling (619) 260-7550.

Women's Event	
Women's All-Session Pass - General Adm.	\$30
Women's Single Session - General Adm.	\$10
Women's Single Session - Student/Youth	\$5
Women's Single Session - WCC Student	\$5
Men's Event	
Men's All-Session Pass - Reserved	\$100
Men's Single Session - Reserved	\$30
Men's Single Session - Student/Youth	\$10
Men's Single Session - WCC Student	\$10

### **WCC TOURNEY FORMAT**

#### Women's Format

For the fourth straight year the tournament will use the traditional No. 1 seed vs. No. 8 seed format for the women's championship. All eight WCC schools will play on the first day of the tournament with the No. 1 seed facing the No. 8 seed, the No. 2 seed facing the No. 7 seed, the No. 3 seed facing the No. 6 seed, and the No. 4 seed facing the No. 5 seed. The women will play the first round on March 6, 2008 with a day off on March 7th. Play will resume with the semifinals on March 8th and the championship game on March 9th.

#### Men's Format

Under the format that was adopted in 2003, the #5 through #8 seeds will compete in the opening round to determine who will advance to the next round of the tournament. Waiting for the winners in the quarterfinals will be the #3 and #4 seeds, who will have first round byes. The winners of the quarterfinal match-ups will go head-to-head with the #1 and #2 seeds, who will have byes through the first two rounds of the tournament.

### West Coast Conference Staff

Commissioner: Michael Gilleran
Associate Commissioner/SWA: Wendy Guthrie
Director of Championships: Ellen Moore
Director of Compliance: Christine Halsey
Director of Communications: Jae Wilson
Assistant Director of Communications: Will Kiss
Communications Assistant: Katie Glunt
Championships/Marketing Assistant: Whitney Strain


### 2008 WCC TOURNAMENT SCHEDULE

March 6 (Thu.)	
Women's First Round Session 1	12:00 PM*
Women's First Round Session 2	6:00 PM*
March 7 (Fri.)	
Men's First Round Session Game 1	6:00 PM*
Men's First Round Session Game 2	8:00 PM*
March 8 (Sat.)	
Women's Semifinal Session	12:00 PM*
Men's Quarterfinal Session	6:00 PM*
March 9 (Sun.)	
Women's Championship	1:00 PM**
Men's Semifinal Game 1	6:30 PM**
Men's Semifinal Game 2	8:30 PM**
March 10 (Mon.)	
Men's Championship	6:00 PM*

- \* The second game starts 30 minutes after the first game
- \*\* Game time subject to change due to television

### WWW.WCCSPORTS.COM

West Coast Conference Office 1250 Bayhill Dr., Suite 101, San Bruno, CA 94066 (650) 873-8622; FAX 873-7846



### NCAA COMPLIANCE

### I want to play Division I intercollegiate athletics at San Diego...

### What do I need to do in order to play at San Diego as a freshman?

If you intend to participate in Division I or II athletics as a freshman, you must register and be certified by the NCAA Initial-Eligibility Clearinghouse. Your high school counselors should provide you with a student-release form and a brochure titled, "NCAA Guide for the College-Bound Student-Athlete." In order to be registered with the clearinghouse, you must complete the student-release form and mail the top (white) copy of the form to the clearinghouse along with the \$50 registration fee. Give the yellow and pink copies of the form to a highschool official, who then sends the yellow copy, along with an official copy of your high-school transcript that includes your SAT or ACT score(s), to the clearinghouse. Your high school should keep the pink copy for its files. You may also register online at www.ncaaclearinghouse. net. After graduation and before the school closes for the summer, your school also must send the clearinghouse a copy of your final transcript that confirms graduation from high school. Your counselors can obtain registration materials, at no cost, by calling the clearinghouse at (319) 337-1492 or (877) 262-1492.

### How do I know if I'm being recruited?

You become a "prospective student-athlete" when you start ninth-grade classes. Before the ninth grade, you become a prospective student-athlete if a college gives you (or your relatives or friends) any financial aid or other benefits that the college does not provide prospective students generally. You become a "recruited prospective student-athlete" at a particular college if any coach approaches you (or any member of your family) about enrolling and participating in athletics at that college. Activities by coaches that cause you to become a recruited prospective student-athlete are (1) providing you with an official visit; (2) placing more than one telephone call to you or any other member of your family; or (3) visiting you or any other member of your family anywhere other than the college campus.

**Boosters:** In addition to general recruiting regulations, no alumni, boosters or representatives of a college's athletics interests can be involved in your recruitment. There can be no phone calls or letters from boosters. If a USD booster is contacting you, please call the San Diego Compliance Office as soon as possible at (619) 260-7577. Don't risk your NCAA eligibility!

### When can I talk to the coach and have him/her see me play?

Telephone Calls: In Football, a prospect may receive one phone call in May of the prospects junior year in high school and may start receiving additional calls after September 1 of your senior year. After this, a college coach is limited to one telephone call per week to you (or your parents or legal guardians), except that unlimited calls to you (or your parents or legal guardians) may be made under the following circumstances: (1) during the five days immediately before your official visit by the college

you will be visiting; (2) on the day of a coach's off-campus contact with you by that coach; (3) on the initial date for signing the National Letter of Intent in your sport through two days after the initial signing date; and (4) you (or your parents) may telephone a coach at your expense as often as you wish. After a National Letter of Intent is signed, unlimited calls may be placed to the prospect.

Off-Campus Contacts: A college coach may contact you in person off the college campus only on or after July 1 after the completion of your junior year in high school. The contact must take place on the prospect's high school campus and follow restrictions on the sport's recruiting calendar. A contact is any face-to-face meeting between a college coach or athletics staff member and you or your parents, during which any of you say more than "hello." Also, any such face-to-face meeting that is prearranged or that takes place on your campus, at an organized competition or practice involving you or your high school, preparatory school, two-year college or all-star team shall be considered a contact, regardless of the conversation. However, a college coach may visit your high school (with the approval of your high school principal) only once a week during contact period.

Evaluations: An evaluation is any off-campus activity used to assess your academic qualifications or athletics ability, including a visit to your high school (during which no contact occurs) or watching you practice or compete at any site. In football, a coach has three evaluation opportunities and six contact opportunities. Once you sign a National Letter of Intent, you may be evaluated an unlimited number of times by a college coach from the college with which you have signed.

Letters: Letters and printed recruiting information may be sent to you starting September 1<sup>st</sup> at the beginning of your junior year in high school. However, you may still contact a university prior to this date to receive general (non-athletic related) information. You may also complete an athletic questionnaire prior to this date.

#### What Can I Receive from San Diego?

You (or your family) may not receive any benefit, inducement or arrangement, such as cash, clothing, camp, improper expenses, transportation, gifts or loans to encourage you to sign a National Letter of Intent or attend an NCAA college.

Who do I contact with any Questions on Eligibility?

You may contact Shaney Fink, USD's
Associate Director of Athletics for Compliance
and Student Services/SWA at 619-260-4755 or
by email at fink@sandiego.edu.





Dr. Mary E. Lyons President

### A Message From President Lyons

The University of San Diego is very proud of the student-athletes that represent our institution on 16 men's and women's NCAA Division-I athletic teams. These are proud and serious competitors, honored to represent the University. The dedication you witness on the playing fields, on the court, on the course, or in the water is greatly matched in the classrooms, the laboratories, on stage, or in the community. Last year thirty-eight percent of our student-athletes carried a grade-point average above 3.2, and ten of our teams had a cumulative grade-point average above 3.0.

Athletics is vital to the University of San Diego, a way students, faculty, staff and alumnicome together as one community. I am both a university president and a Torero fan; I look forward to sharing the excitement of Torero athletics with our many fans.



Dr. Julie Sullivan V.P. Provost



Mr. Paul Bissonnette V.P. Finance & Administration



Ms. Carmen M. Vazquez V.P. Student Affairs



Dr. Timothy O'Malley V.P. University Relations



Msgr. Daniel Dillabough V.P. Mission & Ministry

### University of San Diego Mission Statement

The University of San Diego is a Roman Catholic institution committed to advancing academic excellence, expanding liberal and professional knowledge, creating a diverse and inclusive community, and preparing leaders dedicated to ethical conduct and compassionate service.

### University of San Diego Vision Statement

The University of San Diego is becoming a nationally preeminent Catholic university known for educating students who are globally competent, ethical leaders working and serving in our complex and changing world.

The University of San Diego is a Roman Catholic institution committed to advancing academic excellence, expanding liberal and professional knowledge, creating a diverse and inclusive community, and preparing leaders dedicated to ethical conduct and compassionate service.





# KY SNYDER Executive Director of Athletics

Ky Snyder was named Executive Director of Athletics at the University of San Diego on December 10th, 2003. Dr. Mary E. Lyons, USD President, introduced Snyder who returns to USD where he was Director of Athletic Development from 1990 to 1996. He came back to USD from the San Diego International Sports Council where he held the position of President.

With the San Diego International Sports Council, Snyder's primary responsibility was to promote San Diego/Tijuana as the preferred region for sporting events and activities that benefit the community both economically and socially. Accomplishments of the Sports Council bid efforts during Snyder's tenure included securing San Diego

the 1997 and 1998 ESPN Summer X Games, the Suzuki Rock & Roll Marathon, the 1999 Major League Soccer All-Star Game, the inaugural Bank of America/U.S. Olympic Cup, NCAA Division I Men's Basketball First & Second Round (2001) contests, the NCAA Division I Women's Volleyball Championships (2001) and Super Bowl XXXVII.

In the spring of 2001, Snyder was named the President of the San Diego Super Bowl XXXVII Host Committee. He is a member of the Board of Directors of the San Diego NFL Youth Education Town and the San Diego Super Bowl Task Force. Snyder was also the Executive Director of the San Diego International Sports Foundation.

Prior to joining the SDISC, Snyder was the Director of Athletic Development at the University of San Diego for six years. At USD he was responsible for establishing the Torero Athletic Association, fund-raising efforts for athletics, managing athletic special events and generating corporate sponsorship of athletics.

At USD he oversees an athletic department with sixteen NCAA Division I intercollegiate teams and approximately 400 student-athletes. He is responsible for all administrative, management and supervisory aspects of the Department of Athletics. Additionally, he oversees the strategic long-range planning and monitoring of budgets, personnel, programs, facilities, fundraising, promotions and marketing, and public relations for an NCAA Divi-

sion I program consisting of eight sports for men and eight sports for women. He serves on the NCAA Division I Football Rules Committee, the West Coast



The Snyder Family on a recent trip to Alaska (1-r): Sue, Sydney, Cammy, Riley, Ky and Don Hegerle (Sue's father).



Snyder played football at San Diego State University. He holds a Bachelor's degree in Marketing from San Diego State University and has studied in the Master's Leadership Program at the University of San Diego. He is a guest lecturer at the University of San Diego's MBA Sports Management program and the SDSU Hospitality Management program.

Snyder, who has been a San Diego resident for 25 years, has a very athletic family. His wife, Sue, was a former standout member of the United States women's national volleyball team who played at San Diego State and also coached the Aztecs and University of San Diego's women's volleyball teams. In addition, Snyder's father, Lester, held the position as President of the United States Tennis Association.

The Snyder's reside in Poway with their son Riley (age 14), daughter Sydney (age 11) and daughter Cammy (age 8).





### Mike Matoso, Senior Associate Director of Athletics

Mike Matoso, in his ninth year at USD, begins his third year in the position of Senior Associate Athletic Director. He will have the responsibility for the day-to-day operation and management of the department including compliance, personnel, programs, facilities and operations. Mike also supervises the baseball, men's tennis, men's soccer, women's swimming & diving, and softball programs.

Matoso had held the title of Associate Athletics Director for Compliance and Administration since the Fall of 2003, and was the department's Compliance Coordinator for five years. Mike started his Torero career as the department's Academic Support Coordinator.

Prior to USD, he spent three years as the Academic Counselor at USC where he worked with the football, baseball, women's soccer, swimming and volleyball programs. Prior to USC, Mike served as the Academic Advisor for all 18 intercollegiate programs at Cal Poly San Luis Obispo for two years. He earned both his B.S. degree in Physical Education (1993) and M.A. in Education, Counseling (1994) from Cal Poly. He was also a starting pitcher for the Mustangs baseball team that participated in the Division II College World Series. Mike and his wife, Kelly, reside in Carlsbad with their three children, Abigail, Cole and Brody.



# Dan Yourg, Associate Director of Athletics/Business Affairs

Dan Yourg, Associate Director of Athletics, has been a member of the USD Athletics Department since the fall of 1985. His main duties include overseeing the department's budget and business operations.

Yourg oversees football, women's & men's rowing, Strength & Conditioning, and Athletic Equipment Services. In addition, he is the department liaison to USD's Financial Aid, Budget & Treasury, Bursar, Campus Card, Computer Services, Housing, Dining Services and Bookstore. Additionally, Yourg is the Athletic Department contact for NCAA directed annual audits, coordinates the USD Equity in Athletics Disclosure Act (EADA) report, the NCAA Student Athlete Opportunity Fund and the NCAA Special Assistance Fund for Student-Athletes. Yourg is a national member of CABMA, the College Athletic Business Management Association. He has volunteered himself in the San Diego community serving as Chairman of The Board of Directors for Wayback, Inc., of San Diego, a recovery home for alcoholic men.

Yourg received his Bachelor's (Sociology, 1980) and Master's (Social Work, 1986) degrees from the University of Wisconsin, where he was a nose guard on the Badgers' football team. He played four years and was a letter winner. Yourg is an inductee of the St. Viator High School (Arlington Heights, Illinois) Athletic Hall of Fame. Dan and his wife Virginia, a USD alumnus, are the parents of three sons, John, Thomas and Michael.



### Shaney Fink, Associate Director of Athletics/SWA

Shaney Fink begins her eighth year with USD and her third in the role of Associate Director of Athletics for Compliance and Student Services/Senior Woman Administrator. Prior to her current position, she was Assistant Director of Athletics for Academics and Student Services, and since her arrival at USD has overseen the Academic Support Program.

During the 1999 season she assisted the Torero volleyball coaching staff, helping the Toreros to a 23-6 record and second round finish in the NCAA Tournament. Prior to USD she gained coaching experience at the high school, college and international levels for four years. She capped off a stellar collegiate career (1990-93) at Cal Berkeley and won selection to the All-Pac 10 Decade Team.

Fink earned her B.A. in Social Science from Berkeley in 1994. In the spring of 2004 she earned her Masters Degree at USD in Counseling. Shaney and her husband, Tom Vorkoper, reside in Encinitas with their son, Lucas, and daughter, Mia.



### Brian Fogarty, Associate Director of Athletics/Development

Brian Fogarty enters his 12th year in USD athletics administration where he is Associate Director of Athletics for Development. He took over this post after spending thirteen years as USD's head football coach. He directed USD's football program to eleven seasons of .500 or better records and guided their move from the Division III ranks to the NCAA I-AA level in 1993. In 2003 he was named USD's "Administrator of the Year."

His primary responsibilities are with overseeing the department's fund raising efforts and in staffing the athletic Executive Cabinet. He also oversees the USD Athletics Marketing department. He co-directed the capital campaign for the Jenny Craig Pavilion, which opened its doors in October of 2000. Brian and his wife Denise, married in the summer of 2004, reside in the Scripps Ranch area of San Diego.

Brian and his wife Denise were married in 2004. Between them they have six grown children and five grandchildren. Three of their children are alumni of USD.





# Carolyn Greer, Associate Director of Athletics/Sports Medicine

Carolyn Greer enters her 30th year as the Head Athletic Trainer for the University of San Diego department of athletics. Three years ago she was promoted to the position of Associate Director of Athletics for Sports Medicine. She is assisted by Paul Signorelli, Wil Filamor and Joe Parry.

In 2007 she received the San Diego State University Distinguished Alumnus award for the Department of Exercise and Nutritional Sciences and also the Most Distinguished Athletic Trainer Award for the National Athletic Trainers' Association. Three years ago Carolyn was named the 2005 Thomas F. Burke Employee-of-the-Year for the Student Affairs Division. Over the years she has taught Sports Medicine classes at San Diego State University, as well as presented at professional meetings. She oversees seventeen intercollegiate teams and 400 USD student-athletes. The Sports Medicine staff provides injury prevention, immediate care, and rehabilitation for USD's intercollegiate athletes, as well as covering the intercollegiate events. As an Adjunct Professor for San Diego State University, she participates in the clinical education of athletic training students.

A 1975 graduate of San Diego State University, Carolyn was certified as an Athletic Trainer and went on to earn her Master's Degree in Sports Medicine. Carolyn, and her husband Jeff, reside in the Pacific Beach area of San Diego with their two boys, David (senior at USD) and Jason (sophomore at USD).



# Andy Fee, Associate Dir. of Athletics/Facilities & Operations

Andy Fee is in his fifth year at USD, and his first in the position of Associate Director of Athletics/Facilities and Operations.

Fee will oversee all the scheduling, field maintenance and purchasing for the department's athletic venues. He also is the sport superviser for women's soccer, men's & women's cross country, women's track and men's golf.

Fee came to USD from Arizona State University where he was Assistant Director of Facility Operations for Athletics for two seasons. Before that he was Facility Supervisor for the ASU Student Recreation Complex. Besides his work at ASU, he developed Athletics and Management skills with the NFL Cardinals, Fiesta Bowl and PGA Phoenix Open.

From Scottsdale, Arizona, he earned his B.A. in Political Science with a minor in History from Arizona State University, and his M.A. in Education from the University of Phoenix. Andy and his wife, Nicole, reside in North Park.



# Ted Gosen, Associate Director of Athletics/Media Relations

Ted Gosen, Associate Director of Athletics for Media Relations, is in his 27th year. He oversees all public relations activities, publications, athletic website and information services for the athletic department, in addition to hosting the media at USD events. He is assisted by Chris Loucks and Ryan McCann.

In 1981 Ted received his Master of Science degree in Sports Administration from St. Thomas University in Miami, Florida. A 1979 graduate of San Jose State University, he earned his Bachelor's degree in Business Administration. In addition to his SID duties, Ted is a member of the College Sports Information Directors of America (CoSIDA); a member of USD's Athletic Hall of Fame Committee; and teaches a bowling class through the USD recreation department. Ted received his 25-year award from CoSIDA this past July at the CoSIDA convention held in San Diego.

Ted and his wife Terri, a 1983 USD graduate, reside in Poway with their four daughters: Katie (a junior at USD), Colleen, Claire and Erin.

### USD ATHLETICS MISSION & VISION STATEMENT



#### Department of Intercollegiate Athletics Mission Statement

As part of the University of San Diego, a Roman Catholic University, the Department of Intercollegiate Athletics is committed to advancing academic and athletic excellence and enhancing students' lives while promoting the University of San Diego.

#### Department of Intercollegiate Athletics Vision Statement

As part of the University of San Diego, a Roman Catholic University, the Department of Intercollegiate Athletics is educating its student-athletes while building leadership and teamwork qualities and a reputation as winners on and off the field of play.





### Chris Morales

Assistant Director for Marketing

Chris Morales enters his third year with the USD athletics department. He oversees all promotional activities for USD Athletics, client services for corporate sponsorship, group activities and on/off campus organizational involvement at athletic events

Prior to USD, Chris worked at Louisiana State University as Graduate Marketing Assistant overseeing women's soccer, men's basketball, baseball, and corporate sponsor

fulfillment. Before LSU, Chris spent time with the Virginia Tech Athletic Development serving briefly as interim director of marketing and helped coordinate NCAA events with women's basketball, golf, and soccer.

Chris is a 2004 graduate of Virginia Tech where he earned his B.A. in Marketing Management. He is from Ashburn, Virginia.



Kari Logan
Asst. Dir. for Athletic Development

Kari Logan enters her third year in the position of Assistant Athletic Director for Development. She oversees the annual athletic giving campaign and organizes all the athletic fundraising events and booster clubs for the department.

Prior to joining the USD staff, Kari worked at San Diego based Elite Racing, Inc. where she was the Event Director for several running events including the Carlsbad 5000, Junior Carlsbad, Arturo Barrios Invitational and the

Phoenix Children's Hospital Kids Rock. Kari also served as the Entertainment Coordinator for the Rock 'n' Roll Marathon. Before Elite Racing, Kari was at UC Santa Barbara, where she was the Assistant Director of Marketing and Promotions for the Gaucho Athletic department.

From Thousand Oaks, CA. she earned her B.A in Communication Studies with a minor in Management in 1996 from New Mexico State University, where she was a four year starter for the Aggie volleyball team.



### Maggie Sinclair

Mgr. of Athletic Equipment Services

Maggie Sinclair started at USD in May of 2006 when she was hired as the Manager of Athletic Equipment Services. Her responsibilities include the purchasing, maintenance, fitting, organization, and distribution of equipment inventory for USD Athletics.

Prior to USD, Maggie worked at San Diego State as the Assistant Manager of Equipment Services from 2004-2006. She helped supervise a staff of over a dozen

full-time and student equipment managers in the daily operation of an Equipment Services Department that serviced eighteen varsity sports.

Maggie has a bachelor's degree from the University of Notre Dame and a master's degree in Sports Management from the University of Connecti-Cut. She is a certified member of the Athletic Equipment Manager's Associa-



### Chris Loucks

Asst. Director of Media Relations

Chris Loucks is in his third year as Asst. Dir. of Media Relations. His duties include coordinating radio and TV, producing media guides, press releases, brochures and game programs for numerous Torero sports. Loucks also updates and maintains the athletic website for the sports that he covers.

Prior to USD, Loucks was a graduate assistant at Gonzaga University where he served as the primary media contact for women's soc-

cer, baseball, and men's and women's tennis. He also served as a Media Relations Assistant at UC Riverside from 2002-2004 serving as the Highlanders' primary media contact for men's soccer and softball. Loucks also worked in the Sports Information offices at Cal State Fullerton and Saddleback College.

In 2002, Loucks received his B.A. in Communications with an emphasis in public relations from Cal State Fullerton. He is currently working on his master's in sport and athletic administration from Gonzaga.



### Matthew Parr

Athletic Facilities & Operations

Matthew Parr enters his first year with the USD athletics department as the Assistant Director for Facilities and Opera-

He assists Andy Fee in overseeing all the scheduling, field maintenance and purchasing for the department's athletic

Prior to USD, Parr was a work study student under Andy Fee and John Martin for four years and was also a member of

the USD cross country team and served on the USD Student-Athlete Advisory Council.

Matthew is a 2007 graduate of USD where he earned his B.A. in History and Political Science. Parr resides in El Cajon, Calif.



### Ryan McCann Media Relations Coordinator

Ryan McCann is in his third year as the media relations coordinator. His duties include radio and TV liaison, producing media guides, press releases, brochures and game programs for numerous Torero sports. McCann also updates and maintains the athletic website for the sports that he is responsible for.

Prior to USD, McCann spent one year in South Korea teaching English to elementary and middle school students and was a SID stu-

dent assistant at Linfield College.

In 2004, McCann received his B.A. in Mass Communications from Linfield College.





### Josh Lawrence Director of Jenny Craig Pavilion

Josh Lawrence begins his fifth year as the Director of the Jenny Craig Pavilion. He came to USD after 7 years at UC San Diego, where his responsibilities included managing the RIMAC Arena. Josh's duties included coordinating all events, from athletic competition to the presentation of concerts and special events, as well as maintenance throughout the Sports Facilities at UC San Diego.

Here at USD, Josh's responsibilities

will include scheduling, staffing and all management aspects of the Jenny Craig Pavilion. In this capacity he will manage the daily operations of the facility, including event management and marketing of the Pavilion.

Josh received his B.S. from UC San Diego in 1993 with a double major in Political Science and U.S. History. Josh and his wife, Lisa, reside in San Diego.



# Branda Cook Asst. Dir. of Jenny Craig Pavilion

Branda Cook joined the University of San Diego as the Assistant Director of the Jenny Craig Pavilion in May 2006. She works in coordination with the Director of the Pavilion to ensure smooth facility operation with a focus on student employee management and liaison to other USD departments and vendors.

Branda began her employment at the University of San Diego in 2002 as the Assis-

tant Director of Operations for the Ernest Hahn University Center. She was responsible for the day-to-day operation of the facility ensuring a clean, fun and safe environment while motivating, mentoring and managing student staff that worked in the Center. Prior to USD, she taught Life Science and Physical Science at the Community Learning Center for Mira Costa Community College for six years. Additionally, Branda served as the General Manager of two retail stores for four years.

A USD 1997 aluma with a B.A. Marine Science, emphasis in Biology. Branda is currently working toward her Masters of Marine Science at USD.



# Stephane Rochet Dir. of Athletic Performance Training

Stephane Rochet is in his first year as Director of Athletic Performance Training at USD. Prior to coming to USD, Rochet worked as an assistant strength coach at UCLA and at Indiana University and was a police officer in Newport Beach.

Rochet received his Master's in Sports Administration from the University of Ohio. In addition, he holds the USAW Level I certifi-

cation, Russian Kettlebell Certification and is a certified CrossFit Instructor.



### Kathy Marpe

Game Operations Manager

Kathy Marpe is in her second fulltime season as the department's Game Operations Manager. She will be responsible for all game-day operations, including supervision of security, parking, visiting teams, game-day staffing, scheduling of officials, and assisting JCP staff with ticketing responsibilities.

No stranger to the USD Athletic Family, Kathy was the Torero head women's basketball coach for 25 years until she retired

from coaching in the spring of 2005. A two-time WCC Coach of the Year, Marpe won two West Coast Conference tournament titles (1993, 2000) with the team advancing to the NCAA's both seasons. She totaled 294 USD victories and 381 career collegiate wins.



### Sarabeth Pollock

Coor. of Athletic Academic Support

Sarabeth Pollock begins her third year as the Coordinator of Athletic Academic Support for USD. She has worked as a tutor in the Athletic Department since the fall of 2001. She serves as the academic advisor for all sports except Football and Rowing. Her responsibilities include the supervision of the Study Hall and the administration of the tutoring and mentoring programs. Currently, the Academic Support Program employs over 25 tutors who rep-

resent a variety of majors across campus, as well as over 12 mentors who are graduate students pursuing their masters degrees in USD's Counseling Program.

Sarabeth graduated from USD in 2002 in the Honors Program, earning her Bachelor of Arts degree in Political Science and History. She speaks Spanish and French fluently. A 5th generation San Diegan, she resides in Point Loma with her family. In her spare time, Sarabeth enjoys working on her novel that she hopes to have published by the end of the year.



### **Keddy Saunders**

Coor. of Student Athlete Services

Keddy Saunders begins his first year as the Coordinator of Student-Athlete Services for USD. He coordinates the CHAMPS/Life Skills program which promotes the personal development of student-athletes. Also, he is the academic advisor to football, women's rowing and men's rowing.

Keddy is from nearby Horizon. He earned a degree in Business Administra-

tion with an emphasis in Finance and Real Estate from USD in 2003. A transfer from SDSU, he was a three-year member of the USD football team between 2000-2003. Saunders has worked for J.P. Morgan and Chase and Smith & Barney and decided to return to USD because he wanted to work with student-athletes. In the fall, Keddy will enroll in the masters program for Business and Corporate Law.



Dr. Paul C. Murphy Team Physician



Wil Filamor Assoc. Athletic Trainer



Paul Signorelli Assoc. Athletic Trainer



Joe Parry Asst. Athletic Trainer



Father Owen Mullen University Chaplain



Sierra Foster Asst. Dir. Ticket Services



Charlene Ables Executive Assistant



Donna Holston Executive Assistant



Holly Keener Adm. Assistant



Linda Coppa Adm. Assistant



Cyndi Casillas Adm. Assistant



Katie Solie Adm. Assistant



Cindy Fisher Women's Basketball




Rich Hill Baseball



Ron Caragher Football



Jennifer Petrie Volleyball



Will Guarino Cross Country



Tim Mickelson Men's Golf



Seamus McFadden Men's Soccer



Ada Greenwood Women's Soccer



Tom Hagedorn Men's Tennis



Sherri Stephens Women's Tennis



Melissa McElvain Softball



Mike Keeler W. Swimming & Diving



Brooks Dagman Men's Rowing



Kim Cupini Women's Rowing



John Cunningham



Gary Becker Dir. of Transportation Dir. of Campus Recreation Intercollegiate Camps Dir. Football Admin. Asst.



Jenny Gilmore



Janet Engelman





Andy Masur, Play-by-Play

## Andy Masur Voice of Torero Basketball

XX Sports Radio (1090 AM and 105.7 FM) and the University of San Diego have picked Andy Masur to be the Torero men's basketball play-by-play announcer for the upcoming 2007-08 season. In May of 2007 the University of San Diego and Broadcast Company of the Americas announced an agreement that grants BCA the right to carry USD men's basketball games on XX Sports Radio and Torero football games on San Diego 1700 AM.

Masur, 40, recently completed his first season announcing San Diego Padres baseball games on XX Sports Radio with Ted Leitner and Jerry Coleman. Before coming to San Diego he worked at WGN Radio in Chicago where he was a pregame and postgame host for Cubs broadcasts since 1999. The past four years on WGN Radio he helped with limited play-by-play

of Cubs games. Additionally, he handled the play-by-play broadcasts for Loyola-Chicago men's basketball games the past five seasons on AM 1160.

A 1989 graduate of Bradley University,

Masur began his broadcasting career working as a top-40 DJ in Peoria, Illinois for six years. Upon moving back to the Chicago area, he started out as a radio traffic reporter, and radio talk-show host and sports reporter. He hosted an overnight show on the One-on-One Sports network before getting hired by WGN.

Jack Cronin, executive producer with XX Sports Radio, will handle all the pre and post game shows of Torero men's basketball broadcasts.



### **USD TV Schedule**

Date	Opponent	Channel	Time	
Nov. 17	UNLV	4SD	6 p.m.	
Nov. 19	SDSU	4SD	7 p.m.	
Nov. 22	vs. USC#	ESPN2	9 p.m.	
Nov. 23	TBD#	ESPN2 or U	TBD	
Nov. 25	TBD#	ESPN2 or U	TBD	
Dec. 15	Stephen F. Austin	4SD	1 p.m.	
Dec. 29	@ Kentucky	ESPN2	2 p.m.	
Jan. 12	San Francisco	4SD	6 p.m.	
Jan. 19	@ Gonzaga	KHQ/FSN	1 p.m.	
Jan. 26	Santa Clara	4SD	6 p.m.	
Feb. 4	@ Loyola Marymount	FSNW	7 p.m.	
Feb. 11	@ San Francisco	ESPN2 or U	8 p.m.	
Feb. 16	Portland	4SD	6 p.m.	
Feb. 18	Gonzaga	ESPN2	8 p.m.	
Mar. 1	Pepperdine	4SD	6 p.m.	
Mar. 3	Loyola Marymount	ESPNU	7 p.m.	
Mar. 9	WCC Semi Finals	ESPN2	TBD	
Mar. 10	WCC Championship	ESPN	6 p.m.	

# denotes the Anaheim Classic to be played at the Anaheim Convention Center. The Nov. 23 game will be against either Southern Alabama or Miami of Ohio.



Steve Quis 4SD Play-by-Play



Jim Brogan 4SD **Color Analyst** 







### **USD** Media Relations



Ted Gosen Associate Director of Athletics for Media Relations

27th Year M.S. Sports Administration St. Thomas University (1981) B.A. Business Administration San Jose State (1979)



Chris Loucks
Asst. Director of Media Relations

**3rd Year**Cal State Fullerton (2002)
B.A. Communications



Ryan McCann Media Relations Coordinator

**3rd Year** Linfield College (2004) B.A. Mass Communications

#### MEDIA RELATIONS DEPARTMENT

Assoc. AD/Media Relations: Ted Gosen
Office/Home Phone: 619.260.4745/858.486.3284
Email: tgosen@sandiego.edu
Asst. Director of Media Relations: Chris Loucks
Office/Cell: 619.260.7930/619.954.2825
Email: cloucks@sandiego.edu
Media Relations Coordinator: Ryan McCann
Office/Cell: 619.260.2323/541.760.6359
Email: rmccann@sandiego.edu
Office Fax: 619.260.2990
Press Row Phone: 619.767.3928

#### USDTOREROS.COM

#### On The Internet

Updated information on the USD basketball team and Torero athletics is available on the USD athletic department's home page on the Internet. The address is: www.usdtoreros.com. Information includes current schedules and results, roster, latest press releases, statistics, coach and player profiles and much more. Every game can also be heard via live audio streaming.



### **USD** Primary Media Outlets

#### KNSD (NBC), Channel 7/39

Jim Laslavic, Sports Director Jim Stone, Sports; Derek Togerson 225 Broadway San Diego, CA 92101 (619) 578-0226/0227 Fax: 578-0202

#### KFMB (CBS), Channel 8

Kyle Kraska, Sports Director John Howard, Sports PO Box 85888 San Diego, CA 92186 (858) 495-7587 Fax:560-0627

#### KGTV (ABC), Channel 10

Ben Higgins, Sports Director Steve Smith, Sports 4600 Air Way San Diego, CA 92102 (619) 237-6324/6372 Fax: 527-0369

#### KUSI (IND), Channel 51/9

Paul Rudy, Sports Director Rick Willis, Sports PO Box 719051 San Diego, CA 92171-9051 (858) 505-5047/5033 Fax: 576-9317

#### **Channel 4 San Diego**

Dennis Morgigno, Program Director Nick Davis & Jason Bott, Michael Saks Sports Producers John Weisbarth & Steve Quis, 1370 India Street, 2nd Floor San Diego, CA 92101 (619) 266-5236 Fax: 595-0168

#### KSWB (WB), Channel 5

7191 Engineer Road San Diego, CA 92111 (858) 573-6500 Fax: 573-6600

#### XETV (FOX) Channel 6

C.S. Keys, Sports Director 8253 Ronson Road San Diego, CA 92111 (858) 650-5489 Fax: 279-0061

#### SAN DIEGO UNION-TRIBUNE

Chuck Scott, Sports Editor Nick Canepa & Tim Sullivan, Columnists Hank Wesch & Nicole Vargas, Sports PO Box 120191 San Diego, CA 92112 (619) 293-1343 Fax: 260-5078

#### NORTH COUNTY TIMES

Loren Nelson, Sports Editor Steve Scholfield, Columnist Tom Shanahan 207 East Pennsylvania Ave. Escondido, CA 92025 (800) 200-1601 Fax: (760) 740-5045

#### LOS ANGELES TIMES

Bill Dwyre, Sports Editor T.J. Simers, Columnist Times Mirror Square Los Angeles, CA 90053 (800) 528-4637 Fax: (213) 237-7876

#### ASSOCIATED PRESS

Bernie Wilson, Sports Editor PO Box 191 San Diego, CA 92112 (619) 231-9365 Fax: 291-2098 LA: (213) 626-1200 LA Fax: (213) 346-0200

#### XX Sports Radio (1090 AM/105.7 FM)

3655 Nobel Drive, #470 San Diego, CA 92122 (858) 453-9153 Fax: 453-9157

#### KFMB Radio (760 AM)

7677 Engineer Road San Diego, CA 92111 (858) 292-7600 Fax: 279-7676

#### KOGO (600 AM)

Cliff Albert, Program Director Jim Charvat & Rick Hill, Sports 9660 Granite Ridge Drive San Diego, CA 92123-2657 (858) 560-6671 Fax: 715-3363/3364

### **MEDIA INFORMATION**


All requests for credentials should be made at least one day in advance. Passes will be left at Will Call. Cumulative statistics and game programs will be furnished before the game. After the game, coaches and selected players will be available after a ten-minute cooling down period in the Scripps Media Room. Approximately 10 minutes after the game, a final box with stats and play-by-play will also be available. Seating for media will be at floor level along courtside. To insure a seat, please notify the Media Relations Office at least one day in advance. There are no player interviews on game days until the completion of the contest. Media interested in interviewing either the coaches or players, or in attending practices, contact Ted Gosen at (619) 260-4745.



#1 Brandon Johnson 6-0 Junior Guard Houston, TX




#2 Daniel Fleming 6-7 Junior Forward Murrieta, CA



#3 Devin Ginty 6-2 Freshman Guard Alta, CA



#11 Trumaine Johnson 6-2 Freshman Guard Houston, TX




#12 Chris Lewis 6-7 Sophomore G/F Bedford, TX



#13 Danny Brown 6-4 Junior Guard Olathe, KS



#15 Ray Murdock 6-3 Junior Forward Phoenix, AZ



#20 Patrick Lacey 6-6 Sophomore Forward Sacramento, CA



#21 Gyno Pomare 6-8 Junior Center Oceanside, CA




#22 Rob Jones 6-6 Freshman Forward San Francisco, CA



#23 De'Jon Jackson 6-1 Sophomore Guard Fresno, CA



#32 Josh Miller 6-7 Freshman F/C Chino Hills, CA



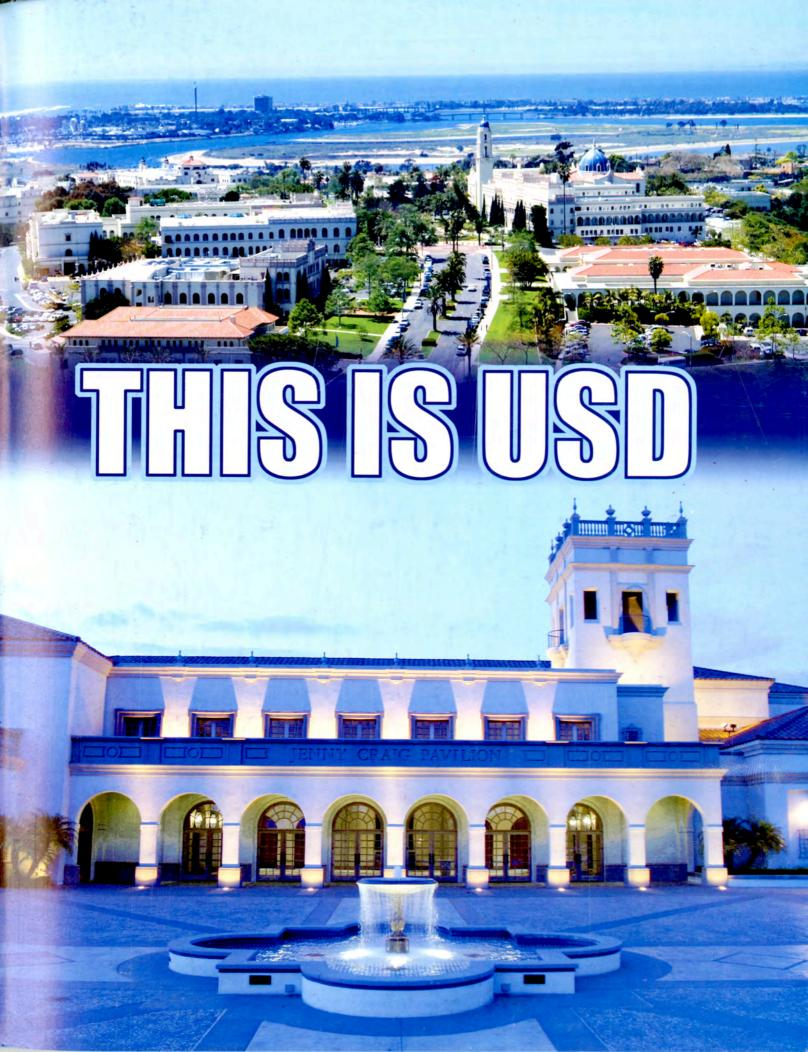
#33 Clinton Houston 6-7 Freshman Forward Dallas, TX



#42 Nathan Lozeau 6-10 Freshman Center Marysville, WA



Bill Grier Head Coach First-Season





# SAN DIEGO BASKETBALL

DAY	DATE	OPPONENT	TIME
Wed.	10-31	POINT LOMA NAZARENE#	7:00 pm
Sun.	11-4	OCCIDENTAL COLLEGE#	2:00 pm
Fri.	11-9	at Hawaii	7:00 pm
Mon.	11-12	CSU-MONTEREY BAY	7:00 pm
Sat.	11-17	UNLV - 4SD	6:00 pm
Mon.	11-19	SAN DIEGO STATE - 4SD	7:00 pm
Th-Sun.	11-22/25	Anaheim Classic	
Thu.	11-22	vs. USC - ESPN2	8:59 pm
Fri.	11-23	TBD - ESPN2 or ESPNU	TBD
Sun.	11-25	TBD - ESPN2 or ESPNU	TBD
Wed.	11-28	at Boise State	7:00 pm
Sun.	12-2	HAWAII	2:00 pm
Wed.	12-5	SAN JOSE STATE	7:00 pm
Sat.	12-8	at New Mexico	12 noon
Wed.	12-12	at Nevada	7:00 pm
Sat.	12-15	STEPHEN F. AUSTIN - 4SD	1:00 pm
Sat.	12-22	TEXAS, SAN ANTONIO	1:00 pm
Sat.	12-29	at Kentucky - ESPN2	2:00 pm
Mon.	12-31	at Marshall	3:00 pm
Wed.	1-8	CAL STATE BAKERSFIELD	7:00 pm

DAY	DATE	OPPONENT	TIME
Sat.	1-12	SAN FRANCISCO* - 4SD	6:00 pm
Sat.	1-19	at Gonzaga* - KHQ/FSN	1:00 pm
Mon.	1-21	at Portland*	7:00 pm
Sat.	1-26	SANTA CLARA* - 4SD	6:00 pm
Mon.	1-28	SAINT MARY'S*	7:00 pm
Sat.	2-2	at Loyola Marymount*	7:00 pm
Mon.	2-4	at Pepperdine* - FSNW	7:00 pm
Mon.	2-11	at San Francisco* - ESPN2 or U	8:00 pm
Sat.	2-16	PORTLAND*-4SD	6:00 pm
Mon.	2-18	GONZAGA* - ESPN2	8:00 pm
Sat.	2-23	at Santa Clara*	7:00 pm
Mon.	2-25	at Saint Mary's*	7:00 pm
Sat.	3-1	PEPPERDINE* - 4SD	6:00 pm
Mon.	3-3	LMU* - ESPNU	7:00 pm
F-M	3-7/10	WCC Championships	
Fri.	3-7	WCC 1st Round +	TBD
Sat.	3-8	WCC Quarterfinals +	TBD
Sun.	3-9	WCC Semifinals + - ESPN2	TBD
Mon.	3-10	WCC Final +-ESPN	6:00 pm

# denotes exhibition... \* denotes WCC contest... + denotes WCC Championships at USD's Jenny Craig Pavilion Home Games in **BOLD CAPS**... All games on XX Sports Radio (1090 AM/105.7 FM)... All times are local site time.







